A Manual For The Allis-Chalmers All-Crop 66 Combine

Allis-Chalmers is a licensed trademark and is used here in a descriptive sense to refer to the products of Allis-Chalmers.

This is a manual produced by KAS LLC without the authorization of Allis-Chalmers. Allis-Chalmers is not responsible for the quality or accuracy of this manual.

No patent liability is assumed with respect to the use of the information contained in this manual. The producer assumes no responsibility for errors or omissions. Neither is any liability assumed for damages resulting from use of the information contained in this manual.

"66" ALL CROP Harvester

("B" SERIES)

NOVEMBER 1960

ALLIS-CHALMERS MFG. CO.
MILWAUKEE, WISCONSIN, U. S. A.

LITHO. IN U.S.A.

FORM D-32

FOREWORD

This catalog contains complete parts information for the "66" ALL-CROP Harvester "B" Series.

The parts listed in this catalog have been divided into groups. Included in each group are closely related parts. For example: The "Lift Lever" group consists of all lift lever parts plus the parts which aid the lift lever in performing its function.

Except for some common hardware all parts are identified with an item number. Common hardware not identified such as bolts, nuts, cotter pins and lubrication fittings, are listed in the text under the part which they attach or fit into. Note particularly that the quantity of hardware listed is always the quantity required for one part.

The extreme right hand column in the parts list entitled "Assembly or Packaged Parts" indicates if an individual part is one of many in a large assembly or one of several kinds in a package. All numbers shown in the right hand column are listed numerically in the second last section of this catalog showing the quantity and description of the various parts that make up the assembly or package.

The last section of this catalog contains a part number index to indicate on which page or pages a part number appears.

All illustrations will be found to precede the text of each group or section of which it is a part.

Any changes or corrections for this catalog will appear on the regular supplement form.

For any additional copies of this catalog there will be a supplementing service charge of one dollar. Refer any requests to your Branch House or Office under which you operate.

All Dealer Repair Parts Catalogs remain the property of Allis-Chalmers Manufacturing Company, Milwaukee, Wisconsin.

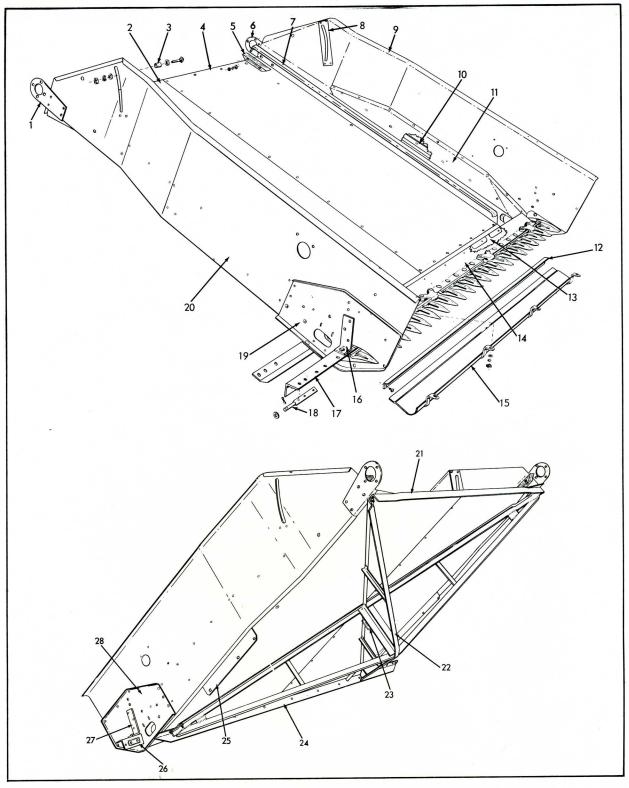
* * *

INDEX

ASSEMBL	IES 8	k P	ACI	KA(GΕ	D :	PA	R	rs											•	•						105
AXLE & V	VHEE	CL.									•				•	•	•	٠	•	•	•		•	•	•	•	99
BAGGING	ATT	AC	HM	ΕN	т.		•	•			•	•	•	٠	•	•			•	•	•	•	6	2,	65,	, 68	3,71
BELTS .							•	•	٠		•	•	•	٠	•	•	•	•	•	•	•	•	•	•	•	•	104
BIN CLUI	CH (COL	NTR	.OI					•			•	•	•	٠	•	•	•	•	٠	•	•	٠	•	•	•	59
BIN CONV	EYO	R .					•	•	•	•	•	•	•	•	٠	•	•	•	٠	٠	•	•	•	•	•	٠	57
BIN CONV	EYO	RI	DL	ΕR					•	•	٠	•	•	•	•	•	•	•	•	٠	•	•	•	•	•	•	103
BIN & GE	ARC	ON	TRO	OI.														•					•	•	•		61
BIN HOPE	FR (COL	VVF	YC	R												•										58
BIN UNLO	ADII	NG	CO	NV	ΕY	OF	₹.																•		•	5	3,55
CONCAVE	. & C	YI	IND	EF	В	OL	JSI	NC	; .																		25
CONVEYO	DR R	EI.	TIL	J.F	R	8-	SH	IE	I.D																		52
CYLINDE	R .					٠.			-																	1	9,22
CYLINDE	R ID	LE.	R .																								100
CYLINDE	R & S	SPE	EED.	AT).TI	IS	ТĒ	R																			21
DIVIDERS											1																6
DRAPERS		•		•	•	•	٠	Ċ	•		Ė																8
FAN																											32
FAN HOU	CINC	•		•		•		•	•	•	•	•	•	•	•	•	•	•	•	•	•		•			Ī	33
FLOATIN	SING		· ·		DI	· ·		0.1	т.	CD	•	•	•	•	•	•	•	•	•	•	•	•	•	•	•	•	14
FRAME.	GFR	(AN	AE 6	ž D	KI	٧£		OI	لبلي	CK	•	•	•	•	•	•	•	•	•	•	•	•	•	•	•	•	
FRAME.		•		•	•	•	•	•	•	•	•	•	•	•	•	•	•	•	•	•	•	•	•	•	•	•	/0
																											92
GEAR BO	х.	•		•	•		•	•	٠	•	•	•	•	•	•	•	•	•	•	•	•	•		Ē.	17		0 50
GRAIN BI	Ν.	•		•			•		•	•	•	•	٠	٠	•	•	•	•	•	٠		•	4	Э,	41	, 4	9, 50 35
GRAIN CO	ONVE	CYC)R	•				•	•	•	•	•	٠	٠	•	•	•	٠	•	•	•	٠	•	•	•	•	30
GRAIN DI	RAG				•				•	•	•	•	•		•	•	٠	•	•	•	٠	•	•	•	•	٠	
GRAIN E	LEVA	ATC	DR						•	•			•	•	•	•	•	•	•	•	•	٠	•	•	•	٠	42
GRAIN &	TAII	LIN	GS (CO	NV	EY	0	R I	OF	US	IN	G	•	•	•	•	•	•	•	•	•	•	•	•	•	•	38

INDEX

HAND HEADER LIFT
HEADER
HEADER IDLER
HEADER BALANCE SPRING & LINKAGE
HITCH BALL & SOCKET
HYDRAULIC HEADER LIFT
LOWER DRAPER DRIVE ROLLER
LOWER DRAPER IDLER ROLLER
LOWER DRAPER SHIELD
MISCELL ANEOLIS DADES
MISCELLANEOUS PARTS
NUMERICAL INDEX
POWER TAKE-OFF SHAFT
POWER TAKE-OFF SHAFT SHIELD
POWER TAKE-OFF SLIP CLUTCH
REEL
REEL DRIVE COUNTERSHAFT 56
REEL SUPPORT POST
SEPARATOR DRIVE
SEPARATOR HOUSING
SEPARATOR IDLER
SHOE, SIEVES & TAIL RAKE
SICKLE & BELLCRANK
SICKLE DRIVE
STRAW HOOD
STRAW RACK
TAILINGS CONVEYOR
TAILINGS ELEVATOR
TONGUE
TRANSFERS
UNLOADING CONVEYOR BELT SHIELD



HEADER
R H Front View & L.H. Rear View

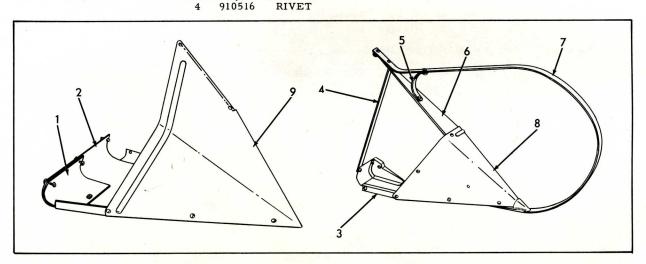
			R.H. Front View & L.H. Rear View	
ITEM	PART NUMBER	OTY.	DESCRIPTION	ASSEMBLY OR PACKAGE NO.
-	520264	1	HEADER ASSY., (Incl. "X" FRAME, BOTTOM, SIDES, GUARDS, IDLER ROLLER, SICKLE & BELLCRANK)	
1	507047	1	BRACKET, pivot, R.H. 2 910288 RIVET 2 910298 RIVET 2 914802 SCREW, machine 2 910515 NUT 2 900816 WASHER 2 910285 LOCKWASHER 2 910924 RIVET Continued 4	

HEADER (Cont'd.) R.H. Front View & L.H. Rear View

			R.H. Front View & L.H. Rear View	
ITEM	PART NUMBER	QTY.	DESCRIPTION	ASSEMBLY OR PACKAGE NO.
2	507045	1	SHEET, bottom, R.H. 6 910282 RIVET 8 913612 RIVET 6 910516 RIVET	
3	535559	2	SPACER, pivot 1 910420 BOLT 1 910888 WASHER 1 901165 WASHER 1 910286 LOCKWASHER	
4	507046	1	SHEET, bottom, L.H. 6 910282 RIVET 8 913612 RIVET 6 910516 RIVET	
5	520058	2	BLOCK, draper guide 2 914802 SCREW	
6	507048	1	BRACKET, pivot, L.H. 2 910288 RIVET 2 910298 RIVET 2 914802 SCREW 2 910515 NUT 2 900816 WASHER 2 910285 LOCKWASHER 2 910924 RIVET	
	519321	1	GUIDE, draper, R.H.	
7	519322	1	GUIDE, draper, L.H.	
			5 913312 BOLT 3 913313 BOLT 8 910285 LOCKWASHER	
8	535494	2	REINFORCEMENT, slot 4 900793 RIVET	
9	520091	1	SIDE ASSY., L.H. (Riveted)	
	513852	1	SUPPORT, side draper shield, L.H.	
10	513851	1	SUPPORT, side draper shield, R.H.	
	L		7 913612 RIVET	
	513850	1	SHIELD, draper, L.H.	
11	513849	1	SHIELD, draper, R.H.	
			8 913612 RIVET 2 910516 RIVET	
12	520057	1	SUPPORT, cross member cover 8 910489 BOLT 8 910285 LOCKWASHER	
13	513831	1	MEMBER, cross, lower 18 910282 RIVET 2 910297 RIVET 2 910303 RIVET	
14	513834	1	GUARD, grain, sickle bar	
15	520054	1	COVER ASSY., cross member (Welded) 4 910447 BOLT	
			4 910447 BOLT 4 900817 WASHER 4 910287 LOCKWASHER	
16	513884	1	CLIP, sickle bar connecting, R.H. 3 910989 RIVET 1 910309 BOLT 1 910287 LOCKWASHER	
17	513832	1	ANGLE, sickle bar	
-,	7 N		12 910282 RIVET 1 910289 BOLT 1 910309 BOLT 2 910287 LOCKWASHER	

HEADER (Cont'd.) R.H. Front View & L.H. Rear View

			Kill. I folk flew & Zill. Roaf flew	
ITEM	PART NUMBER	QTY.	DESCRIPTION	ASSEMBLY OR PACKAGE NO.
18	513833	1	PIN, header lift 2 910443 BOLT 1 910158 BOLT 3 910287 LOCKWASHER 1 900819 WASHER 1 900810 PIN, cotter	
19	513846	1	BRACKET, side, R.H. 4 910516 RIVET	
20	520090	1	SIDE ASSY., R.H. (Riveted)	
21	505178	1	ANGLE, cross, top 5 910516 RIVET 4 910298 RIVET	
22	507033	1	"X" FRAME 2 914805 BOLT 2 910493 BOLT 2 906564 BOLT 4 910285 LOCKWASHER 2 900816 WASHER 2 910286 LOCKWASHER 12 910516 RIVET 2 910323 NUT	
23	513827	1	PIVOT, header lift	
24	513835	1	ANGLE, cross, lower 4 910298 RIVET 8 910282 RIVET 2 910297 RIVET	
	522315	2	PLATE, header side (Used prior to Serial No. 1332)	
25	522638	2	PLATE, header side (Used on Serial No. 1332 & up) 3 913313 BOLT	
			3 910285 LOCKWASHER	
26	520123	1	EXTENSION ASSY., sickle bar angle (Welded) 1 910493 BOLT 1 910285 LOCKWASHER	
27	513885	1	CLIP, sickle bar connecting, L.H. 3 910989 RIVET 1 910289 BOLT 1 910287 LOCKWASHER	
28	513847	1	BRACKET, side, L.H. 4 910516 RIVET	



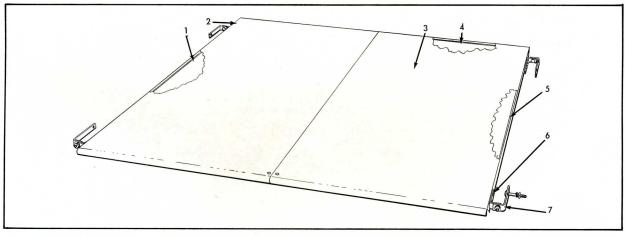
DIVIDERS

ITEM	NUMBER	QTY.	DESCRIPTION
1.	507299	1	REINFORCEMENT, divider base 1 900863 BOLT 1 910285 LOCKWASHER Continued

ASSEMBLY OR PACKAGE NO.

DIVIDERS (Cont'd.)

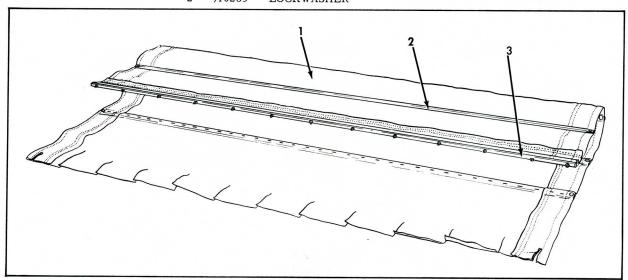
ITEM	PART NUMBER	QTY.	DESCRIPTION	ASSEMBLY OR PACKAGE NO.
2 ,	507298	1	BASE ASSY., divider, R.H. 1 900863 BOLT 4 904478 BOLT 2 910491 BOLT 7 910285 LOCKWASHER	
3	504196	1	BASE ASSY., divider, L.H. 2 910493 BOLT 1 910489 BOLT 3 910285 LOCKWASHER	
4	507098	1	BRACE, header side, L.H. 1 910493 BOLT 1 910285 LOCKWASHER	
5	513883	1	SHIELD, extension, L.H. 2 904478 BOLT 2 910285 LOCKWASHER	
6	513886	1	FILLER, divider, L.H.	
7	513881	1	EXTENSION ASSY., L.H. 2 904478 BOLT 2 910491 BOLT 4 910285 LOCKWASHER 2 900816 WASHER	
8	502670	1	DIVIDER, L.H. 5 900863 BOLT 2 904478 BOLT 1 900816 WASHER 7 910285 LOCKWASHER	
9	502669	1	DIVIDER, R.H. 7 900863 BOLT 7 910285 LOCKWASHER	



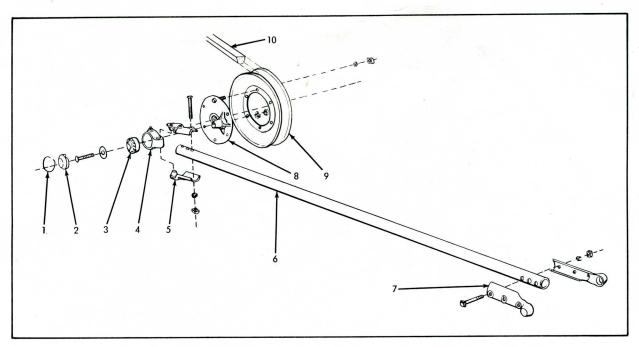
			LOWER DRAPER SHIELD	
ITEM	PART NUMBER	QTY.	DESCRIPTION	ASSEMBLY OR PACKAGE NO.
1	507431	1	ANGLE, side, R.H. 6 910516 RIVET	
2	507434	1	SHIELD, R.H. 10 910525 RIVET 8 910282 RIVET	
3	507435	1	SHIELD, L.H. 10 910525 RIVET 8 910282 RIVET	
4	507429	1	SUPPORT ASSY. (Incl. Items 1 & 5)	
5	507432	1	ANGLE, side, L.H. 6 910516 RIVET	
6	507436	4	BRACKET, inner 2 910892 RIVET	

LOWER DRAPER SHIELD (Cont'd.)

ASSEMBLY OR PACKAGE NO.

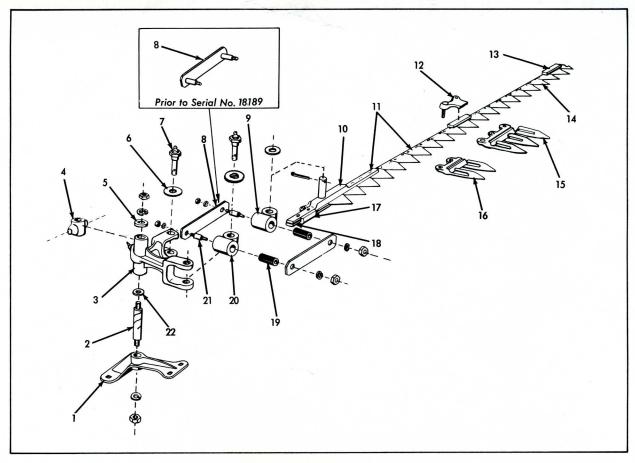


			DRAPERS	
ITEM	PART NUMBER	QTY.	DESCRIPTION	ASSEMBLY OR PACKAGE NO.
1	525868	1	DRAPER ASSY., upper (Rubberized) (Heavy Slats)	
	525867	1	DRAPER ASSY., lower (Rubberized) (Heavy Slats)	
	525872	8	SLAT, lower draper $(3/8" \times 9/16" \times 59-9/16")$	
2	525873	4	SLAT, upper draper (3/8" x 9/16" x 59-3/16")	
2			- 910837 TACK, D.P. 2 913106 RIVET (f/ 3/8" x 3/8" slat) 4 918811 RIVET (f/ 3/8" x 9/16" slat)	
3	501526	4	SLAT, connecting (3/8" x 59-1/4") 13 910539 SCREW 13 910533 LOCKWASHER 13 901408 NUT	



SICKLE DRIVE

ITEM	PART NUMBER	QTY.	DESCRIPTION ASSEMBLY OR PACKAGE NO.
	535548	1	RING, snap (Used prior to Serial No. 33750)
1	524001	1	RING, snap (Used on Serial No. 33750 & up)
2	507079	1	CAP, housing
3	211227	1	BEARING, Pitman 1 910453 BOLT 1 906985 WASHER, plain 1 910287 LOCKWASHER
4	524000	1	HOUSING, bearing, Pitman (Used on Serial No. 33750 & up) (On prior units also order Item 1) 1 914465 FITTING, lubrication
5	506634	2	END, Pitman, upper 2 910177 BOLT 1 910576 BOLT 3 910287 LOCKWASHER 1 910306 NUT
6	<pre>507077 507078</pre>	1	PITMAN ASSY., (Incl. Items 4, 5, 7 and SWIVEL 513516) PITMAN
7	506633	2	END, Pitman, lower 2 910177 BOLT 3 910287 LOCKWASHER 1 910306 NUT 1 913438 BOLT
8	508951	1	HUB, crank (f/1" SHAFT) 1 910124 NUT 1 904209 LOCKWASHER 1 905123 KEY, woodruff
9	517684	1	SHEAVE (10-5/8" diam.) 6 910309 BOLT 6 910287 LOCKWASHER
10	506910	1	BELT, header drive



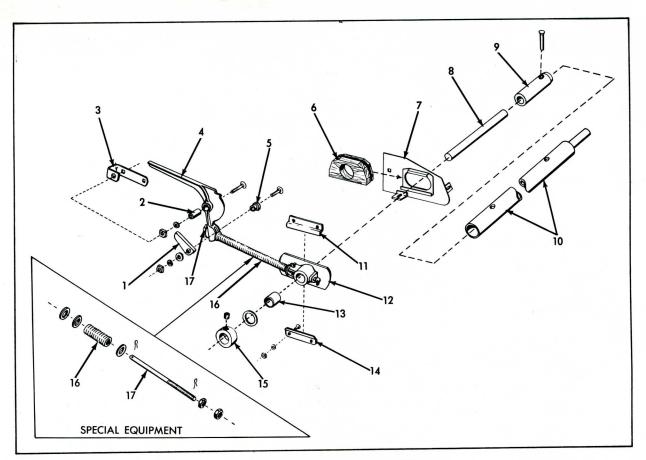
SICKLE & BELLCRANK

ITEM	PART NUMBER	QTY.	DESCRIPTION	ASSEMBLY OR PACKAGE NO.
	512141	1	PIVOT ASSY., bellcrank (Incl. PIVOT & Item 2)	
	502337	1	PIVOT, bellcrank	
1			2 910443 BOLT 2 910309 BOLT 4 910287 LOCKWASHER	
2	512142	1	PIN, pivot (3/4" x 7-3/4") 1 904208 LOCKWASHER 1 904209 LOCKWASHER 1 910308 NUT 1 910325 NUT	
3	522984	1	BELLCRANK 1 915273 FITTING, lubrication	
4	513516	1	SWIVEL	
5	501258	1	CAP, dust	
6	911187	2	WASHER, bellcrank pin lock	
7	513485	2	PIN, bellcrank 1 914465 FITTING, lubrication	
	513838	1	LINK, sickle pitman, rear (Used prior to Serial No. B-18189)	
8	513840	1	LINK, sickle pitman (1 used prior to Serial No. B-18189; 2 used on Serial No. B-18189 & up)	
			2 912201 NUT 2 904207 LOCKWASHER	
9	512282	1	LINK, connecting, sickle end 1 900810 PIN, cotter 1 910819 WASHER	,
10	535496	1	HEAD, sickle 6 910931 RIVET 4 915701 RIVET Continued	

SICKLE & BELLCRANK (Cont'd.)

ASSEMBLY OR PACKAGE NO.

			BIORDE & BEEEGMANN (Com al)
ITEM	PART NUMBER	QTY.	DESCRIPTION
11	513836	1	SICKLE ASSY. (Incl. Items 10, 13, 14 & 18)
12	535564	4	CLIP, sickle 1 910446 BOLT 1 910447 BOLT 2 910287 LOCKWASHER
13	535537	3	REINFORCEMENT, sickle 4 910931 RIVET
14	500760	24	SECTION, sickle - 910930 RIVET - 910931 RIVET - 915701 RIVET - 915702 RIVET
15	515217	7	GUARD, sickle, three prong 2 910442 BOLT 2 910287 LOCKWASHER - 910446 BOLT f/clip - 910447 BOLT f/cover
16	515458	1	GUARD, sickle, two prong 1 910442 BOLT 1 910446 BOLT 2 910287 LOCKWASHER
17	502390	1	GUIDE, sickle 2 903629 CAPSCREW 2 910287 LOCKWASHER
18	503354	1	FILLER, sickle head
19	511238	2	BUSHING, connecting link (Rubber)
20	522985	1	END, connecting, bellcrank
21	522986	2	PIN, sickle pitman link (Used on Serial No. B-18189 & up) 2 912201 NUT 2 904207 LOCKWASHER
22	512140	1	WASHER, bellcrank, lower

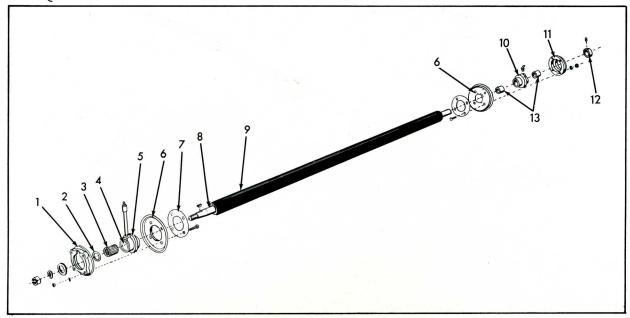


LOWER DRAPER II	LER ROLLER
-----------------	------------

			LOWER DRAPER IDLER ROLLER	
ITEM	PART NUMBER	QTY.	DESCRIPTION	ASSEMBLY OR PACKAGE NO.
1	503938	2	PAWL, spring lever	
2	503937	2	BUSHING, lever $(1/4" \times 1-3/16")$	
3	503935	2	BRACKET, lever 1 910423 BOLT 1 910426 BOLT 2 910286 LOCKWASHER 2 901165 WASHER, plain	
4	512239	2	LEVER, idler spring	
5	503939	2	PIVOT, lever pawl	
6	513858	2	SHIELD (Wood)	
	513853	1	FILLER ASSY., R.H. (Welded)	
	513854	1	FILLER ASSY., L.H. (Welded)	
7			1 900865 BOLT 1 910285 LOCKWASHER 1 900816 WASHER	
8	535518	2	SHAFT, stub (7/8" x 7-3/8") 1 910527 RIVET	
9	535519	2	BUSHING, roller (Wood) (1-1/2" x 3-7/8")	
10	513877	1	ROLLER ASSY., (Incl. Items 8 & 9)	
11	513848	2	SLIDE, bearing, upper 2 913809 BOLT 2 910286 LOCKWASHER	
12	507060	2	BEARING ASSY., (Incl. Item 13) 1 915276 FITTING, lubrication 1 910817 WASHER	
13	506968	2	BUSHING	

LOWER DRAPER IDLER ROLLER (Cont'd.)

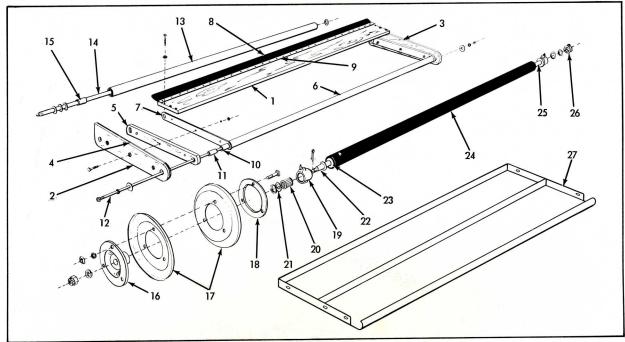
ITEM	PART NUMBER	QTY.	DESCRIPTION	ASSEMBLY OR PACKAGE NO.
14	511870	2	SLIDE, bearing, lower 2 913809 BOLT 2 910286 LOCKWASHER	
15	516090	2	COLLAR, 7/8" (Incl. SETSCREW) 1 902872 SETSCREW	
.,	507273	2	SPRING, standard	
16	$ \begin{cases} 507273 \\ 513713 \end{cases} $	2	SPRING, special (Short)	
	503167	2	SHAFT, spring, standard 2 900938 PIN, cotter 1 900817 WASHER, plain	
17	524038	2	SHAFT, spring, special (f/513713 Spring) 3 900817 WASHER, plain 2 910324 NUT 2 900810 PIN, cotter	
	524037	1	PACKAGE, lower draper adjustable tension rods (Incl. two 513713 SPRING, two 524038 SHAFT & HARDWARE)	



			LOWER DRAPER DRIVE ROLLER	
ITEM	PART NUMBER	QTY.		SEMBLY OR CKAGE NO.
1	512150	1	RING, bearing clamp, R.H. 4 911698 BOLT 4 910286 LOCKWASHER	
2.	512149	1	CAP, bearing	
3	512164	1	BEARING, roller	
4	042829	1	RACE, bearing, outer	
5	512148	1	BEARING ASSY., R.H. (Incl. HOUSING & Items 2, 3 & 4) 4 911698 BOLT 4 910286 LOCKWASHER 1 914465 FITTING, lubrication 1 901473 NIPPLE, pipe 1 901763 COUPLING, pipe	
6	512151	2	PLATE, clamp	
7	507088	2	SPACER, bearing	
8	512147	1	SHAFT, drive roller (1" x 67-15/16") 1 912362 RIVET 1 910124 NUT 1 904209 LOCKWASHER Continued	

LOWER DRAPER DRIVE ROLLER (Cont'd.)

			LOWER DRAFER DRIVE ROLLER (Cont a.)	
ITE	PART M NUMBER	QTY.	DESCRIPTION	ASSEMBLY OR PACKAGE NO.
•	512146	1	ROLLER ASSY. (Incl. Item 8)	
9	509011	1	ROLLER (2" x 59-3/4" 1" bore) (Incl. WOOD BUSHINGS)	
10	519833	1	BEARING ASSY., drive roller, L.H. (Incl. Item 13) 1 914465 FITTING, lubrication	
11	508935	1	RING, bearing clamp, L.H. 4 911698 BOLT 4 910286 LOCKWASHER	
12	517136	1	COLLAR (Incl. SETSCREW) 1 902872 SETSCREW	
13	519835	2	BUSHING	



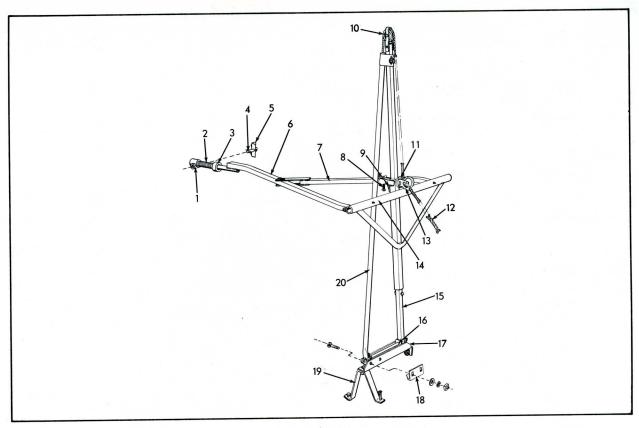
FLOATING FRAME & DRIVE ROLLER

			I Bolling Training	
ITEM	PART NUMBER	QTY.		SSEMBLY OR ACKAGE NO.
-	529226	1	FRAME ASSY., draper (Incl. Items 1 thru 9, 13 & 14 and Draper Shield)	
1	516556	1	BOARD ASSY. (Incl. Items 8 & 9) 6 910509 SCREW 6 910531 WASHER, riveting	
	535510	1	BOARD, cross 6 910509 SCREW	
2	501186	1	FRAME ASSY., R.H. (Incl. Items 4 & 5) 3 910393 BOLT 3 910285 LOCKWASHER	
			3 910509 SCREW 3 910531 WASHER	
3	501187	1	FRAME ASSY., L.H. (Incl. Items 4 & 5) 3 910303 BOLT 3 910285 LOCKWASHER 3 910509 SCREW 3 910531 WASHER	
4	501188	2	PLATE, rub	
5		2	RUNNER (Order Item 2 or 3) 2 910832 NAIL	
6	535505	1	STIFFENER ASSY. (Incl. Item 7) 6 910393 BOLT 6 910285 LOCKWASHER Continued	

FLOATING FRAME & DRIVE ROLLER (Cont'd.)

ASSEMBLY OR PACKAGE NO.

	2422		FLOATING FRAME & DRIVE ROLLER (Cont'd.)
ITEM	PART NUMBER	QTY.	DESCRIPTION
7	535506	2	PLATE, stiffener
8	510546	1	STRIP, closure 27 910833 NAIL
9	500090	1	RETAINER, closure strip 27 910833 NAIL
10	507336	1	SPACER ASSY., cylinder side (Incl. Item 11)
	523107	1	SPACER, spreader rod (7/8" x 61-1/8")
11		2	BUSHING, spacer, cylinder side (Order Item 10)
12	535538	1	ROD, spreader (3/8" x 62-1/2") 2 910513 NUT 2 910818 WASHER 2 910287 LOCKWASHER
13	518578	1	ROLLER ASSY., draper idler (Incl. Item 15) 2 910999 WASHER, plain
14	517695	1	SHAFT, idler roller (3/4" x 59-1/8") 2 914465 FITTING, lubrication
15	517589	2	BUSHING
16	517076	1	HUB, sheave 1 910124 NUT 1 904209 LOCKWASHER
17	517691	2	SHEAVE (8" diam.) 3 910289 BOLT 3 910287 LOCKWASHER
18	514634	1	REINFORCEMENT, sheave
19	535484	2	BEARING ASSY. (Incl. HOUSING & Items 20 & 21) 2 910817 WASHER 1 914465 FITTING, lubrication or
			1 915275 FITTING, lubrication
20	507226	2	BEARING, roller
21	535475	2	CAP, bearing
22	517689	1	SHAFT, stub, R.H. (7/8" x 6-15/16") 1 912362 RIVET
23	503155	2	BUSHING (Wood) (7/8" I.D. x 1-41/64" x 3") 1 912370 WASHER
24	517688	1	ROLLER ASSY. (Incl. Items 22, 23 & 25) 2 910817 WASHER, plain
25	507318	1	SHAFT, stub, L.H. (7/8" x 7-1/8") 1 912362 RIVET 2 910817 WASHER
26	516090	1	COLLAR (7/8") (Incl. SETSCREW) 1 902872 SETSCREW
27	503899	1	SHIELD, draper 2 910397 BOLT 2 910285 LOCKWASHER 2 910880 NUT

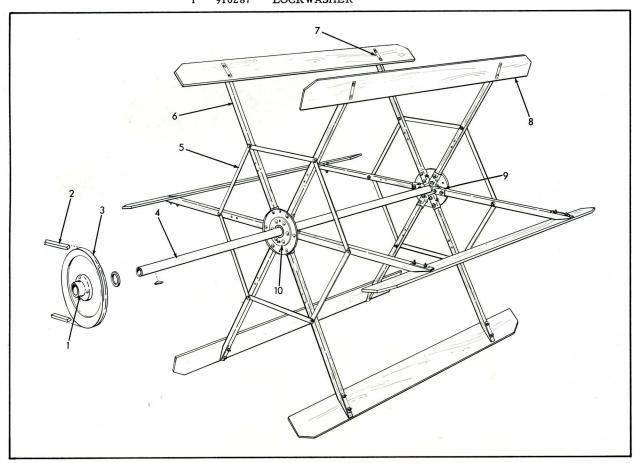


REEL SUPPORT POST

ITEM	PART NUMBER	QTY.	DESCRIPTION	ASSEMBLY OR PACKAGE NO.
1	507099	1	PIVOT, reel adjusting arm	
2	503960	1	SPRING	
3	516090	1	COLLAR (7/8") (Incl. SETSCREW) 1 902872 SETSCREW	
4	507197	1	PIN, pivot 1 910295 NUT 1 904208 LOCKWASHER 1 900938 PIN, cotter	
5	507198	1	BRACKET, pivot 2 910303 BOLT 2 910286 LOCKWASHER	
6	520116	1	ARM, reel adjusting 1 914682 BOLT 1 900811 PIN, cotter 1 912370 WASHER, plain	
7	520119	1	BRACE, adjusting arm 2 914682 BOLT 2 900817 WASHER, plain 2 910287 LOCKWASHER 1 910555 BOLT 1 910292 NUT	
8	504172	1	SPRING, latch	
9	503786	1	LATCH, reel 1 912621 BOLT 1 915015 NUT, wing	
	503952	1	PULLEY ASSY., reel swivel (Incl. upper pulley BRACKET)	
10	535582	2	PULLEY 1 911084 RIVET	
11	503953	2	PIVOT, pulley & latch 1 900801 PIN, cotter	
12	503962	1	CORD, operating	
13	503791	1	HOUSING, pulley Continued	

REEL SUPPORT POST (Cont'd.)

ITEM	PART NUMBER	QTY.	DESCRIPTION	ASSEMBLY OR PACKAGE NO.
14	513894	1	BEARING ASSY., reel (Welded)	
15	519971	1	POST ASSY., reel (Incl. upper PULLEY) 1 910158 BOLT 1 910287 LOCKWASHER	
16	513903	1	ROD, reel pivot 2 910295 NUT 2 904208 LOCKWASHER	
17	513879	1	BRACKET ASSY., reel pivot 1 910309 BOLT, mach. 1 900817 WASHER, plain 1 910287 LOCKWASHER 1 910606 BOLT 1 904207 LOCKWASHER	
18	513837	1	BRACKET, adjusting, bellcrank 2 910441 BOLT 2 900817 WASHER, plain 2 910287 LOCKWASHER	
19	522332	1	BRACE, pivot bracket (Supersedes 507262) 2 910309 BOLT 2 910287 LOCKWASHER	
20	519973	1	BRACE ASSY., reel post 1 914682 BOLT 1 900817 WASHER, plain 1 910287 LOCKWASHER	

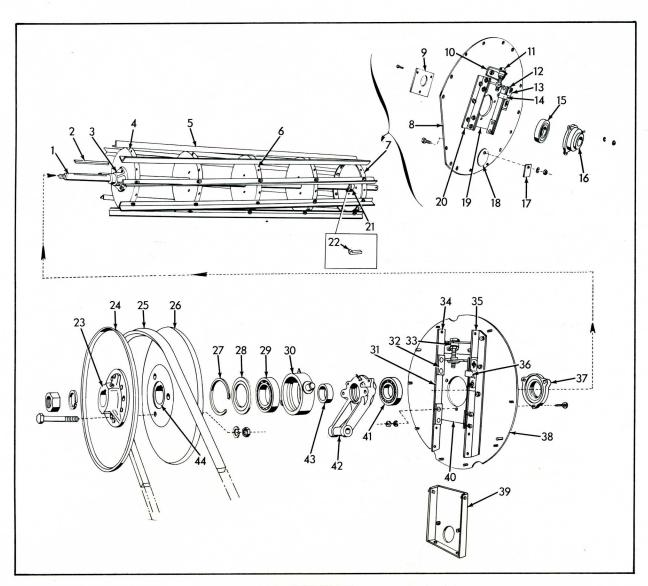


REEL

ITEM	PART NUMBER	QTY.	DESCRIPTION	ASSEMBLY OR PACKAGE NO.
1	517961	1	HUB, sheave w/setscrew 1 902872 SETSCREW 1 910545 KEY, hi-pro	
2	502436	1	BELT, reel drive Continued	

REEL (Cont'd.)

			REEL (Cont a.)	
ITEM	PART NUMBER	QTY.	DESCRIPTION	ASSEMBLY OR PACKAGE NO.
3	535503	1	SHEAVE (11" Diam.) 6 900851 BOLT 6 910284 LOCKWASHER	
4	519966	1	SHAFT ASSY. (Welded) 2 914873 WASHER	
5	519981	12	BRACE, arm 1 910495 BOLT 1 900816 WASHER 1 910285 LOCKWASHER	
6	519979	12	ARM, reel 2 910423 BOLT 2 910286 LOCKWASHER 1 913331 BOLT	
7	517748	24	PLATE, bolt	
8	513907	6	BAT 4 910398 BOLT 4 910393 BOLT 4 910285 LOCKWASHER	
9	519980	12	CLAMP, arm 1 910393 BOLT 1 910285 LOCKWASHER	
10	527478	1	REINFORCEMENT, reel hub (Used on Serial No. 63101 & up)	



CYLINDER Used on Serial No. 69101 & up

ITEM	PART NUMBER	QTY.	DESCRIPTION	ASSEMBLY OR PACKAGE NO.
-	528804	1	CYLINDER ASSY., complete (Incl. BARS, SHAFT, BEARINGS, END PLATES & SHEAVE)	
-	510303	1	CYLINDER ASSY. (Incl. BARS, HEADS & SHAFT)	
1	528551	1	SHAFT, cylinder	
2	507272	1	KEY, square	
3	532354	1	HUB, R.H. 6 910523 RIVETS	
4	510305	1	HEAD ASSY., outer, R.H.	
	505441	1	BAR SET, cylinder (Incl. Eight 503328 BARS)	
	503328	8	BAR, standard	
_	505120	1	BAR SET, cylinder (Incl. Eight 504721 BARS)	
5	504721	8	BARS, cylinder, special heavy rubber	
			5 916381 CAPSCREW 5 910287 LOCKWASHER 5 910123 NUT	
6	510307	3	HEAD, intermediate	
7	510306	1	HEAD ASSY., outer, L.H.	

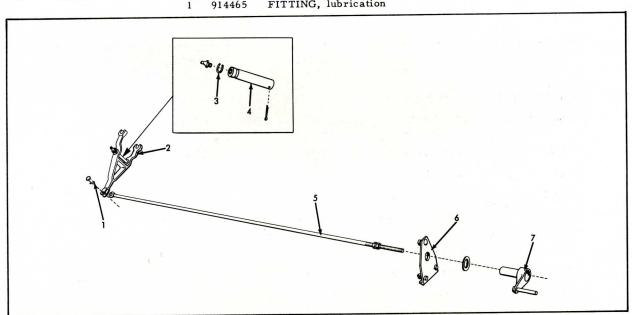
CYLINDER (Cont'd.) Used on Serial No. 69101 & up

			Used on Serial No. 69101 & up	
ITEM	PART NUMBER	QTY.	DESCRIPTION	ASSEMBLY OR PACKAGE NO.
8	528805	1	PLATE, cylinder cap, L.H. 5 910286 LOCKWASHER 5 910323 NUT	
9	528814	1	WASHER, bearing retainer, L.H.	
10	528806	2	CLIP, bearing slide 2 913325 BOLT 2 910286 LOCKWASHER	
11	919260	2	CAPSCREW, adjusting 1 918748 WASHER 1 917700 NUT	
12	528817	2	SUPPORT, cylinder position indicator	
13	524245	2	SCALE, cylinder position indicator 2 916081 SCREW, machine 2 916955 WASHER 2 916964 LOCKWASHER 2 916622 NUT	
14	528824	1	INDICATOR, cylinder position, L.H. 2 906692 CAPSCREW 2 910285 LOCKWASHER	
15	528518	1	BEARING, ball, L.H.	
16	528811	1	HOUSING, bearing, L.H. 3 903631 CAPSCREW 3 910287 LOCKWASHER 3 910324 NUT 1 914465 FITTING, lubrication	
17	528192	1	CLIP, inspection hole cover 1 913312 BOLT 1 910285 LOCKWASHER	
18	517661	1	COVER, inspection hole	
19	528808	1	PLATE ASSY., bearing slide, L.H.	
20	528815	2	SUPPORT, side, L.H. 3 918201 BOLT 3 910286 LOCKWASHER	
21	532343	1	HUB, L.H. 6 910523 RIVET	
22	501146	2	KEY	
23	517948	1	HUB ASSY., sheave, outer (Incl. SETSCREW) 1 902872 SETSCREW	
24	524140	1	SHEAVE ASSY., outer (Incl. HUB) 1 910916 LOCKWASHER 1 910174 NUT	
	524142	1	SHEAVE 6 913613 RIVET	
25	508971	1	BELT, cylinder drive	
26	524141	1	SHEAVE ASSY., inner (Incl. HUB) 3 904283 CAPSCREW 3 904208 LOCKWASHER 3 910325 NUT	
	524142	1	SHEAVE 6 913613 RIVET	
27	507116	1	RING, snap	
28	510314	1	SEAL, bearing	
29	510313	1	BEARING, ball	
30	510239	1	HOUSING, bearing 1 915273 FITTING, lubrication	
31	528816	4	SHIM, bearing slide plate Continued 20	

CYLINDER (Cont'd.) Used on Serial No. 69101 & up

ASSEMBLY OR PACKAGE NO.

			Used on Serial No. 07101 & up
ITEM	PART NUMBER	QTY.	DESCRIPTION
32	528825	8	RETAINER, bearing slide plate 2 910421 BOLT 2 910286 LOCKWASHER
33	528807	2	SPACER, bearing slide
34	528820	1	SUPPORT, side, R.H. rear 3 918201 BOLT 3 910286 LOCKWASHER
35	528821	1	SUPPORT, cylinder side R.H. front 3 918201 BOLT 3 910286 LOCKWASHER
36	528823	1	INDICATOR, cylinder position, R.H. 2 906692 CAPSCREW 2 910285 LOCKWASHER
37	510236	1.	CAP, bearing housing, R.H.
38	528818	1	PLATE ASSY., cap, R.H. 6 910286 LOCKWASHER 6 910323 NUT
39	510317	1	PLATE, cylinder side brace 2 912371 BOLT 2 914168 BOLT 2 910286 LOCKWASHER 2 910287 LOCKWASHER
40	528812	1	PLATE ASSY., bearing slide, R.H.
41	528519	1	BEARING, ball, R.H.
42	528822	1	HOUSING, bearing, R.H. 3 913345 BOLT 3 910287 LOCKWASHER
43	510310	1	COLLAR, outer, R.H.
44	510237	1	HUB, inner l 914465 FITTING, lubrication

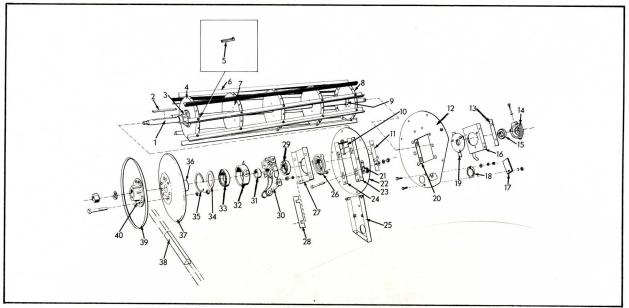


CYLINDER SPEED ADJUSTER

ITEM	PART NUMBER	QTY.	DESCRIPTION	ASSEMBLY OR PACKAGE NO.
1	917648	1	PIN, yoke 1 900806 PIN, cotter	
2	507029	1	YOKE, adjusting	
3	523809	1	RING, snap Continued 21	

CYLINDER SPEED ADJUSTER (Cont'd.)

ITEM	PART NUMBER	QTY.	DESCRIPTION	ASSEMBLY OR PACKAGE NO.
	507119	1	PIN, yoke (5/8" x 4-3/4") (Used prior to Serial No. B-69101) 2 900938 PIN, cotter	
4	523810	1	PIN, adjusting yoke (Used on Serial No. B-69101 & up) 1 900938 PIN, cotter 1 912808 FITTING, lubrication	
5	507120	1	ROD, adjusting 2 910325 NUT 1 904208 LOCKWASHER	
6	509003	1	BRACKET, adjusting rod 2 903630 CAPSCREW 2 910287 LOCKWASHER 2 910324 NUT	
7	507122	1	CRANK, speed adjusting 1 911391 WASHER	



CYLINDER .
(Used Prior to Serial No. B-69101)

ITEM	PART NUMBER	QTY.	DESCRIPTION	ASSEMBLY OR PACKAGE NO.
- (52 50 56	1	CYLINDER ASSY., complete (Incl. SHEAVE, BEARINGS AND PLATES) (Supersedes 517658)	
-	510303	1	CYLINDER ASSY. (Incl. SHAFT, HEADS & STANDARD BARS)	
1	528551	1	SHAFT, cylinder (1-5/8" x 75-1/2") (Supersedes 510304)	
2	507272	1	KEY, special (5/16" x 5/16" x 5-7/8")	
3	510233	1	HUB, outer head, R.H. (1-5/8" bore) 6 910523 RIVET	
4	510305	1	HEAD ASSY., R.H. (Incl. HUB)	
5	501146	2	KEY, special (3/8" x 5/16" x 2-5/16")	
	505441	1	BAR SET, standard (Incl. eight standard bars)	
	503328	8	BAR, standard	
,	505120	1	BAR SET, special heavy rubber (Incl. eight special bars)	
6	504721	8	BAR, special heavy rubber	
	9		5 916381 CAPSCREW 5 910287 LOCKWASHER 5 910123 NUT	
7	510307	3	HEAD, intermediate (f/ 1-5/8" shaft)	

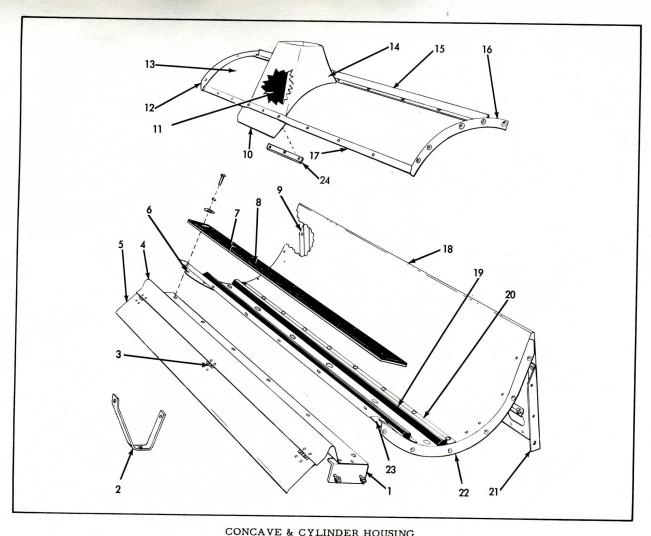
CYLINDER (Cont'd.) (Used Prior to Serial No. B-69101)

	2122		(Used Prior to Serial No. B-69101)	ASSEMBLY OR
ITEM	PART NUMBER	QTY.	DESCRIPTION	PACKAGE NO.
8	510306	1	HEAD ASSY., L.H. (Incl. HUB)	
9	510234	1	HUB, outer head, L.H. (1-5/8" bore) 6 910523 RIVET	
10	501901	2	CLIP, bearing slide 2 910297 RIVET	
11	525049	1	INDICATOR ASSY., cylinder position (Used on Serial No. B-52	083 & up)
	517659	1	PLATE ASSY., L.H. (Riveted) (Incl. CLIP & ANGLES) (Used Prior to Serial No. B-52083)	
12	525054	1	PLATE ASSY., L.H. (Riveted) (Incl. CLIP & ANGLES) (Used on Serial No. B-52083 thru 69100)	
			6 905661 CAPSCREW 2 903626 CAPSCREW 8 910286 LOCKWASHER 8 910323 NUT	
13	501903	2	SHIM, bearing bracket, L.H.	
14	507103	1	HOUSING, bearing, L.H. 3 903631 CAPSCREW 3 910287 LOCKWASHER 3 910324 NUT 1 914465 FITTING, lubrication	
	507223	1	BEARING, ball, L.H. (Used prior to Serial No. 66401)	
15	528518	1	BEARING, ball, L.H. (Used on Serial No. 66401 & up)	
	507105	1	BRACKET, bearing slide, L.H. (Used prior to Serial No. B-52	2083)
16	525047	1	BRACKET ASSY., bearing slide L.H. (Incl. POINTER) (Used on Serial No. B-52083 & up)	
			4 916062 BOLT 4 900817 WASHER 4 910287 LOCKWASHER	
17	528192	1	CLIP 1 910387 BOLT 1 910285 LOCKWASHER 1 910880 NUT	
18	517661	1	COVER, inspection hole 1 916043 BOLT 1 900816 WASHER 1 910285 LOCKWASHER 1 910880 NUT	
19	510308	1	WASHER, housing, retainer, L.H.	
20	501900	2	ANGLE, support, cylinder slide 3 910925 RIVET	
21	524245	2	SCALE, position indicator (Used on Serial No. B-52083 & up) 2 916081 SCREW, mach. 2 916955 WASHER 2 916964 WASHER	
22	525052	1	PLATE ASSY., R.H. (Riveted) (Incl. CLIP & ANGLES) (Supers 5 919413 BOLT 1 916051 BOLT 6 910286 LOCKWASHER 6 910323 NUT	sedes 507106)
23	525045	1	ANGLE, support, R.H. front (Supersedes 507108) 3 910925 RIVET	
	507109	1	ANGLE, support, R.H. rear (Used prior to Serial No. B-5208	3)
24	525045	1	ANGLE, support, R.H. rear (Used on Serial No. B-52083 thru	B-69100)
			3 910925 RIVET	

Continued

CYLINDER (Cont'd.) (Used Prior to Serial No. B-69101)

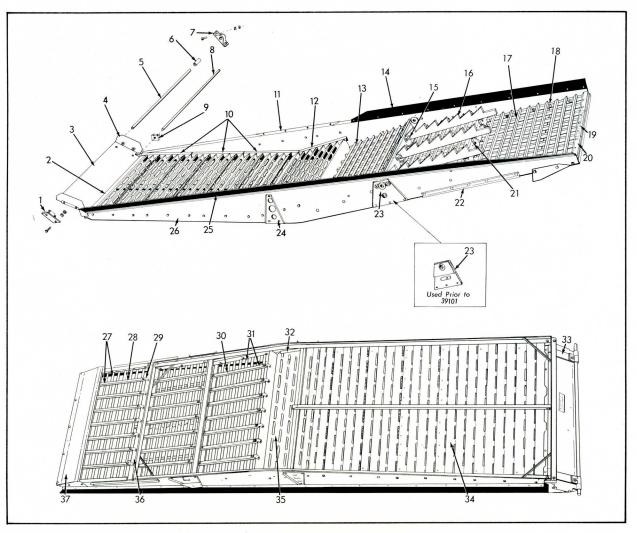
			(Osed File to Serial No. B-07101)
ITEM	PART NUMBER	QTY.	DESCRIPTION ASSEMBLY OR PACKAGE NO.
25	510317	1	PLATE, side brace, R.H. 2 903629 CAPSCREW 1 916051 BOLT 2 905661 CAPSCREW 3 910285 LOCKWASHER 2 910287 LOCKWASHER 3 910323 NUT 2 910324 NUT
26	510236	1	CAP, housing, R.H. 3 919416 BOLT 3 910287 LOCKWASHER 3 910324 NUT
27	507104	1	BRACKET, bearing slide, R.H.
28	507110	2	SHIM, bearing bracket, R.H.
29	528519	1	BEARING, ball, R.H. (Supersedes 510309) (On Serial No. B-66401 thru B-69100)
30	510235	1	HOUSING, bearing, R.H. 2 916039 BOLT 2 904207 LOCKWASHER 2 912201 NUT 1 916143 BOLT 2 910324 NUT 2 906985 WASHER 1 900817 WASHER 1 915273 FITTING, lubrication
31	510310	1	COLLAR, shaft, outer (1-1/2" bore)
32	510239	1	HOUSING, bearing, cylinder sheave 1 915273 FITTING, lubrication
33	510313	1	BEARING, ball, cylinder sheave
34	510314	1	SEAL, sheave bearing
35	507116	1	RING, snap
36	510237	1	HUB, inner (1-1/2" bore)
37	524141	1	SHEAVE ASSY., inner (Incl. SHEAVE & HUB) (Supersedes 510315) 1 916492 BOLT 3 904208 LOCKWASHER 3 910325 NUT 1 914465 FITTING, lubrication
38	508971	1	BELT, (Standard length)
36	531095	1	BELT, (Special length) (For edible beans - cylinder speeds of 480 to 860 R.P.M.)
39	524140	1	SHEAVE ASSY., outer (Supersedes 510316) (Incl. SHEAVE & HUB) 2 902872 SETSCREW 1 910174 NUT 1 910916 LOCKWASHER
	524142	2	SHEAVE (Supersedes 506932) 3 913613 RIVET
40	517948	1	HUB, sheave, outer (Incl. SETSCREW) 1 902872 SETSCREW 1 910174 NUT 1 910916 LOCKWASHER



			CONCAVE & CYLINDER HOUSING	
ITEM	PART NUMBER	QTY.	DESCRIPTION	ASSEMBLY OR PACKAGE NO.
1	501767	1	ANGLE, support, ledger plate	
			4 910553 BOLT	
			4 910286 LOCKWASHER	
			2 910282 RIVET	
			A TOUR MANAGEMENT OF THE PROPERTY OF THE PROPE	
2	517112	1	BRACE, concave support	
			2 910309 BOLT	
			2 910441 BOLT	
			1 900817 WASHER, plain	
			3 910287 LOCKWASHER	
3	535584	3	LUNCE	
	333301	3	HINGE, apron 4 910280 RIVET	
			4 910280 RIVET	
4	501779	1	EXTENSION, concave apron	
			6 910280 RIVET	
			2 910282 RIVET	
	501815	1	A DROW LOAD IN	
	301813	1	APRON ASSY. (Incl. Items 1, 3 & 4)	
5			4 910553 BOLT	
			4 910286 LOCKWASHER	
	501778	1	APRON, concave	
	Ĺ		6 910280 RIVET	
			710100 111111	
6	510321	1	SUPPORT, concave, R.H.	
			5 910516 RIVET	
			5 910282 RIVET	
			1 910296 RIVET	
7	501904	1	DIATE ACCY 1 1 4 4 5 5 5	
	301/01	•	PLATE ASSY., ledger (Incl. Item 8)	
			//or Olli BOICE!!	
			, state with plant	
			6 910286 LOCKWASHER	
8		1	LAGGING, ledger plate	507/30
			29 910541 RIVET	. 507628
			Continued	
			25	

CONCAVE & CYLINDER HOUSING (Cont'd.)

	DADE		CONCAVE & CILINDER HOUSING (Cont. d.)	ASSEMBLY OR
ITEM	PART NUMBER	QTY.	DESCRIPTION	PACKAGE NO.
9	501764	1	SUPPORT, concave, rear, R.H. 6 910516 RIVET	
10	526381	1	DEFLECTOR (Supersedes 501748) 3 910989 RIVET	
11	502370	1	CUSHION (Rubber) 4 911008 RIVET 3 910989 RIVET	
12	501752	1	ANGLE, housing, R.H. 3 910516 RIVET 2 910296 RIVET	
13	526382	1	HOUSING ASSY., cylinder (Incl. HOUSING, ANGLES & BOOT (Supersedes 501749) 6 900767 RIVET 13 910516 RIVET 4 910296 RIVET 3 910989 RIVET	ASSY.
14	526383	1	BOOT ASSY. (Incl. Item 11) (Supersedes 501746) 3 910989 RIVET 2 910516 RIVET	
15	501750	1	ANGLE, reinforcing (Used prior to Serial No. B-60101) 7 910516 RIVET 2 910296 RIVET	
16	501753	1	ANGLE, L.H. 3 910516 RIVET 2 910296 RIVET	
	501751	1	STRIP, reinforcing (Used prior to Serial No. B-60101)	
17	533224	1	REINFORCEMENT, (Used on Serial No. B-60101 & up)	
1,			5 910516 RIVET 2 910296 RIVET 3 910989 RIVET	
18	514687	1	CONCAVE ASSY. (Incl. Items 6, 9 & 19 thru 23) 2 910925 RIVET 6 900767 RIVET 4 910282 RIVET 1 910296 RIVET 6 910516 RIVET 3 910989 RIVET	
	517610	1	CONCAVE 14 910516 RIVET 2 910925 RIVET	
	527623	1	REINFORCEMENT, concave sheet (Used with Corn Head)	
19	535533	2	RUBBER, concave	
20	513658	2	BAR, concave 7 910418 BOLT 7 910286 LOCKWASHER	
21	501763	1	SUPPORT, concave, rear, L.H. 6 910516 RIVET	
22	501769	1	SUPPORT, concave, L.H. 5 910516 RIVET 6 900767 RIVET	
23	501766	1	ANGLE, transverse, concave support 4 910925 RIVET	
24	528485	1	REINFORCEMENT, boot cushion	

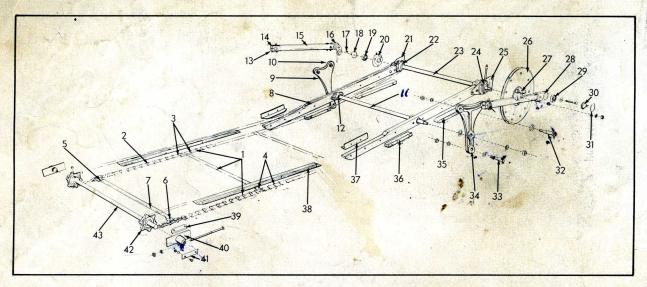


STRAW RACK

ITEM	PART NUMBER	QTY.	DESCRIPTION	ASSEMBLY OR PACKAGE NO.
	519948	1	STRAW RACK ASSY. (Prior to Serial No. 39101)	
-	524544	1	STRAW RACK ASSY. (Used on Serial No. 39101 & up)	
1	535565	1	BEARING, hanger shaft, rear 1 914465 FITTING, lubrication 2 910553 BOLT 2 910286 LOCKWASHER	
2	519989	1	SHIELD, hanger plate 7 910542 RIVET	
3	519987	1	PLATE ASSY. (Incl. SHIELD) 4 901353 BOLT 4 910286 LOCKWASHER	
4	501631	2	LAGGING, hanger, end 2 900863 BOLT 2 910285 LOCKWASHER 2 900816 WASHER	
5	501629	1	SHAFT, hanger, upper (5/8" x 31-9/16")	
6	520148	2	SPACER, hanger, upper shaft	
7	535566	1	BEARING, hanger shaft, front 1 915276 FITTING, lubrication 2 906564 BOLT 2 910286 LOCKWASHER	
8	519990	1	SHAFT, hanger, lower (5/8" x 29-1/2")	
9	501623	2	BLOCK, bearing 2 913317 BOLT 2 910285 LOCKWASHER Continued	

ITEM	PART NUMBER	QTY.	DESCRIPTION
	C 520028	3	CLIP, hold down, straight section, front
	520029	3	CLIP, hold down, straight section, rear
10			3 916002 SCREW 3 915999 NUT, speed
11	520036	1	GUARD 5 910933 BOLT 5 915938 NUT 4 910160 SCREW
	520027	1	CLIP, hold down, step section, front
12	520030	1	CLIP, hold down, step section, rear
			3 916002 SCREW 3 915999 NUT, speed
13	520022	4	RAIL, side 4 910391 BOLT 4 910285 LOCKWASHER 3 900816 WASHER
14	520005	1	SHIELD, rack side, front (Lagging) 10 910542 RIVET
15	521465	3	CLIP, fishback, attaching 1 910489 BOLT 1 910285 LOCKWASHER 1 900816 WASHER
16	520033	3	FISHBACK 1 910293 BOLT 1 910391 BOLT 2 910285 LOCKWASHER
17	501060	26	SLAT, rack 9 913050 NAIL
18	520025	2	RAIL, long section 3 910393 BOLT 3 910391 BOLT 3 900816 WASHER 6 910285 LOCKWASHER
19	520032	3	RAIL, cross 7 910398 BOLT 2 910399 BOLT 9 900816 WASHER 9 910285 LOCKWASHER
20	523557	1	COVER, crossrail (Used on Serial No. B-30101 & up, can be used prior to B-30101)
21	519998	3	CLIP, fishback attaching, lower 1 910489 BOLT 1 910285 LOCKWASHER
22	520035	2	CONNECTOR, extension 2 910388 BOLT 3 910393 BOLT 3 900816 WASHER 5 910285 LOCKWASHER
	519991	2	BEARING ASSY. (Prior to Serial No. B-39101) 2 910196 CAPSCREW 2 910286 LOCKWASHER 3 910520 RIVET
23	524367	2	BEARING ASSY. (Serial No. B-39101 & up) 3 910892 RIVET 1 903775 CAPSCREW 1 910287 LOCKWASHER 1 900817 WASHER 1 910324 NUT
24	520031	2	BRACKET, rack side 1 910516 RIVET 2 915261 RIVET
25	520008	1	SHIELD, rack side, rear (Lagging) 20 910542 RIVET Continued
			2.8

ITEM	PART NUMBER	QTY.	DESCRIPTION	ASSEMBLY OR
112111			DESCRIPTION	PACKAGE NO.
26	520069	1	FRAME & SIDE ASSY. (Welded) (Prior to Serial No. B-39101) (See M. N.I.)	The KANT
	524545	1	FRAME & SIDE ASSY. (Welded)(Serial No. B-39101 & up)	
27	520021	2	SECTION ASSY., short (Wood) 6 910391 BOLT 6 900816 WASHER 6 910285 LOCKWASHER	1-
28	520023	14	SUPPORT, short section 1 910391 BOLT 1 910285 LOCKWASHER	
29	519997	21	CLIP, baffle connecting 1 910280 RIVET	
30	520026	7	SUPPORT, long section 1 910391 BOLT 1 910398 BOLT 1 910285 LOCKWASHER	+ 7
31	520024	1	SECTION, long (Wood) 3 910391 BOLT 3 910393 BOLT	
		**	3 910393 BOLT 3 900816 WASHER 6 910285 LOCKWASHER	
32	520004	2	SUPPORT, step section 2 910280 RIVET	
33	501627	2	HANGER	
34	520016	3	SECTION ASSY. (Welded) 6 916002 SCREW 6 915999 NUT	
35	520019	1	SECTION ASSY., step 6 916002 SCREW 6 915999 NUT	
36	519999	2	RISER ASSY. 7 910391 BOLT 7 910285 LOCKWASHER	2014
37	520034	1	PAN, return 4 910391 BOLT 4 910285 LOCKWASHER	
38	524371	1	ROD, rack drive end bearing (Used on Serial No. B-39101 & up) 2 910287 LOCKWASHER 2 910324 NUT	
39	524370	1	SUPPORT, rack drive end bearing plate (Serial No. B-39101 & up) 2 917945 BOLT 7 913315 BOLT 9 910285 LOCKWASHER 9 900816 WASHER	



		GRAIN DRAG	
ITEM	PART NUMBER QTY.	DESCRIPTION	ASSEMBLY OR PACKAGE NO.
1	507188 1	RADDLE ASSY. (Incl. Items 2 thru 7)	
2	535589 254	LINK, chain (Plain)	the second second
3	1	CHAIN ASSY., L.H. (Incl. Items 2 and 5)	. 515457
4	1	CHAIN ASSY., R.H. (Incl. Items 2 and 6)	. 515457
5	515770 11	LINK, attaching, L.H.	
6	515769 11	LINK, attaching, R.H.	
	507472 11	SLAT ASSY. (Incl. Items 5 and 6)	
7 <	506971 = 11	SLAT, raddle 2 910311 RIVET	
8	501806 2	RAIL 4 910396 BOLT 1 910496 BOLT 1 910290 BOLT 2 910426 BOLT	
9	526433 1	ARM ASSY., rocker, front (Incl. Item 10) (Replaces 516903 or 1 904369 LOCKWASHER 1 910821 WASHER, plain 1 910175 NUT 1 914465 FITTING, lubrication	• 516952)
10	535526 2	PIN, rocker arm, upper (7/8" x 3-3/16") 1 910124 NUT 1 904209 LOCKWASHER 1 910302 PIN, cotter	
11	501087 1	SHAFT, rocker arm 1 915276 FITTING, lubrication 1 914465 FITTING, lubrication	
12	501047 2	BEARING, rocker arm shaft 2 910557 BOLT 2 910286 LOCKWASHER	
13	507179 2	PLATE, lower	
14	507178 2	PLATE, upper	
15	507177 2	PITMAN (Wood) 2 910830 WASHER 1 910302 PIN, cotter 2 910559 BOLT 914 79(2 910286 LOCKWASHER 1 915275 FITTING, lubrication	
16	535486 1	CRANK, front 1 910124 NUT 1 904209 LOCKWASHER	
7 17 . •	535515 2	KEY, drive shaft (1/4" x 1/4" x 3/4") Continued 30	

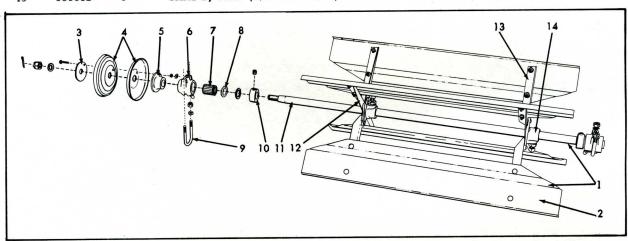
GRAIN DRAG (Cont'd.)

	PART		(0000 00)	ASSEMBLY OR
ITEM	NUMBER	QTY.	DESCRIPTION	PACKAGE NO.
18	535548	2	RING, snap	
19	205756	2	BEARING, ball	
20	535483	1	HOUSING, bearing 3 914457 BOLT 3 910286 LOCKWASHER 1 914465 FITTING, lubrication	
21	535738	1	BRACKET, R.H. front 2 910303 BOLT 1 910390 BOLT 1 910426 BOLT 4 910286 LOCKWASHER	
22	517806	2	SPROCKET (6T) (Incl. SETSCREW) 1 910544 SETSCREW 1 905126 KEY, woodruff	
23	515657	1	SHAFT, drive $(1-1/8" \times 37-11/32")$	
24	535483	1	HOUSING, bearing 3 914457 BOLT 3 910286 LOCKWASHER 1 901473 NIPPLE 1 901763 COUPLING 1 914465 FITTING, lubrication	
25	535493	1	BRACKET, R.H. rear 2 910303 BOLT 1 910290 BOLT 1 910426 BOLT 4 910286 LOCKWASHER	
26	520065	1	SHEAVE (15-5/8" diam.) 6 910489 BOLT (f/520041 Crank) 6 910285 LOCKWASHER 6 913478 BOLT (f/C5D-1680 Crank)	
	520041	1	CRANK, rear (Used prior to Serial No. 27101)	
27	535487	1	CRANK, rear (Used on Serial No. 27101 & up)	
			1 910124 NUT 1 904209 LOCKWASHER	
28	506878	2	HOUSING, bearing, pitman 1 910451 BOLT (front) 2 910559 BOLT 2 910286 LOCKWASHER 1 910454 BOLT 1 906985 WASHER, plain 1 910287 LOCKWASHER 1 910324 NUT 1 918909 BOLT	
29	211227	2	BEARING, ball	
30	500369	2	CAP, bearing, pitman 1 915276 FITTING, lubrication (front bearing) 1 914465 FITTING, lubrication (rear bearing)	
31	535548	2	RING, snap	
32	501201	2	SHAFT, stub, rack drive (3/4" x 3-7/16") 1 910819 WASHER, plain 1 904209 LOCKWASHER 1 910124 NUT	
33	500250	2	PIN, pivot, sieve shoe (3/4" x 4-3/16") 1 900819 WASHER, plain 1 900810 PIN, cotter 1 910514 NUT 1 904209 LOCKWASHER	
34	526434	1	ARM ASSY., rocker, rear (Incl. Item 10) (Replaces 520080 or 1 904369 LOCKWASHER 1 910821 WASHER, plain 1 910175 NUT 1 915276 FITTING, lubrication	520079)
			Continued	

Continued

OD ATET	DDAG	(Cont'd.)	١.

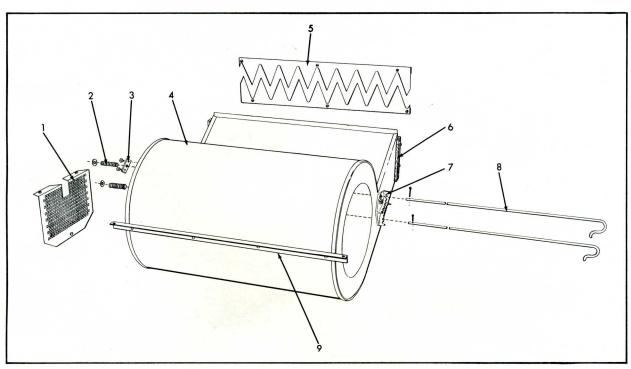
ITEM	PART NUMBER	QTY.	DESCRIPTION	ASSEMBLY OR PACKAGE NO.
35	507191	2	GUIDE, chain, R.H. (1-1/2" wide) 2 910497 BOLT 2 910285 LOCKWASHER	
36	507190	2	GUIDE, center (1-1/2" wide) 2 910497 BOLT 2 910285 LOCKWASHER	
37	535495	2	ANGLE, chain hold-down 2 910299 BOLT 2 910285 LOCKWASHER	
38	507189	2	GUIDE, chain, L.H. (1-1/4" x 33") 4 910396 BOLT 4 900816 WASHER, plain 4 910285 LOCKWASHER	
39	511870	2	SLIDE, bearing 2 913809 BOLT 2 910286 LOCKWASHER	
40	531213	2	BEARING, idler shaft 1 910591 BOLT 1 910306 NUT 1 915276 FITTING, lubrication (front bearing) 1 914465 FITTING, lubrication (rear bearing)	
41	501928	2	GUIDE, lower 2 904478 BOLT 2 910285 LOCKWASHER	
42	520082	2	SPROCKET (6T) (Incl. SETSCREW)	
43	535532	1	SHAFT, idler (7/8" x 34-1/2")	



			FAN
ITEM	PART NUMBER	QTY.	ASSEMBLY OR PACKAGE NO.
1		1	FAN ASSY. (Incl. Items 2 & 11 thru 14) (Discontinued - Order Components)
2	512037	4	WING, fan (Steel) 4 910386 BOLT 4 910285 LOCKWASHER
3	500178	1	REINFORCEMENT, sheave
4	507181	2	SHEAVE (half) 1 910493 BOLT 1 910285 LOCKWASHER
5	535563	1	HUB 1 904323 NUT 1 904209 LOCKWASHER 1 910302 PIN, cotter
6	501730	2	BEARING ASSY. (Incl. HOUSING & Items 7 & 8) 1 910817 WASHER, plain 1 915275 FITTING, lubrication
			Continued

FAN (Cont'd.)

			The second of th	
ITEM	PART NUMBER	QTY.	DESCRIPTION	ASSEMBLY OR PACKAGE NO.
7	507226	2	BEARING, roller	
8	535475	2	CAP, bearing	
9	501731	2	U-BOLT 2 910513 NUT 2 910287 LOCKWASHER	
10	516090	1	COLLAR (Incl. SETSCREW) 1 902872 SETSCREW	
11	535508	1	SHAFT, fan	
12	518537	2	SPIDER ASSY. (Incl. Items 13 & 14) 1 901285 SETSCREW 1 910935 NUT 1 904208 LOCKWASHER	
13	512035	4	ARM, fan spider 2 910296 RIVET	
14	512036	2	HUB, fan spider 1 901285 SETSCREW 1 904208 LOCKWASHER 1 910935 NUT	

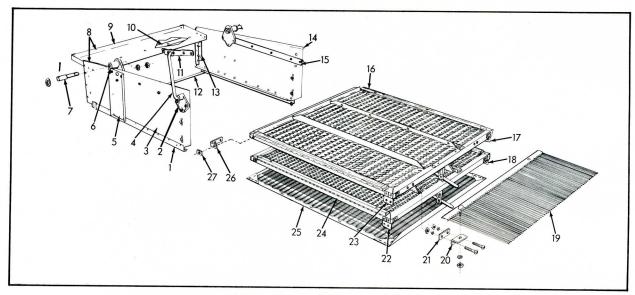


FAN	HOUSING

			FAN HOUSING	
ITEM	PART NUMBER	QTY.	DESCRIPTION	ASSEMBLY OR PACKAGE NO.
1	501733	1	SCREEN 3 900863 BOLT 3 910285 LOCKWASHER 1 900816 WASHER	
2	501211	2	SPRING, valve rod	
3	550304	2	BEARING, valve rod 2 910282 RIVET	
4	501722	1	DRUM ASSY. (Incl. Items 3, 5, 7, 8 & 9) 2 900866 BOLT 2 910503 BOLT 4 910285 LOCKWASHER	
5	535500	2	BLADE, valve 3 900863 BOLT 3 910285 LOCKWASHER Continued 33	

FAN HOUSING (Cont'd.)

ITEM	PART NUMBER	QTY.	DESCRIPTION	ASSEMBLY OR PACKAGE NO.
6	501734	2	SPACER, throat (Wood)	
7	500696	1	QUADRANT, valve rod 2 906558 BOLT 2 910285 LOCKWASHER	
8	510923	2	ROD, valve 1 900817 WASHER, plain 1 900805 PIN, cotter	
9	501726	1	ANGLE, drum support 4 910516 RIVET	

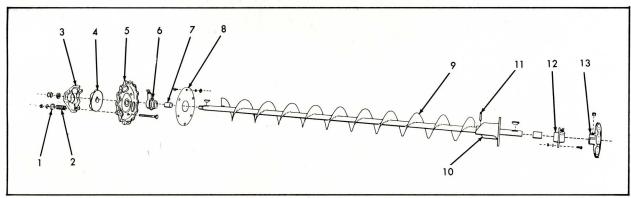


SHOE, SIEVES & TAIL RAKE

ITEM	PART NUMBER	QTY.	DESCRIPTION ASSEMBLY OF PACKAGE N	
1	501657	2	ANGLE, sieve slide, lower 6 910280 RIVET	
2	519723	2	PIVOT, R.H. 2 910517 RIVET 1 913861 RIVET	
3	501653	1	SIDE, rear	
4	501804	2	HANGER (7/16" diam.) 2 900805 PIN, cotter 2 906985 WASHER, plain	
5	501656	2	REINFORCEMENT, side 2 910516 RIVET 2 900793 RIVET	
6	501517	2	PIVOT, L.H. 3 910517 RIVET	
7	500250	2	PIN, pivot, L.H. 1 910514 NUT 1 904209 LOCKWASHER 1 910819 WASHER, plain 1 900810 PIN, cotter	
8	516051	1	SHOE ASSY. (w/o SIEVES) (Incl. Items 1, 2, 3, 5, 6, 9, 10 & 12 thru 15)	
9	501654	1	BOARD, delivery 6 910280 RIVET 5 910282 RIVET	
10	535497	1.	SUPPORT, delivery board 6 915261 RIVET	
11	501193	2	PLATE, adjusting, hanger 3 910426 BOLT 3 910285 LOCKWASHER Continued 34	

SHOE, SIEVES & TAIL RAKE (Cont'd.)

			SHOE, SIEVES & THE RINE (COM 4.)	
ITEM	PART NUMBER	QTY.	DESCRIPTION	ASSEMBLY OR PACKAGE NO.
12	535511	1	BRACE, lower 2 915261 RIVET	
13	535562	2	SUPPORT, sieve, front 2 910516 RIVET	
14	501652	1	SIDE, front	
15	501655	2	BAR, side stiffener 2 915708 RIVET	
16	517126	1	CHAFFER ASSY. 2 910304 BOLT 2 910286 LOCKWASHER	
17	520261	1	BRACKET, chaffer attaching, front	521702
18	520263	1	BRACKET, sieve attaching, front	521701
19	500738	1	RAKE ASSY., tail 2 910388 BOLT 2 910285 LOCKWASHER	
20	517129	2	CLIP, tail rake connecting 2 900853 BOLT 2 910284 LOCKWASHER 2 910371 NUT	
21	518183	2	REINFORCEMENT, connecting clip	
22	520262	1	BRACKET, sieve attaching, rear	521701
23	520260	1	BRACKET, chaffer attaching, rear	521702
24	517127	1	SIEVE, adjustable 2 910304 BOLT	
			2 910286 LOCKWASHER	
25		1	SIEVE (See Machinery Price List)	
	521665	1	REINFORCEMENT, corner, front	521703
26	521666	1	REINFORCEMENT, corner, rear	521703
			3 915754 RIVET	
27	521667	24	WASHER, reinforcing	521701 521702 521703

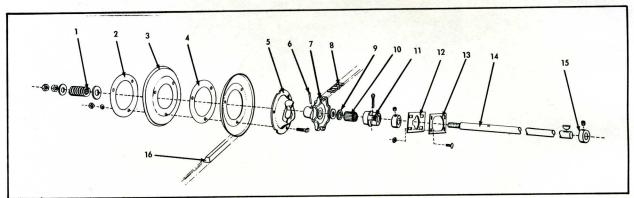


GRAIN CONVEYOR

ITEM	PART NUMBER	QTY.	DESCRIPTION	ASSEMBLY OR PACKAGE NO.
1	550244	3	CAP, spring	
2	501294	3	SPRING, clutch (Std.)	
2	516026	3	SPRING, clutch (Special for Model K Scourkleen)	
3	507194	1	RING, clutch Continued	

GRAIN CONVEYOR (Cont'd.)

			GRAIN CONVEY ON (COMP 21)
ITEM	PART NUMBER	QTY.	DESCRIPTION
4	507193	1	HUB, clutch 1 905123 KEY, woodruff 1 904209 LOCKWASHER 1 910124 NUT
	507192	1	SPROCKET, driven (Standard 14T)
5	507389	1	SPROCKET, driven (Special 12T)
,			3 911745 BOLT 3 910292 NUT
	501948	1	BEARING ASSY. (Std.) (Incl. HOUSING & Item 7)
6	505958	1	BEARING ASSY. (Special) (Incl. HOUSING & Item 7) (For 12T SPROCKET)
	L		1 915276 FITTING, lubrication
7	500983	2	BUSHING
8	501947	1	DISC, removable, conveyor 6 900863 BOLT 6 910285 LOCKWASHER
9	503840	1	CONVEYOR ASSY. (Incl. SPIRAL & Items 1 thru 11) (Used prior to Serial No. B-60101) 5 900863 BOLT 5 910285 LOCKWASHER
	526372	1	SPIRAL ASSY. (Supersedes 503841)
10	505650	1	SLINGER, conveyor
11	916171	1	PIN, slinger
12	501920	1	BEARING, front (Incl. BUSHING) 3 910388 BOLT 3 910285 LOCKWASHER
13	517967	1	SPROCKET (9T) (Incl. SETSCREW) 1 902872 SETSCREW 1 910830 WASHER, plain 1 905126 KEY, woodruff 1 900810 PIN, cotter

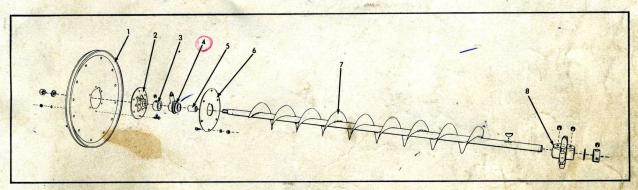


			SEPARATOR DRIVE	
ITEM	PART NUMBER	QTY.	DESCRIPTION	ASSEMBLY OR PACKAGE NO.
1	535594	1	SPRING 1 900819 WASHER, plain 1 910308 NUT 1 910511 NUT	
2	535522	1	REINFORCEMENT, sheave	
3	509117	2	SHEAVE (8-1/2" diam.) 3 910158 BOLT 3 910287 LOCKWASHER	
4	502801	6	SPACER, sheave (5-7/8" diam.)	
5	500698	1	HUB 1 915275 FITTING, lubrication 1 910826 WASHER, plain Continued	

SEPARATOR DRIVE (Cont'd.)

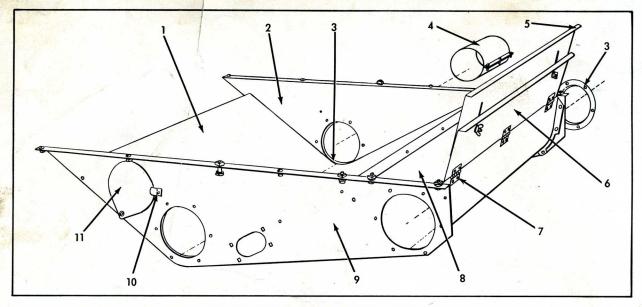
ASSEMBLY OR PACKAGE NO.

ITEM	PART NUMBER	QTY.	DESCRIPTION
6	501940	1 %	PIN (1/4" x 1-7/16")
7	500693		SPROCKET, drive (8T 7/8" bore)
8	543/3. 535588	20	LINK, chain # 45.
9	535475	1	CAP, bearing
10	507226	1	BEARING, roller
11	501941	1	BEARING ASSY. (Incl. HOUSING & Items 9 & 10) 1 914465 FITTING, lubrication 1 900938 PIN, cotter
12	501603	1	REINFORCEMENT, outer 4 910418 BOLT 4 910286 LOCKWASHER
13	504007	1	REINFORCEMENT, inner
14	501938	1	SHAFT ASSY., drive (Incl. Items 1 thru 7, 11 & 15)
	501939	ı	SHAFT, drive (7/8" x 69-7/16")
15	516090	4	COLLAR (7/8" (Incl. SETSCREW) 1 902872 SETSCREW
16	502435	1	BELT, drive



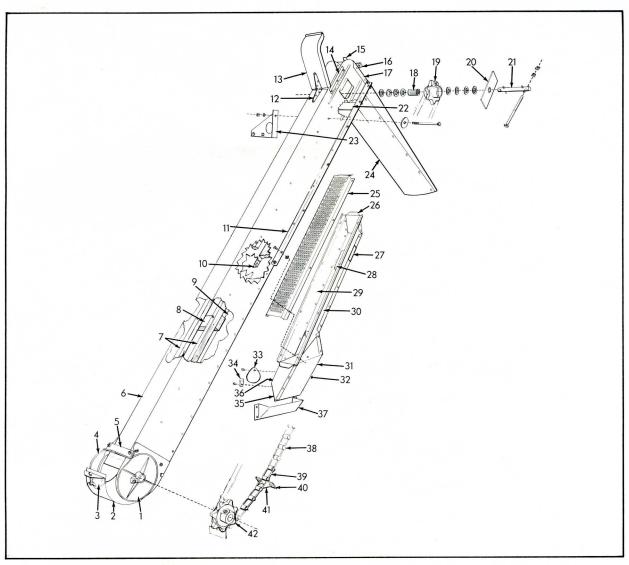
TAILINGS C	CONVEYOR

	PART		
ITEM	NUMBER	QTY.	DESCRIPTION
ľ	52,0065	1	SHEAVE (15-5/8" diam.) 6 910299 BOLT 6 910285 LOCKWASHER
. 2	535485	1	HUB ' LOCKWASHER 1 910124 NUT
3	516090	• 2	COLLAR, (Incl. SETSCREW) 1 902872 SETSCREW
4 ‡	501948	an 1 mg mg mar a	BEARING ASSY. (Incl. Item 5) f 914465 FITTING, lubrication
5	500983	1	BUSHING
-6-+	501947	1-	DISC, removable, auger 5 900863 BOLT 5 910285 LOCKWASHER
7	501950	_ 1 _	AUGER
8	517259	1	SPROCKET (Incl. SETSCREW) 2 902872 SETSCREW 1 905126 KEY, wood uff



GRAIN & TAILINGS CONVEYOR HOUSING

	PART		GRAIN & TAILINGS CONVETOR HOUSING	ASSEMBLY OR
ITEM	NUMBER	QTY.	DESCRIPTION	PACKAGE NO.
-	501597	1	HOUSING ASSY., grain & tailings (Incl. Items 2, 3 & 8 thru 11) 6 900863 BOLT 2 910304 BOLT 6 910285 LOCKWASHER 2 910286 LOCKWASHER	
1	501601	1	CHUTE, grain 7 901149 RIVET	
2	501598	1	SIDE, front 6 901149 RIVET	
3	501602	2	RING, grain & tailings conveyor 9/4800 6 907168 RIVET	
4	501930	1	COVER, blank, grain conveyor 3 900865 BOLT 3 910285 LOCKWASHER	
5	501800	1	TAILBOARD, tailings trough 2 910387 BOLT 2 915015 NUT 4 900816 WASHER, plain	
6	501797	1	DOOR ASSY., tailings trough (Incl. Item 7) 6 911200 RIVET	
7.	535584	3 .	HINGE 4 911200 RIVET	
8	501600	1	TROUGH, tailings 8 901149 RIVET	
9	501599	1	SIDE, rear 6 901149 RIVET	
10	535556	1	CLIP, cover 1 907168 RIVET	
11	501604	1	COVER, hand hole 1 900793 RIVET 1 910531 WASHER, riveting	



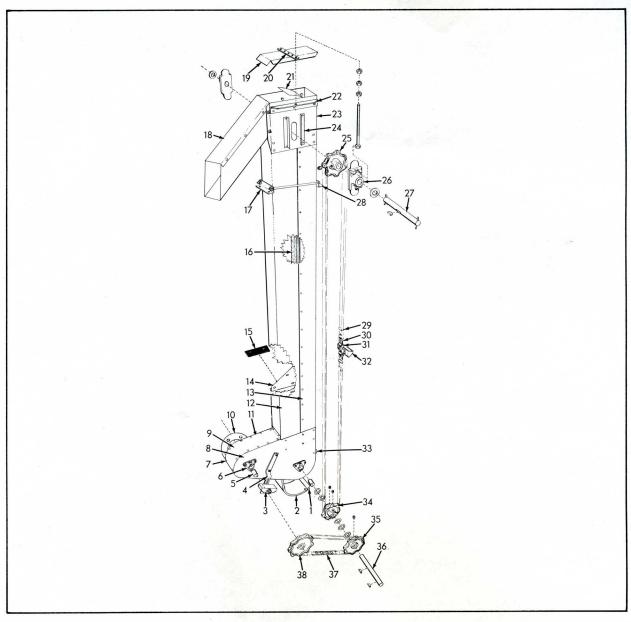
TAILINGS ELEVATOR

	PART			ASSEMBLY OR
ITEM	NUMBER	QTY.	DESCRIPTION	PACKAGE NO.
_	505849	1	ELEVATOR ASSY. (Incl. Items 1 thru 22 & 38)	
1	500686	1	HEAD, bottom, outer	
			1 900865 BOLT	
			2 906558 BOLT	
			2 900906 BOLT	
			2 900816 WASHER, plain	
			5 910285 LOCKWASHER	
			1 910286 LOCKWASHER	
			1 914465 FITTING, lubrication	
2	501161	1	DOOR ASSY., lower (Incl. Item 3)	
			2 900906 BOLT	
			2 900816 WASHER, plain	
			2 910285 LOCKWASHER	
			1 910425 BOLT	
			1 915016 NUT	
3	501163	1	CLIP, lower door	
			3 910280 RIVET	
4	500685	1	HEAD, bottom, inner	
			1 900865 BOLT	
			2 906558 BOLT	
			1 910566 BOLT	
			2 900906 BOLT	
			2 900816 WASHER, plain	
			5 910285 LOCKWASHER	
			1 910286 LOCKWASHER	
5	501164	1	ANGLE, clip, lower door	
			2 900865 BOLT	
			2 910285 LOCKWASHER	
			Continued	
			39	

TAILINGS ELEVATOR (Cont'd.)

			TAILINGS ELEVATOR (Cont'd.)
ITEM	PART NUMBER	QTY.	DESCRIPTION ASSEMBLY OR PACKAGE NO.
6	505800	1	BODY
	501582	1	TRACK ASSY. (Incl. Item 8) 24 910836 NAIL
7	501583	2	TRACK 1 902511 SCREW 5 902512 SCREW 12 910836 NAIL
8	501159	6	SUPPORT, track
9	501584	1	BOTTOM, elevator 12 910834 NAIL 12 910836 NAIL
10	501169	1	ANGLE, chute, rear 3 910525 RIVET 2 910282 RIVET
11	501168	1	ANGLE, chute, front 3 910525 RIVET 2 910282 RIVET
12	535583	1	HINGE, upper door 6 910542 RIVET
13	505798	1	DOOR ASSY., upper head (Incl. Item 12) 3 910542 RIVET
14	516614	2	GUIDE, upper door 3 907168 RIVET
15	511379	1	SPRING, upper door 1 910389 BOLT 1 900816 WASHER, plain 1 910285 LOCKWASHER
16	505797	1	BAR, adjusting bolt 2 910296 RIVET
	505795	1	PLATE ASSY., tie (Incl. Item 16) (Prior to Serial No. B-60042)
	526613	1	PLATE ASSY., tie (Incl. Item 16) (Used on Serial No. B-60042 & up)
17			2 901149 RIVET 2 900865 BOLT 2 910285 LOCKWASHER
18	507225	1	BEARING, roller
19	535489	1	SPROCKET, upper 6 910819 WASHER, plain 2 900810 PIN, cotter 1 914465 FITTING, lubrication 2 912032 WASHER, plain
20	535520	2	SLIDE, bearing
21	501151	1	SHAFT, upper (3/4" x 5-1/2") 2 910596 BOLT 2 910306 NUT
22	501170	1	FILLER, bottom 4 910282 RIVET
23	501596	1	SUPPORT, tailings elevator 2 910304 BOLT 2 910286 LOCKWASHER
24	501593	1	SPOUT, tailings elevator 4 900575 BOLT 4 910285 LOCKWASHER 4 910880 NUT
	501197	1	SIEVE, elevator (3/8" perforations)
2.5		1	SIEVE, elevator (9/16" perforations) See Machinery
25		1	SIEVE, elevator (9/64" perforations) See Machinery Price List
	L	1	BLANK, elevator (Special for seeds) Continued
			40

ITEM	PART NUMBER	QTY.	DESCRIPTION
26	501585	1	CHUTE ASSY. (Incl. Items 27 thru 36) 8 900863 BOLT 8 910285 LOCKWASHER
20	501586	1	BOTTOM, chute 7 911200 RIVET
27	502369	2	GUIDE, chute door 2 911200 RIVET
28	502368	1	DOOR, hand hole
29	501588	1	SIDE, chute, rear
30	501587	1	SIDE, chute, front
31	501589	1	SPOUT, lower, front
32	501592	1	END, lower spout, L.H. 12 911200 RIVET
33	501604	1	COVER, hand hole 1 900793 RIVET 1 910531 WASHER, riveting
34	535556	1	CLIP, cover, hand hole 1 907168 RIVET
35	501591	1	END, lower spout, R.H. 8 911200 RIVET
36	501590	1	SPOUT, lower, rear
37	501595	1	HOPPER, elevator chute 4 900863 BOLT 4 910285 LOCKWASHER
20	501165	1	RADDLE ASSY. (Incl. CHAIN ASSY. & BLOCK ASSY.)
38	501166	1	CHAIN ASSY., raddle (Incl. Items 39 & 41)
39	535588	84	LINK, chain, plain
40	501423	17	BLOCK ASSY. (Incl. Item 41)
40	501167	17	BLOCK 2 910516 RIVET
41	MA-1620	17	LINK, attaching
42	517259	ĺ	SPROCKET, lower (7T 7/8" Bore) (Incl. SETSCREW) 2 902872 SETSCREW 1 905126 KEY, woodruff



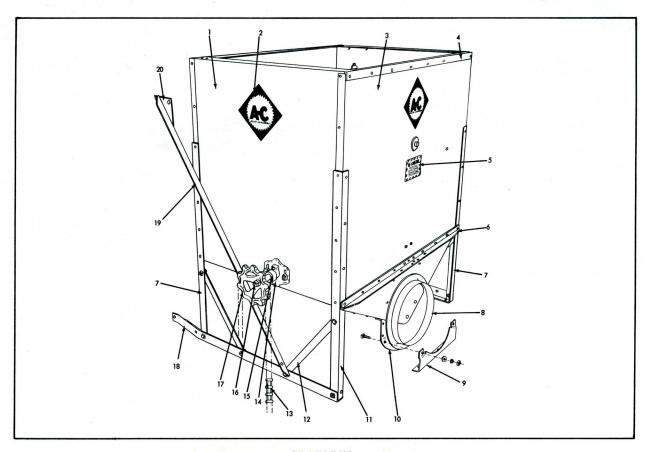
GRAIN ELEVATOR

			GRAIN ELEVATOR	
ITEM	PART NUMBER	QTY.	DESCRIPTION	ASSEMBLY OR PACKAGE NO.
-	501816	1	ELEVATOR ASSY. (Incl. Items 1 thru 17 & 19 thru 36) 2 910570 BOLT 2 910286 LOCKWASHER 2 910309 BOLT 2 910287 LOCKWASHER	
1	505794	1	CLIP, lower door 2 910516 RIVET	
2	520072	1	DOOR ASSY., lower (Incl. Item 1 & HINGE) 2 910542 RIVET 1 911200 RIVET	
3	501835	1	SLIDE, chain	
4	503817	1	BRACKET, chain tightener 2 910299 BOLT 2 910287 LOCKWASHER	
5	500983	3	BUSHING	
6	501920	3	BEARING ASSY. (Incl. Item 5) 3 910388 BOLT 3 910285 LOCKWASHER 1 914465 FITTING, lubrication Continued 42	

ITEM	PART NUMBER	QTY.	DESCRIPTION
7	501827	1	HEAD ASSY., lower (Incl. Items 1, 2, 6 & 8 thru 11) 12 910280 RIVET 4 902571 SCREW
8	501828	1	HEAD, front 5 910280 RIVET 2 902571 SCREW 15 910542 RIVET
9	501830	1	WRAPPER, head 30 910542 RIVET
10	501602	1	RING, lower head 6 907168 RIVET
11	501829	1	HEAD, rear 5 910280 RIVET 2 902571 SCREW 15 910542 RIVET
12	501817	1	COLUMN, body (Large) 16 910834 NAIL 14 910836 NAIL
13	501818	1	COLUMN, body (Small) 16 910834 NAIL 14 910836 NAIL
14	501821	1	SUPPORT, elevator 5 900766 RIVET 2 902571 SCREW
15	502190	1	SPACER, support
16	501819	1	BOARD ASSY., center 16 910834 NAIL 14 910836 NAIL 6 902571 SCREW
17	501856	1	ANGLE, attaching 2 910304 BOLT 2 910286 LOCKWASHER
18	501838	1	SPOUT 4 900863 BOLT 4 910285 LOCKWASHER
19	501824	1	DOOR ASSY., upper (Incl. Item 20) 2 910306 NUT
	501825	1	DOOR, upper
20	500450	1	BAR, cross 3 910516 RIVET
21	503814	1	DEFLECTOR, upper head 2 900850 BOLT 2 910284 LOCKWASHER
22	500445	2	ANGLE, head 2 910516 RIVET
2.2	501822	1	HEAD ASSY., upper (Incl. Items 22 & 24) 10 910280 RIVET 4 910516 RIVET
23	501823	1 1	HEAD, upper 8 910280 RIVET 4 910516 RIVET
24	500446	4	SLIDE, bearing 2 910516 RIVET
25	517951	1	SPROCKET (7T) (Incl. SETSCREW) 1 902872 SETSCREW 1 905126 KEY, woodruff
26	500346	2	BEARING, upper shaft 1 910585 BOLT 1 910306 NUT 1 915276 FITTING, lubrication 1 910819 WASHER, plain 1 900810 PIN, cotter Continued 43

GRAIN ELEVATOR (Cont'd.)

ITEM	PART NUMBER	QTY.	DESCRIPTION
27	501826	1	SHAFT, upper (3/4" x 8-1/16")
28	501857	1	ANGLE, clamp attaching
	507323	1	RADDLE ASSY. (Incl. CHAIN & BUCKETS)
29	$ \begin{cases} 507323 \\ 507324 \end{cases} $	1	CHAIN ASSY. (Incl. Items 30 & 31)
30	535588	72	LINK, chain (Plain)
31	535567	24	LINK, chain, attaching 2 910516 RIVET
	502398	24	BUCKET ASSY. (Incl. BUCKET, one PLAIN LINK & one ATTACHING LINK)
32	501471	24	BUCKET 2 910516 RIVET
33	500443	1	CLIP, lower, door, upper 2 910516 RIVET
34	517259	1	SPROCKET, lower (7T) (Incl. SETSCREW) 2 902872 SETSCREW 1 905126 KEY, woodruff
35	517966	1	SPROCKET, drive (8T 7/8" bore) (Incl. SETSCREW) 1 902872 SETSCREW 1 905126 KEY, woodruff 1 900810 PIN, cotter
36	526374	1	SHAFT, lower (7/8" x 7-27/32") (Supersedes 501833)
37	535588	25	LINK, chain
38	517967	1	SPROCKET (9T 7/8" bore) 1 902872 SETSCREW 1 905126 KEY, woodruff

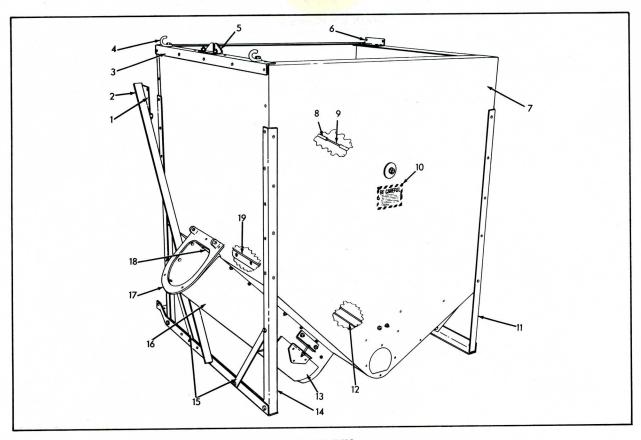


GRAIN BIN
L.H. Front View
Used prior to Serial No. B-30601

			Used pi	flor to Serial No. D-30001	
	PART				ASSEMBLY OR
ITEM	NUMBER	QTY.	DESCRIPTION		PACKAGE NO.
111111	HOMBER	211.	DESCRIPTION		i nomice no.
	518553	1	BIN ASSV /Incl	Items 1 thru 15, 17 and Items 1 thru 7 R.H.	maam vriews
-	310333	1	DIN ASSI. (Inci.	items I thru 15, 17 and items I thru 7 K.II.	rear view,
1	517641	1	WRAPPER, bin		
1	317041	1		DIVER	
			4 907168	RIVET	
			22 910282	RIVET	
			6 910280	RIVET	
			26 901149	RIVET	
	100000000000000000000000000000000000000				
2	915644	2	TRANSFER (A-C	5) (6")	523997
3	517639	1	SHEET, front		
			6 910516	RIVET	
			2 910298	RIVET	
			10 910282	RIVET	
			6 910280	RIVET	
			10 901149	RIVET	
4	503430	1	ANGLE, hook, u	nloading spout	
-		_ F _ F _ F	2 910280	RIVET	
			8 910516	RIVET	
			0 /10310	MITE!	
5	525103	1	SIGN safety (Su	persedes 512331)	
3	323103	•	2 912733	BOLT	
			2 919310	LOCKWASHER	
			2 717510	LOCK WASHER	
6	514078	1	ANGLE, reinford	ain a	
O	314010	•	7 910516	RIVET	
			2 910282		
			2 910282	RIVET	
7	517643	2	DOST I	II was a late from	
•	317043	2		R.H. rear & L.H. front	
			3 910516	RIVET	
			1 910298	RIVET	
			5 910282	RIVET	
			1 910314	BOLT	
			1 910287	LOCKWASHER	
	The state of	OLLEY ST			
8	501721	1	RING, conveyor		
			5 906557	BOLT	
			1 914793	SCREW	
			1 910515	NUT	
			6 910285	LOCKWASHER	
				Continued	
				45	

GRAIN BIN (Cont'd.) L.H. Front View Used prior to Serial No. B-30601

			Osca prior to serial
tmE)/	PART NUMBER	QTY.	DESCRIPTION
ITEM	NUMBER	QII.	
9	520305	1	RETAINER, unloading conveyor boot
,			2 910299 BOLT
			2 910285 LOCKWASHER
			2 900816 WASHER, plain
10	514079	1	PLATE, filler
10	311017		6 910280 RIVET
11	517642	2	POST, corner, R.H. front & L.H. rear
• •	51.01-		3 910516 RIVET
			1 910298 RIVET
			5 910282 RIVET
			1 910314 BOLT
			1 910287 LOCKWASHER
12	501855	4	BRACE, post
	301000		2 910314 BOLT
			2 910287 LOCKWASHER
13	535588	56	LINK, chain
14	500723	2	BEARING, countershaft
			1 915273 FITTING, lubrication
			2 910419 BOLT2 901165 WASHER, plain
			2 901165 WASHER, plain
			2 910286 LOCKWASHER
15	517644	1	COLLAR (3/4") (Incl. SETSCREW)
			1 902872 SETSCREW
16	510299	1	SHAFT, reel counter $(3/4" \times 43-1/2")$
17	510215	1	SPROCKET, driven
			1 910195 NUT
			1 904208 LOCKWASHER
18	513748	1	RAIL, bin, outside
			2 910314 BOLT
			3 910287 LOCKWASHER
			1 910309 BOLT
19	510293	1	BRACE, diagonal
			2 910314 BOLT
			2 910309 BOLT
			4 910287 LOCKWASHER
20	510294	1	GUSSET, diagonal brace
	5/-		1 910314 BOLT
			1 910287 LOCKWASHER

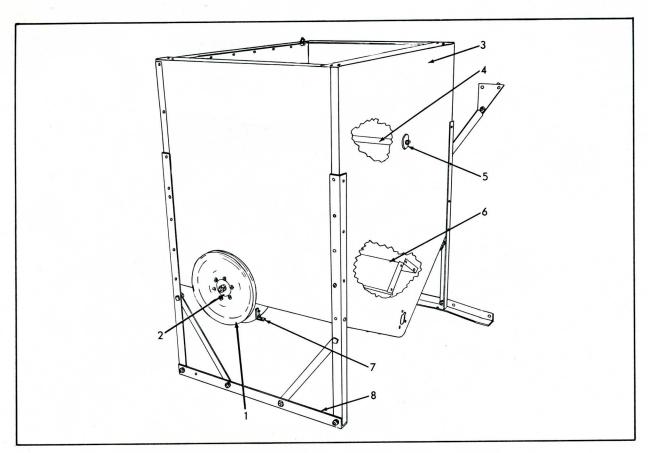


GRAIN BIN L.H. Front View Used on Serial No. B-30601 & up

ITEM	PART NUMBER	QTY.	DESCRIPTION
-	525098	1	BIN ASSY. (Riveted) (Incl. POSTS, SPOUT HOOK ANGLE, HOPPER RING SUPPORT, COUNTERSHAFT SUPPORT ANGLE & BRACE REINFORCEMENT)
1	510294	1.	GUSSET, diagonal brace I' 914168 BOLT 1 910287 LOCKWASHER
2	523731	1	BRACE, diagonal 2 914168 BOLT 2 914167 BOLT 4 910287 LOCKWASHER
3	52 36 52	1	SUPPORT, unloading spout hook 5 910516 RIVET 2 910282 RIVET 2 907168 RIVET
4	500404	2	HOOK, chain 1 914167 BOLT 1 900817 WASHER 1 910287 LOCKWASHER
5	523648	2	CLIP, hopper 2 912371 BOLT 2 910286 LOCKWASHER
6	523635	1	BRACKET, elevator attaching 2 910304 BOLT 2 910286 LOCKWASHER
7	523632	1	SHEET, front 2 901149 RIVET 8 910282 RIVET 3 907168 RIVET 2 915261 RIVET
8	523653	1	SPACER, pipe, grain bin (3/8" x 33")
9	523654	1	ROD, bin spacer (3/8" x 34-1/2") 2 910287 LOCKWASHER 2 910324 NUT 4 910825 WASHER Continued

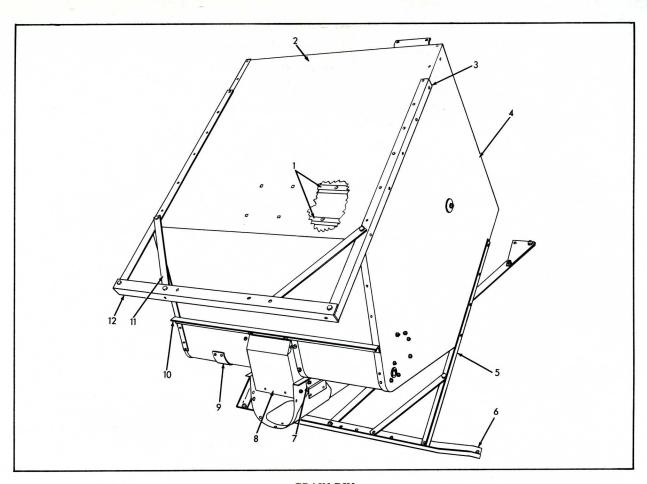
GRAIN BIN (Cont'd.) L.H. Front View Used on Serial No. B-30601 & up

ITEM	PART NUMBER	QTY.	DESCRIPTION	
10	525103	1	SIGN, safety (3 2 916079 2 919310	
			2 901408	
11	523638	1	POST, left from	it
			4 910282	
			2 910296	
			4 910516	RIVET
			1 914168	BOLT
			1 910287	LOCKWASHER
12	523646	1	SHIELD, conve	
			8 915269	BOLT
			8 910285	LOCKWASHER
13	523627	1		hopper (Welded)
			1 913333	
			1 910286	LOCKWASHER
14	523636	1	POST, right fr	
			4 910282	
			4 910516	
			1 910296	
			1 914168	
			1 910287	LOCKWASHER
15	501855	2	BRACE, post	
			2 914168	LOCKWASHER
			2 910287	LOCKWASHER
16	523642	1	HOPPER, grain	n bin
			12 915269	
			12 910285	LOCKWASHER
17	523645	1	HINGE, hopper	
			6 910296	
			3 903626	
			3 910286	LOCKWASHER
18	523659	1	FILLER, upper	, hopper end
19	523664	1	SUPPORT, hop	
			2 910296	
			2 910516	RIVET
	532782	2	TRANSFER, A	-C



GRAIN BIN
R.H. Rear **V**iew
Used prior to Serial No. B-30601

			Used prior to Serial No. B-30001	
ITEM	PART NUMBER	QTY.	DESCRIPTION	ASSEMBLY OR PACKAGE NO.
	535501	1	SHEAVE ASSY. (Incl. Item 2) 1 910195 NUT 1 904208 LOCKWASHER	
1	535502	i	SHEAVE (9-5/8" diam.) 6 900851 BOLT 6 910284 LOCKWASHER	
2	535513	1	HUB 1 910195 NUT 1 904208 LOCKWASHER	
3	517640	1	SHEET, rear 2 910298 RIVET 16 901149 RIVET 12 910516 RIVET 8 910282 RIVET 4 907168 RIVET	
4	501853	1	SPACER 2 910285 WASHER, plain	
5	501854	1	ROD, spacer 2 910825 WASHER, plain 2 910287 LOCKWASHER 2 910513 NUT	
6	514080	1	SHIELD, bin auger 2 904478 BOLT 6 900863 BOLT	
7	522756	1	CLIP, housing support 1 910493 BOLT 1 900816 LOCKWASHER 1 910282 RIVET 1 905261 PLUG, pipe	
8	501575	1	RAIL, bin, inside 4 910314 BOLT 4 910287 LOCKWASHER	

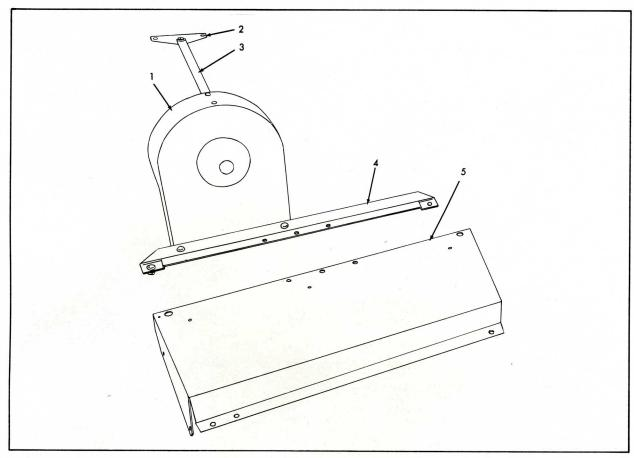


GRAIN BIN R.H. Rear View Used on Serial No. B-30601 & up

			Used on	Serial No. B-30001 & up	
ITEM	PART NUMBER	QTY.	DESCRIPTION		ASSEMBLY OR PACKAGE NO.
1	523640	2	SUPPORT, reel of 2 910296 2 910516	countershaft bracket RIVET RIVET	
2	523634	1	WRAPPER, bin 12 901149 12 910282	RIVET RIVET	
3	523637	1	2 910296 1 914168	RIVET RIVET RIVET BOLT LOCKWASHER	
4	523633	1	SHEET, rear 2 901149 8 910282 3 907168 2 915261	RIVET RIVET RIVET RIVET	
5	523639	1	POST, right rear 4 910282 5 910516 3 910296 1 914168 1 910287	RIVET RIVET RIVET BOLT LOCKWASHER	
6	523732	1	RAIL, bin, outsid 2 914168 2 910287	de BOLT LOCKWASHER	
7	523629	1	SLIDE, bin hoppe 2 912371 2 910286	BOLT LOCKWASHER	
8	523641	1	FILLER, hopper, 6 913519 6 910285	, lower BOLT LOCKWASHER Continued 50	

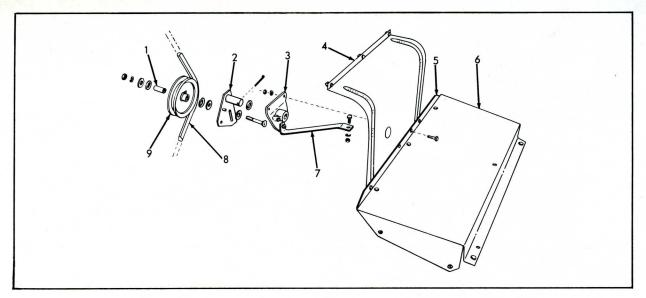
GRAIN BIN (Cont'd.) R.H. Rear View Used on Serial No. B-30601 & up

			osed on Serial No. B-30001 & up	
ITEM	PART NUMBER	QTY.	DESCRIPTION	ASSEMBLY OR PACKAGE NO.
9	523663	1	REINFORCEMENT, bearing brace 4 910516 RIVET	
10	523655	1	SUPPORT, bin hopper 4 910516 RIVET 2 915754 RIVET	
11	501855	2	BRACE, post 2 914168 BOLT 2 910287 LOCKWASHER	
12	523733	1	RAIL, bin, inside 2 914168 BOLT 2 910287 LOCKWASHER	



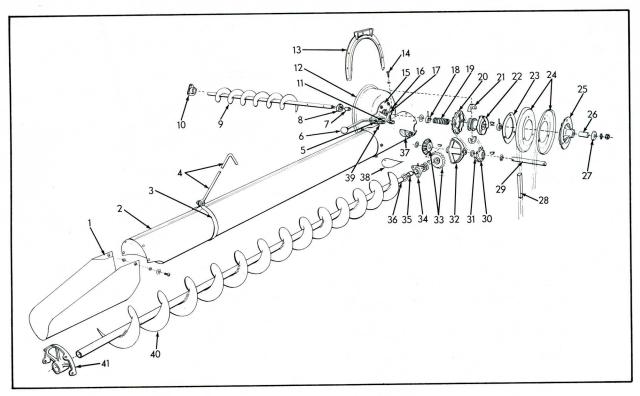
UNLOADING CONVEYOR BELT SHIELD Used prior to Serial No. B-30601

			osed prior to Serial No. B-30001	
ITEM	PART NUMBER	QTY.	DESCRIPTION	ASSEMBLY OR PACKAGE NO.
1	517720	1	SHIELD, sheave	
			2 910488 BOLT	
		4	2 910386 BOLT	
			4 910285 LOCKWASHER	
			2 900816 WASHER, plain	
2	503990	1	GUSSET, shield brace	
3	517722	1	BRACE, shield	
3	311122			
			1 910489 BOLT	
			l 900816 WASHER, plain	
			1 910285 LOCKWASHER	
4	517680	1	ANGLE, platform	
			2 910419 BOLT	
			2 910286 LOCKWASHER	
5	517681	1	PLATFORM	
			6 910304 BOLT	
			6 910286 LOCKWASHER	
			51	



CONVEYOR BELT IDLER & SHIELD Used on Serial No. B-30601 & up

ITEM	PART NUMBER	QTY.	DESCRIPTION	ASSEMBLY OR PACKAGE NO.
1	507216	1	BUSHING, idler	
2	523690	1	PLATE ASSY., clutch engaging 2 910883 WASHER 1 9008 0 PIN, cotter	
3	523694	1	BRACKET, clutch pivot 2 914167 BOLT 1 913340 BOLT 3 910287 LOCKWASHER 1 914465 FITTING, lubrication	
4	523698	1	SHIELD, bin drive 5 915269 BOLT 5 910285 LOCKWASHER	
5	523696	1	ANGLE, tongue platform 2 913325 BOLT 2 910286 LOCKWASHER	
6	523697	1	PLATFORM, tongue 4 912371 BOLT 4 910286 LOCKWASHER	
7	523695	1	BRACE, clutch pivot bracket 1 913340 BOLT 1 914168 BOLT 2 910287 LOCKWASHER	
8	523693	1	BELT, unloading conveyor drive	
9	523699	1	IDLER, belt 1 913384 BOLT 1 910819 WASHER 2 900818 WASHER 2 910830 WASHER 1 904208 LOCKWASHER 1 912808 FITTING, lubrication	

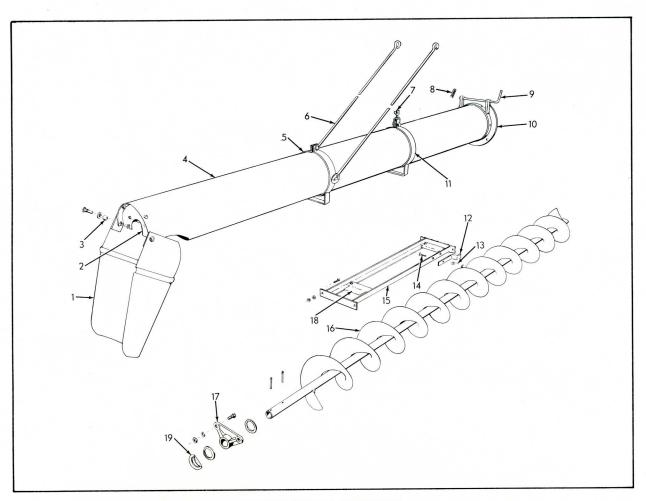


BIN UNLOADING CONVEYOR Used prior to Serial No. B-30601

			Used prior to Serial No. B-30601	
ITEM	PART NUMBER	QTY.	DESCRIPTION	ASSEMBLY OR PACKAGE NO.
-	517645	1	CONVEYOR ASSY. (Incl. Items 1 thru 6, 8, 9, 11, 12, 14 thru 25, 27, 29 thru 34 & 37 thru 41)	
1	501968	1	SPOUT 2 900865 BOLT 2 900816 WASHER, plain 4 910285 LOCKWASHER	
2	501967	1	TUBE 5 900863 BOLT 5 910285 LOCKWASHER	
3	501969	1	BAND, spout 1 910158 BOLT 1 910287 LOCKWASHER	
4	501970	1	ноок	
5	514105	1	PIN, lever pivot 1 904001 PIN, cotter	
6	518538	. 1	HANDLE	
7	519515	1	BUSHING	
8	516090	1	COLLAR (7/8") (Incl. SETSCREW) 1 902872 SETSCREW	
9	517646	1	CONVEYOR	
10	510529	1 (BEARING, conveyòr 3 910386 BOLT 3 910285 LOCKWASHER 1 914465 FITTING, lubrication	
11	514102	2	PIN, link pivot 1 904001 PIN, cotter	
12	514086	1	воот	
13	515124	1	RING, conveyor clamp 5 904478 BOLT 4 900865 BOLT 9 910285 LOCKWASHER	
14	514099	2	PIVOT, clutch yoke 1 904207 LOCKWASHER Continued	

BIN UNLOADING CONVEYOR (Cont'd.) Used prior to Serial No. B-30601

	DADE		Used prior to Serial No. B-30001
ITEM	PART NUMBER	QTY.	DESCRIPTION
15	519513	1	BRACKET, conveyor bearing, w/BUSHING 4 910303 BOLT 4 910286 LOCKWASHER 1 915273 FITTING, lubrication
16	510126	1	YOKE, clutch
17	514100	1	PIN, yoke pivot l 904001 PIN, cotter
18	514090	2	COLLAR, clutch thrust 1 910192 PIN
19	514091	1	SPRING, unloading clutch
20	517651	1	SPROCKET, drive 4 903772 CAPSCREW 4 910286 LOCKWASHER
21	514098	2	COLLAR, clutch yoke pivot
22	513926	1	CLUTCH, bin unloading 1 905126 KEY, woodruff
23	535522	1	PLATE, reinforcing
24	509117	2	SHEAVE (8-1/2" diam.) 3 910289 BOLT 3 910287 LOCKWASHER
25	517649	1	HUB ASSY., sheave (Incl. Item 26) 1 915522 NUT 1 904209 LOCKWASHER
26	517650	1	BUSHING
27	517652	1	WASHER, flanged
28	514112	1	BELT
29	501972	1	SHAFT, gear $(7/8" \times 7-1/2")$
30	502620	1	SPROCKET, driven 1 905126 KEY, woodruff 1 900810 PIN, cotter 2 910830 WASHER, plain
31	912493	27	LINK, chain
32	501860	I	BEARING, gear shaft 4 900865 BOLT 4 910285 LOCKWASHER 1 914465 FITTING, lubrication
33	500529	2	GEAR 1 905126 KEY, woodruff 1 900810 PIN, cotter 2 910830 WASHER, plain
34	501920	1	BEARING ASSY., spiral (Incl. Item 35) 3 910386 BOLT 3 910285 LOCKWASHER 1 914465 FITTING, lubrication
35	500983	1	BUSHING, spiral bearing
36	501966	1	SHAFT, stub 1 910926 RIVET
37	501835	1	SLIDE, chain
38	501971	1	COVER, hand hole 2 910933 BOLT 2 910285 LOCKWASHER
39	514101	2	LINK, connecting
40 41	501964 501518	1	SPIRAL ASSY. (Incl. Item 36)
41	201210		BEARING, outer 2 904478 BOLT 2 910285 LOCKWASHER 1 914465 FITTING, lubrication 54

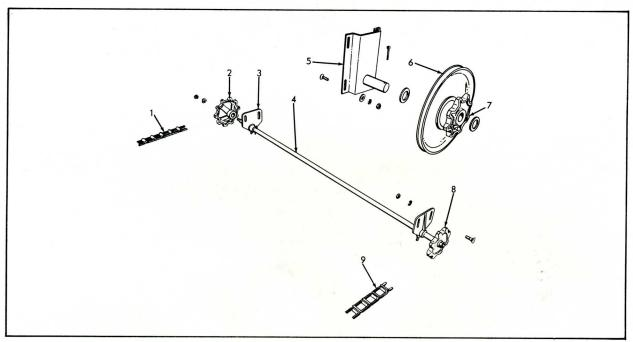


BIN UNLOADING CONVEYOR Used on Serial No. B-30601 & up

			Used on Serial No. B-30601 & up	
ITEM	PART NUMBER	QTY.	DESCRIPTION	ASSEMBLY OR PACKAGE NO.
1	523672	1	SPOUT ASSY., conveyor (Incl. SPOUT & REINFORCEMENT)	1
2	523688	1	SUPPORT, conveyor outer bearing 2 900574 SCREW 2 900576 SCREW 4 910285 LOCKWASHER 4 910880 NUT	
3	509419	2	SPACER, spout	
4	523686	1	TUBE, conveyor	
5	523666	1	BAND ASSY., conveyor 1 903631 CAPSCREW 1 910287 LOCKWASHER 1 910324 NUT	
6	524365	2	BRACE, conveyor (Supersedes 523684) 1 906985 WASHER 1 916062 BOLT 1 910287 LOCKWASHER 1 910324 NUT	
7	526300	1	BOLT ASSY., conveyor tie (Incl. NUT & WASHERS)	
8	526754	3	PIN, lock	
9	523687	1	PIN, hinge	
10	523685	1	HINGE, conveyor half 6 910296 RIVET	
11	523670	1	BAND ASSY., conveyor support	
12	523681	1	LATCH ASSY., transport (Welded)	

BIN UNLOADING CONVEYOR (Cont'd.) Used on Serial No. B-30601 & up

ITEM	PART NUMBER	QTY.	DESCRIPTION	ASSEMBLY OR PACKAGE NO.
13	501107	1	SPRING, latch	
14	501210	1	PIN, latch spring 1 904001 PIN, cotter 1 900816 WASHER	
15	523677	1	SUPPORT ASSY., transport 4 903626 CAPSCREW 4 910286 LOCKWASHER 4 910323 NUT	
16	523674	1	CONVEYOR ASSY., unloading 2 910824 WASHER 2 910811 PIN, cotter	
17	521541	I	BEARING, conveyor 2 903772 CAPSCREW 2 910323 NUT 1 914465 FITTING, lubrication 2 910286 LOCKWASHER	
18	523689	2	BRACKET, transport 1 918893 BOLT 1 910285 LOCKWASHER 1 910880 NUT	
19	523079	1	WASHER, special	

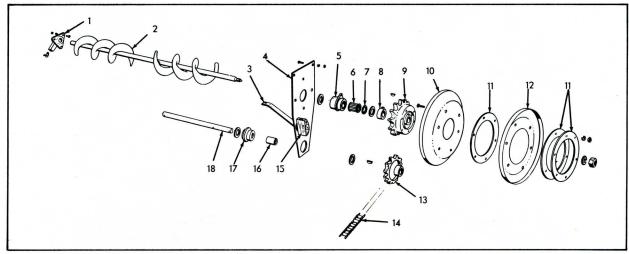


REEL DRIVE COUNTERSHAFT Used on Serial No. B-30601 & up

		obed on Berrar No. B-30001 & dp	
PART NUMBER	QTY.	DESCRIPTION	ASSEMBLY OR PACKAGE NO.
535588	28	LINK, chain	
510215	1	SPROCKET, countershaft driven (10T) 1 904208 LOCKWASHER 1 910195 NUT	
523706	2	BEARING, countershaft 2 913340 BOLT 2 910287 LOCKWASHER 1 915276 FITTING, lubrication	
523705	1	COUNTERSHAFT, reel drive (3/4" x 44-11/16") 2 912030 WASHER 2 900810 PIN, cotter	
523701	1	BRACKET ASSY., reel drive (Welded) 4 913325 BOLT 4 910286 LOCKWASHER Continued 56	
	NUMBER 535588 510215 523706	NUMBER QTY. 535588 28 510215 1 523706 2 523705 1	PART NUMBER QTY. DESCRIPTION 535588 28 LINK, chain 510215 1 SPROCKET, countershaft driven (10T)

REEL DRIVE COUNTERSHAFT (Cont'd.) Used on Serial No. B-30601 & up

ITEM	PART NUMBER	QTY.	DESCRIPTION	ASSEMBLY OR PACKAGE NO.
6	535502	1	SHEAVE, reel drive 6 901173 SCREW 6 910284 LOCKWASHER 6 901310 NUT	
7	513954	1	SPROCKET, reel driven (8T) 2 910821 WASHER 1 900811 PIN, cotter 1 914465 FITTING, lubrication	
8	535488	1	SPROCKET, countershaft drive (8T) 1 904208 LOCKWASHER 1 910195 NUT	
9	535588	35	LINK, chain	

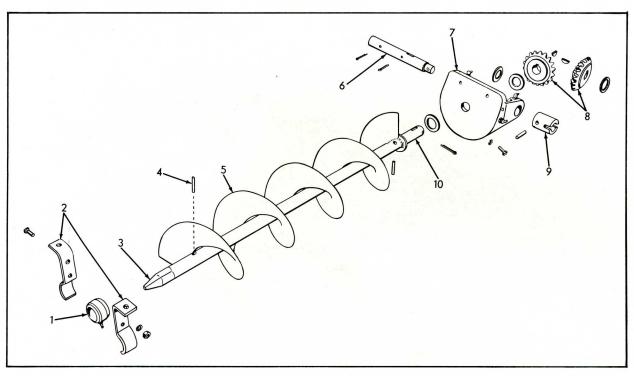


BIN CONVEYOR
Used on Serial No. B-30601 & up

ITEM	PART NUMBER	QTY.	DESCRIPTION	ASSEMBLY OR PACKAGE NO.
1	523647	1	BEARING, rear 3 913519 BOLT 3 910285 LOCKWASHER 1 915275 FITTING, lubrication	
2	523617	1	CONVEYOR ASSY., bin 1 912808 FITTING, lubrication	
3	523662	1	BRACE, bearing support 2 913325 BOLT 2 910286 LOCKWASHER	
4	523630	1	PLATE ASSY., cap (Welded) 6 915269 BOLT 6 910285 LOCKWASHER	
5	521564	1	HOUSING ASSY. 1 914465 FITTING, lubrication 2 910830 WASHER 1 900810 PIN, cotter 1 900816 WASHER	
6	507226	1	BEARING, roller	
7	535475	1	CAP, bearing	
8	516090	1	COLLAR, set (Incl. SETSCREW) 1 902872 SETSCREW	
9	523644	1	SPROCKET, conveyor drive 1 910124 NUT 1 904209 LOCKWASHER 1 905123 KEY, woodruff	
10	523661	1	SHEAVE, unloading, driven, rear 6 903626 CAPSCREW 6 910286 LOCKWASHER Continued 57	

BIN CONVEYOR (Cont'd.) Used on Serial No. B-30601 & up

ITEM	PART NUMBER	QTY.	DESCRIPTION	ASSEMBLY OR PACKAGE NO.
11	523665	3	SPACER, sheave	
12	523660	1	SHEAVE, driven, front 6 915230 BOLT 6 910286 LOCKWASHER	
13	523658	1	SPROCKET, countershaft, driven 1 905126 KEY 2 910830 WASHER 1 900811 PIN, cotter	
14	912493	28	LINK, chain No. 32	
15	504066	1	SLIDE, bin unloading chain 1 913347 BOLT 1 900817 WASHER 1 910287 LOCKWASHER 1 912332 WASHER	
16	500983	1	BUSHING	
17	521601	1	HOUSING ASSY., bearing (Incl. BUSHING) 2 910830 WASHER 1 914465 FITTING, lubrication 1 900816 WASHER	
18	523649	1	COUNTERSHAFT, unloading conveyor, front 1 915523 PIN 1 900811 PIN, cotter	

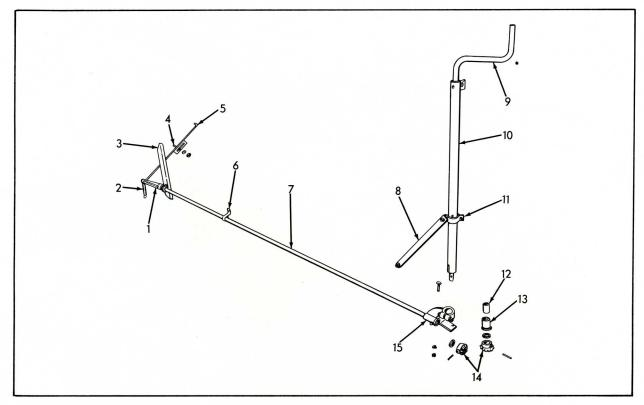


BIN HOPPER CONVEYOR

			Used on Serial No. B-30601 & up	
ITEM	PART NUMBER	QTY.	DESCRIPTION	ASSEMBLY OR PACKAGE NO.
1,	523656	1	BALL, bin hopper conveyor bearing 1 915273 FITTING, lubrication	
2	523657	2	SUPPORT, hopper conveyor bearing ball 1 903626 CAPSCREW 1 913478 BOLT 1 910285 LOCKWASHER 1 910286 LOCKWASHER	
3	523625	1	SHAFT, conveyor stub, upper	
4	521400	2	PIN, stub shaft Continued 58	

BIN HOPPER CONVEYOR (Cont'd.) Used on Serial No. B-30601 & up

ITEM	PART NUMBER	QTY.	DESCRIPTION	ASSEMBLY OR PACKAGE NO.
5	523621	1	CONVEYOR ASSY., hopper (Incl. STUB SHAFTS) 1 912037 WASHER	
6	523651	1	COUNTERSHAFT, conveyor, rear 1 900811 PIN, cotter 1 912037 WASHER	
7	523643	1	BRACKET, unloading conveyor bevel gear 2 905661 CAPSCREW 3 915230 BOLT 2 913519 BOLT 5 910286 LOCKWASHER 2 910287 LOCKWASHER 2 915276 FITTING, lubrication 1 915275 FITTING, lubrication	
8	523813	2	GEAR, unloading auger, bevel 1 913093 WASHER 1 905126 KEY 1 900811 PIN, cotter	
9	523650	1	COUPLING, unloading conveyor countershaft 1 915523 PIN, roll	
10	523626	1	SHAFT, conveyor stub, lower	



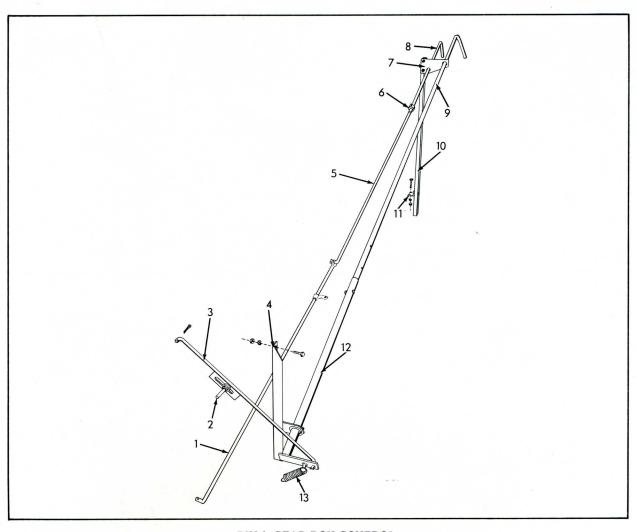
BIN CLUTCH CONTROL Used on Serial No. B-30601 thru B-69100

			Used on Serial No. B-30601 thru B-69100
	PART		ASSEMBLY OR
ITEM	NUMBER	QTY.	DESCRIPTION PACKAGE NO.
1	523727	1	LEVER, clutch 1 901270 SETSCREW 1 910510 NUT
2	523728	1	SPRING, clutch lever
3	523711	1	SUPPORT ASSY., clutch shaft, rear (Welded) 1 914168 BOLT 1 912371 BOLT 1 910286 LOCKWASHER 1 910287 LOCKWASHER

Continued

BIN CLUTCH CONTROL (Cont'd.) Used on Serial No. B-30601 thru B-69100

	DADE		Osed on Serial No. B-30001 thru B-07100	ACCEMBINOD
ITEM	PART NUMBER	QTY.	DESCRIPTION	ASSEMBLY OR PACKAGE NO.
4	523717	1	ROD, belt release 1 913544 WASHER 1 910287 LOCKWASHER 2 910324 NUT	
5	523714	1	LINK ASSY., clutch engaging (Welded) 1 900817 WASHER 2 900806 PIN, cotter	
6	523726	1	BEARING, clutch shaft, front 1 914168 BOLT 1 910287 LOCKWASHER	
7	523725	1	SHAFT, clutch control (3/4" x 89-3/4")	
8	523723	1	BRACE, control column 1 913438 BOLT 1 914167 BOLT 2 910287 LOCKWASHER	
9	523718	1	LEVER, clutch control	
10	523707	1	COLUMN ASSY., control lever (Welded)	
11	523724	2	CLAMP, control column 1 911621 BOLT 1 910287 LOCKWASHER	
12	523720	1	BUSHING, control lever, lower	
13	523734	1	BEARING ASSY., control lever, lower (Incl. BUSHING)	
14	523721	2	GEAR, bevel 1 916171 PIN, roll	
15	523722	1	BEARING, clutch support 2 910318 BOLT 1 913437 BOLT 3 910287 LOCKWASHER 1 914465 FITTING, lubrication	

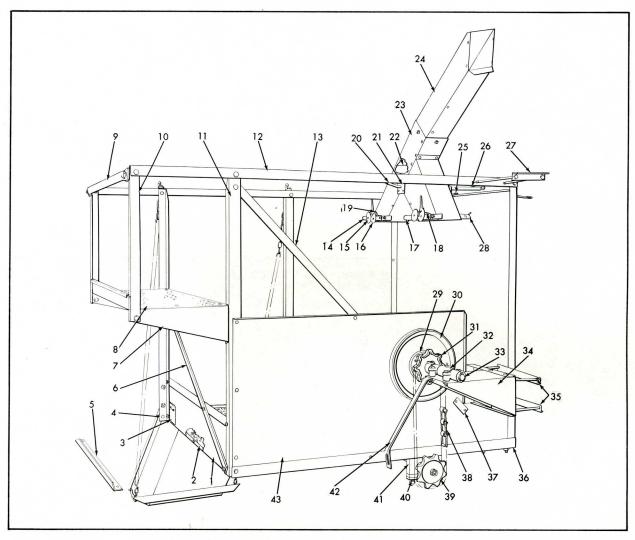


BIN & GEAR BOX CONTROL Serial No. B-69101 & up

ITEM	PART NUMBER	QTY.	DESCRIPTION	ASSEMBLY OR PACKAGE NO.
1	523729	1	ROD ASSY., gear shift, short (Incl. CLIP) 1 918430 WASHER 1 918451 PIN, cotter 1 917397 CAPSCREW 1 917372 NUT 1 919311 LOCKWASHER	
2	523717	1	ROD, drive belt release 2 910324 NUT 1 910287 LOCKWASHER 1 913544 WASHER	
3	528757	1	LINK ASSY., clutch engaging 2 900805 PIN, cotter	
4	528759	1	SUPPORT ASSY., clutch shaft bearing 1 908127 CAPSCREW 1 917397 CAPSCREW 1 919311 LOCKWASHER 1 919312 LOCKWASHER 1 917372 NUT 1 916950 NUT	
5	528784	1	ROD, gear shift long 1 918451 PIN, cotter	
6	528766	1	COLLAR, set (11/16" I.D.) 1 906835 SETSCREW	
7	528767	1	BEARING, control handle 2 919933 CAPSCREW 2 919311 LOCKWASHER 2 917372 NUT	
8	528768	1	HANDLE, gear box control rod Continued 61	

BIN & GEAR BOX CONTROL (Cont'd.) Serial No. B-69101 & up

			2011a1 1101 2 0/101 a ap	
ITEM	PART NUMBER	QTY.	DESCRIPTION	ASSEMBLY OR PACKAGE NO.
9	528765	1	HANDLE, bin clutch control 1 915857 CAPSCREW 1 910286 LOCKWASHER 1 910323 NUT	
10	528769	1	SUPPORT, control handle	
11	505819	1	BRACKET, control handle support	
12	528762	1	SHAFT ASSY., clutch control 2 918459 PIN, cotter	
13	535592	1	SPRING	



BAGGING ATTACHMENT L.H. Front View Used prior to Serial No. B-30601

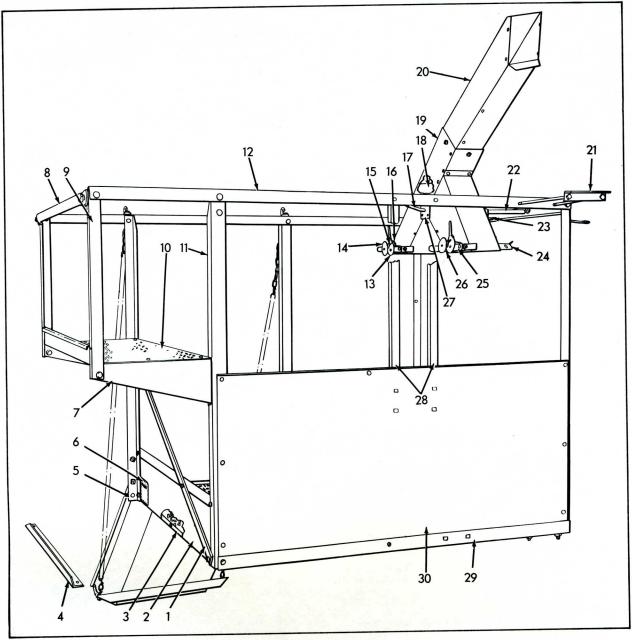
			Used prior to Serial No. B-30601	
ITEM	PART NUMBER	QTY.	DESCRIPTION	ASSEMBLY OR PACKAGE NO.
1	502257	1	SHEET, platform, front 5 900863 BOLT 5 910285 LOCKWASHER	
2	502256	1	ANGLE, platform, front 1 910303 BOLT 1 910553 BOLT 1 910286 LOCKWASHER 1 910287 LOCKWASHER Continued	

BAGGING ATTACHMENT (Cont¹d.) L.H. Front View Used prior to Serial No. B-30601

			Used prior to Serial No. B-30001	
ITEM	PART NUMBER	QTY.	DESCRIPTION	ASSEMBLY OR PACKAGE NO.
3	525103	1	SIGN, safety (Supersedes 512331) 2 912733 BOLT 2 919310 LOCKWASHER	
4	502246	1	STRAP, post, front 2 910994 RIVET	
5	502269	1	ANGLE, cross, tongue 2 910303 BOLT 2 910286 LOCKWASHER	
6	502258	1	BRACE, diagonal, front 2 910303 BOLT 1 910553 BOLT 3 910286 LOCKWASHER	
7	502253	1	BRACKET, seat, L.H. 3 910994 RIVET	
8	515596	1	SEAT 4 910303 BOLT 2 900863 BOLT 4 910286 LOCKWASHER 2 910285 LOCKWASHER	
9	502259	1	RAIL, back, seat 2 910303 BOLT 2 910287 LOCKWASHER	
10	515595	1	POST, seat, L.H. 2 910994 RIVET	
11	502250	1	POST, front, L.H. 2 910994 RIVET	
	502247	1	FRAME ASSY., L.H. (Incl. top RAIL & Items 7, 10, 11, 13, 36, 37 & 43) 4 910309 BOLT 4 910287 LOCKWASHER	
12	502249	1	RAIL, top, inner 2 910994 RIVET 1 910309 BOLT 1 910287 LOCKWASHER	
13	502252	1	BRACE, diagonal, L.H. 3 910516 RIVET 2 910904 RIVET	
	505859	1	HOLDER ASSY., bag, front R.H. (Incl. Items 15, 16, 18 & 19)	
14	504292	2	HOLDER, bag, front 2 904478 BOLT 2 910285 LOCKWASHER	
15	504289	2	DISC, bag holder l 910282 RIVET	
16	505820	2	HOLDER, bag, trigger 1 910282 RIVET 1 910531 WASHER, riveting	
17	505860	1	HOLDER ASSY., bag, front L.H. (Incl. Items 15, 16, 18 & 19) 2 904478 BOLT 2 910285 LOCKWASHER	
18	505821	2	BRACKET, holder 2 904478 BOLT 2 910285 LOCKWASHER	
19	504302	2	SPRING, holder, bag 1 900552 SCREW 1 910283 LOCKWASHER 1 907154 NUT	
20	503783	1	PIVOT, valve	
21	502218	1	PLATE, bearing, valve, front 2 910516 RIVET	
22	503781	1	VALVE ASSY., spout 2 900852 BOLT 2 910284 LOCKWASHER Continued 63	

BAGGING ATTACHMENT (Cont'd.) L.H. Front View Used prior to Serial No. B-30601

			Used prior to Serial No. B-30601
ITEM	PART NUMBER	QTY.	DESCRIPTION
	505861	1	HEAD ASSY., bagger (Incl. SPOUT ASSY. & Items 14, 17, 20, 21, 22, 24, 25 & 28)
23	503777	1	SPOUT ASSY., bagger (Incl. SPOUT & SPOUT BOTTOM) 2 906573 BOLT 2 910285 LOCKWASHER 2 910991 BOLT 2 910286 LOCKWASHER
24	502210	1	SPOUT ASSY., elevator 4 900863 BOLT 4 910285 LOCKWASHER
25	502219	1	PLATE, spout, rear 4 910516 RIVET 2 910991 BOLT 2 910286 LOCKWASHER
26	502232	2	SPACER, spout, bagger
27	501857	1	ANGLE, clamp, elevator 2 910570 BOLT 2 910286 LOCKWASHER
28	504303	2	HOLDER ASSY., bag, rear 4 904478 BOLT 4 910285 LOCKWASHER
29	535513	1	HUB, sheave 1 910195 NUT 1 904208 LOCKWASHER
30	535502	1	SHEAVE (9-5/8" diam.) 6 900851 BOLT 6 910284 LOCKWASHER
31	517934	1	SPROCKET, driven (Incl. SETSCREW) 1 905123 KEY, woodruff
32	502236	1	BEARING, countershaft 4 910556 BOLT 4 910286 LOCKWASHER 1 914465 FITTING, lubrication
33	502237	1	COUNTERSHAFT (3/4" x 10-1/16") 1 910819 WASHER, plain 1 900810 PIN, cotter
34	518611	1	BRACKET ASSY., countershaft, reel 4 910436 BOLT 4 910286 LOCKWASHER
35	502238	2	ANGLE, clamp, bracket
36	502248	1	RAIL, lower, inner 3 910309 BOLT 3 910287 LOCKWASHER
37	502255	1	STRAP, corner, sheet, side 2 901149 RIVET
38	535588	26	LINK, chain
39	535488	. 1	SPROCKET, drive, countershaft 1 910195 NUT 1 904208 LOCKWASHER
40	500417	4	SHIM, bearing
41	500416	2	BEARING, shaft, drive 2 910459 BOLT 2 900817 WASHER, plain 2 910287 LOCKWASHER
42	502555	1	BRACE, bracket, countershaft, reel 1 910309 BOLT 1 900817 WASHER, plain 1 910287 LOCKWASHER
43	502254	1	SHEET, side, L.H. 7 910516 RIVET 64



BAGGING ATTACHMENT L.H. Front View

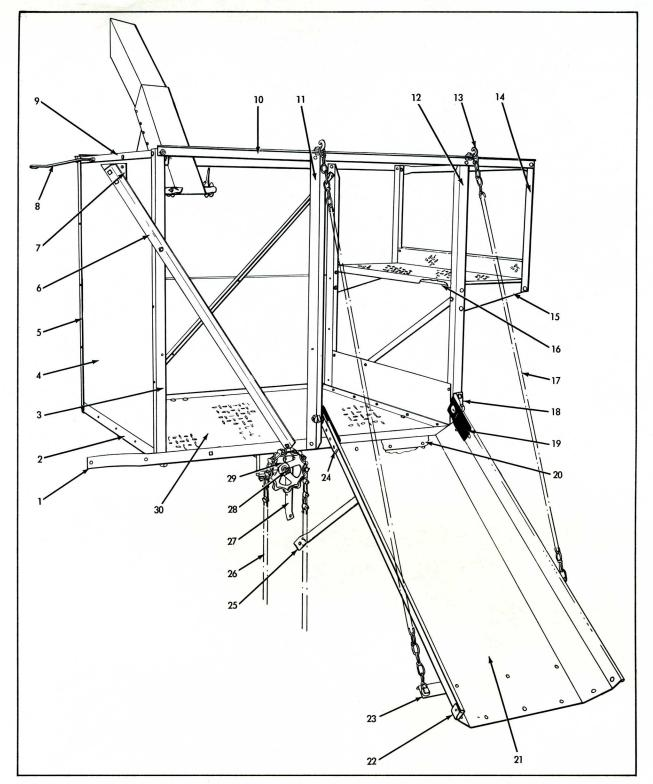
			Used on Serial No. B-30601 & up	A GGENTAL M. O.D.
ITEM	PART NUMBER	QTY.	DESCRIPTION	ASSEMBLY OR PACKAGE NO.
1	502258	1	BRACE, diagonal, front 2 910303 BOLT 1 910553 BOLT 3 910286 LOCKWASHER	
2	502257	1 ,	SHEET, platform, front 5 900863 BOLT 5 910285 LOCKWASHER	
3	502256	1	ANGLE, platform, front 1 910303 BOLT 1 910553 BOLT 1 910286 LOCKWASHER 1 910287 LOCKWASHER	
4	502269	1	ANGLE, cross, tongue 2 910303 BOLT 2 910286 LOCKWASHER	
5	502246	1	STRAP, post, front 2 910994 RIVET	
			Continued 65	

BAGGING ATTACHMENT (Cont'd.) L.H. Front View Used on Serial No. B-30601 & up

			Used on Serial No. B-30601 & up
ITEM	PART NUMBER	QTY.	DESCRIPTION ASSEMBLY OR PACKAGE NO.
6	525103	1	SIGN, safety (Supersedes 512331) 2 912733 BOLT 2 919310 LOCKWASHER
7	502253	1	BRACKET, seat, L.H. 3 910994 RIVET
8	502259	1	RAIL, back, seat 2 910303 BOLT 2 910287 LOCKWASHER
9	515595	1	POST, seat, L.H. 2 910994 RIVET
10	515596	1	SEAT 4 910303 BOLT 2 900863 BOLT 4 910286 LOCKWASHER 2 910285 LOCKWASHER
11	502250	1	POST, front, L.H. 2 910994 RIVET
	523761	1	FRAME ASSY., L.H. (Incl. top RAIL & Items 7, 9, 11, 29 & 40) 4 910309 BOLT 4 910287 LOCKWASHER
12	523762	1	RAIL, top, inner 2 910994 RIVET 1 910309 BOLT 1 910287 LOCKWASHER
13	505820	2	HOLDER, bag trigger 1 910282 RIVET 1 910531 WASHER, riveting
14	504289	2	DISC, bag holder 1 910282 RIVET
	505859	1	HOLDER ASSY., bag, front R.H. (Incl. Items 13, 14, 16 & 25)
15	504292	2	HOLDER, bag, front 2 904478 BOLT 2 910285 LOCKWASHER
16	504302	2	SPRING, holder, bag 1 900552 SCREW 1 910283 LOCKWASHER 1 907154 NUT
17	503783	1	PIVOT, valve
18	503781	1	VALVE ASSY., spout 2 900852 BOLT 2 910284 LOCKWASHER
	505861	1	HEAD ASSY., bagger (Incl. SPOUT ASSY., & Items 15, 17, 18, 20, 23, 24, 26 & 27)
19 🔞	503777	1	SPOUT ASSY., bagger (Incl. SPOUT & SPOUT BOTTOM) 2 906573 BOLT 2 910285 LOCKWASHER 2 910991 BOLT 2 910286 LOCKWASHER
20	502210	1	SPOUT ASSY., elevator 4 900863 BOLT 4 910285 LOCKWASHER
21	501857	1	ANGLE, clamp, elevator 2 910570 BOLT 2 910286 LOCKWASHER
22	502232	2	SPACER, spout, bagger
23	502219	1	PLATE, spout, rear 4 910516 RIVET 2 910991 BOLT 2 910286 LOCKWASHER

BAGGING ATTACHMENT (Cont'd.) L.H. Front View Used on Serial No. B-30601 & up

			Osed on Serial No. B-30001 & up	
ITEM	PART NUMBER	QTY.	DESCRIPTION	ASSEMBLY OR PACKAGE NO.
24	504303	2	HOLDER ASSY., bag rear 4 904478 BOLT 4 910285 LOCKWASHER	
25	505821	2	BRACKET, holder 2 904478 BOLT 2 910285 LOCKWASHER	
26	505860	1	HOLDER ASSY., bag, front L.H. (Incl. Items 13, 14, 16 & 25) 2 904478 BOLT 2 910285 LOCKWASHER	
27	502218	1	PLATE, bearing, valve, front 2 910516 RIVET	
28	523763	2	ANGLE, countershaft support 2 910994 RIVET	
29	523765	1	RAIL, lower, inner 3 910309 BOLT 3 910287 LOCKWASHER	
30	523766	1	SHEET, side, L.H. 7 910516 RIVET	



BAGGING ATTACHMENT R.H. Rear View Used prior to Serial No. B-30601

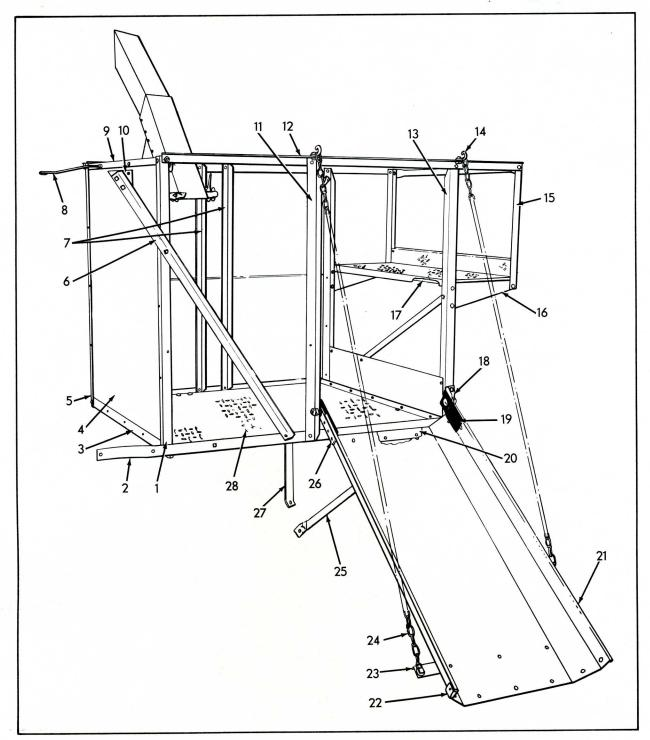
			osed prior to serial No. D-30001	
ITEM	PART NUMBER	QTY.	DESCRIPTION	ASSEMBLY OR PACKAGE NO.
1	502240	1	RAIL, lower, outer 3 910309 BOLT 3 910287 LOCKWASHER	
2	502206	1	RAIL, bottom 2 910994 RIVET 2 910309 BOLT 2 910287 LOCKWASHER	
3	502203	1	POST, rear, R.H. 2 910994 RIVET Continued 68	

BAGGING ATTACHMENT (Cont'd.) R.H. Rear View Used prior to Serial No. B-30601

			Used prior to Serial No. B-30601	
ITEM	PART NUMBER	QTY.	DESCRIPTION	ASSEMBLY OR PACKAGE NO.
4	502201	1	SHIELD ASSY., platform, rear (Incl. Items 2, 3, 5 & 9) 4 910309 BOLT 4 910287 LOCKWASHER 9 910516 RIVET	
5	502204	1	POST, rear, L.H. 2 910994 RIVET	
6	510293	1	BRACE, diagonal 2 910314 BOLT 2 910287 LOCKWASHER	
7	510294	1	GUSSET, brace 1 910314 BOLT	
8	502209	1	EYEBOLT, shield, rear 2 910981 NUT 1 910286 LOCKWASHER	
9	502205	1	RAIL, top 2 910994 RIVET	
	502239	1	FRAME ASSY., R.H. (Incl. top RAIL & Items 1, 11, 12, 14 & 4 910309 BOLT 4 910287 LOCKWASHER	15)
10	502241	1	RAIL, top, outer 3 910994 RIVET 1 910309 BOLT 1 910287 LOCKWASHER	
11	502242	1	POST, chute 2 910994 RIVET	
12	502243	1	POST, front, R.H. 2 910994 RIVET	
13	500404	2	HOOK, chain 1 910309 BOLT 1 910287 LOCKWASHER	
14	515594	1	POST, seat, R.H. 2 910994 RIVET	
15	502245	1	BRACKET, seat, R.H. 3 910994 RIVET	
16	515597	1	SUPPORT, seat 2 910303 BOLT 2 910286 LOCKWASHER	
17	502618	2	CHAIN, chute 1 910309 BOLT 1 900817 WASHER, plain 1 910287 LOCKWASHER	
18	500390	1	ANGLE, hinge 2 910314 BOLT 2 910287 LOCKWASHER	
19	500427	2	GUARD, hinge	
20	500422	1	STIFFENER, end, upper 5 915261 RIVET	
21	502265	1	CHUTE ASSY., sack (Incl. Items 20, 22, 23 & 24) 2 910474 BOLT 2 900818 WASHER, plain 2 904208 LOCKWASHER 2 910882 NUT	
22	500426	1	STIFFENER, end, lower 7 915261 RIVET	
23	500424	1	ANGLE, support, chute 3 910282 RIVET	
24	500423	2	HINGE, chute 3 910297 RIVET	

BAGGING ATTACHMENT (Cont'd.) R.H. Rear View Used prior to Serial No. B-30601

ITEM	PART NUMBER	QTY.	DESCRIPTION	ASSEMBLY OR PACKAGE NO.
25	502261	1	BRACE, frame 1 910309 BOLT 1 910553 BOLT 1 910286 LOCKWASHER 1 910287 LOCKWASHER	
26	535588	35	LINK, chain	
27	511181	1	BRACE, rail 1 910309 BOLT 1 910287 LOCKWASHER	
28	502268	1	SHAFT, drive, reel (3/4" x 33-5/16") 2 910819 WASHER, plain 2 900810 PIN, cotter	
29	510215	1	SPROCKET, driven (10T) 1 910195 NUT 1 904208 LOCKWASHER	
30	516476	1	PLATFORM 5 910303 BOLT 5 910286 LOCKWASHER	



BAGGING ATTACHMENT R.H. Rear View Used on Serial No. B-30601 & up

			Osed on Serial No. B-30001 & up	
ITEM	PART NUMBER	QTY.	DESCRIPTION	ASSEMBLY OR PACKAGE NO.
1	523770	1	POST, rear, R.H. 2 910994 RIVET	
2	523759	1	RAIL, lower, outer 3 910309 BOLT 3 910287 LOCKWASHER	
3	502206	1	RAIL, bottom 2 910994 RIVET 2 910309 BOLT 2 910287 LOCKWASHER	

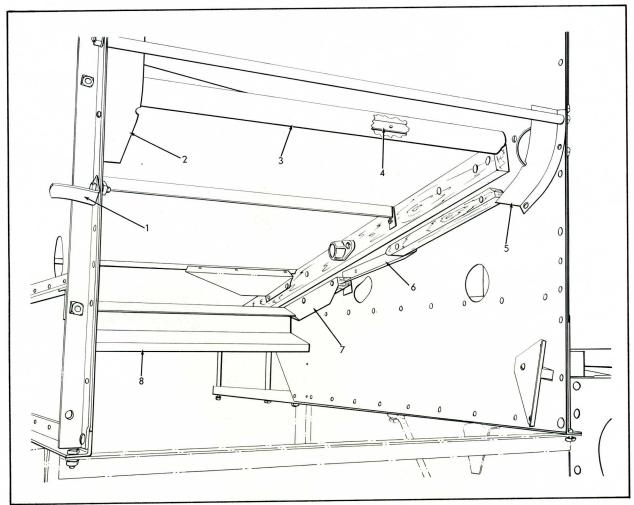
Continued

BAGGING ATTACHMENT (Cont'd.) R.H. Rear View Used on Serial No. B-30601 & up

			Used on Serial No. B-30601 & up
ITEN	PART M NUMBER	QTY.	DESCRIPTION ASSEMBLY OR PACKAGE NO.
4	523769	1	SHIELD ASSY., platform, rear (Incl. Items 1, 3, 5 & 9) 4 910309 BOLT 4 910287 LOCKWASHER 9 910516 RIVET
5	502204	1	POST, rear, L.H. 2 910994 RIVET
6	523731	1	BRACE, diagonal 2 910314 BOLT
			2 910287 LOCKWASHER
7	523763	2	ANGLE, countershaft support 2 910994 RIVET
8	502209	1	EYEBOLT, shield, rear 2 910981 NUT 1 910286 LOCKWASHER
9	502205	1	RAIL, top 2 910994 RIVET
10	510294	1	GUSSET, brace 1 910314 BOLT
11	502242	1	POST, chute 2 910994 RIVET
	523758	1	FRAME ASSY., R.H. (Incl. top RAIL & Items 2, 11, 13, 15 & 16) 4 910309 BOLT 4 910287 LOCKWASHER
12	523760	1	RAIL, top, outer 3 910994 RIVET 1 910309 BOLT 1 910287 LOCKWASHER
13	502243	1	POST, front, R.H. 2 910994 RIVET
14	500404	2	HOOK, chain 1 910309 BOLT 1 910287 LOCKWASHER
15	515594	1	POST, seat, R.H. 2 910994 RIVET
16	502245	1	BRACKET, seat, R.H. 3 910994 RIVET
17	515597	1	SUPPORT, seat 2 910303 BOLT 2 910286 LOCKWASHER
18	500390	1	ANGLE, hinge 2 910314 BOLT 2 910287 LOCKWASHER
19	500427	2	GUARD, hinge
20	500422	1	STIFFENER, end, upper 5 915261 RIVET
21	502265	1	CHUTE ASSY., sack (Incl. Items 20, 22, 23 & 26) 2 910474 BOLT 2 900818 WASHER, plain 2 904208 LOCKWASHER 2 910882 NUT
22	500426	1	STIFFENER, end, lower 7 915261 RIVET
23	500424	1	ANGLE, support, chute 3 910282 RIVET
24	502618	2	CHAIN, chute 1 910309 BOLT 1 900817 WASHER, plain 1 910287 LOCKWASHER

BAGGING ATTACHMENT (Cont'd.) R.H. Rear View Used on Serial No. B-30601 & up

ITEM	PART NUMBER	QTY.	DESCRIPTION		EMBLY OR KAGE NO.
25	502261	1	BRACE, frame 1 910309 1 910553 1 910286 1 910287	BOLT BOLT LOCKWASHER LOCKWASHER	
26	500423	2	HINGE, chute 3 910297	RIVET	
27	511181	1	BRACE, rail 1 910309 1 910287	BOLT LOCKWASHER	
28	516476	1	PLATFORM 5 910303 5 910286	BOLT LOCKWASHER	

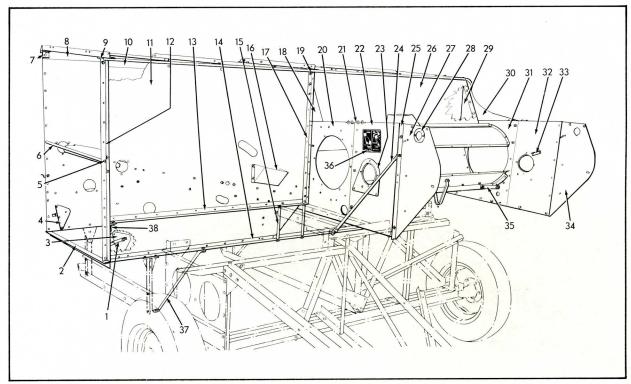


SEPARATOR HOUSING R.H. End View

ITEM	PART NUMBER	QTY.	DESCRIPTION	ASSEMBLY OR PACKAGE NO.
1	510402	1	GUIDE, belt 1 910304 BOLT 1 910286 LOCKWASHER	
2	507334	1	DEFLECTOR, grain drag, rear 1 900863 BOLT 1 910285 LOCKWASHER	
3	517705	1	FLOOR ASSY., grain drag (Incl. Item 4, R.H. FLOOR & tailings distributor TROUGH)	

SEPARATOR HOUSING (Cont'd.) R.H. End View

			R.H. End view	
ITEM	PART NUMBER	QTY.	DESCRIPTION	ASSEMBLY OR PACKAGE NO.
4	517707	1	STIFFENER, floor, R.H. 5 910525 RIVET 4 905655 CAPSCREW 4 910285 LOCKWASHER	
5	507335	1	DEFLECTOR, grain drag, front 1 900863 BOLT 1 910285 LOCKWASHER	
6	<pre>512562 512563</pre>	1	SHIELD, chain, front	
U	512563	1	SHIELD, chain, rear	
7	507327	1	SHIELD, sieve shoe, front	
,	507328	1	SHIELD, sieve shoe, rear	
8	501807	1	SHIELD, dirt, fan drum 6 900863 BOLT 6 910285 LOCKWASHER 5 910282 RIVET	



SEPARATOR HOUSING R.H. Front View

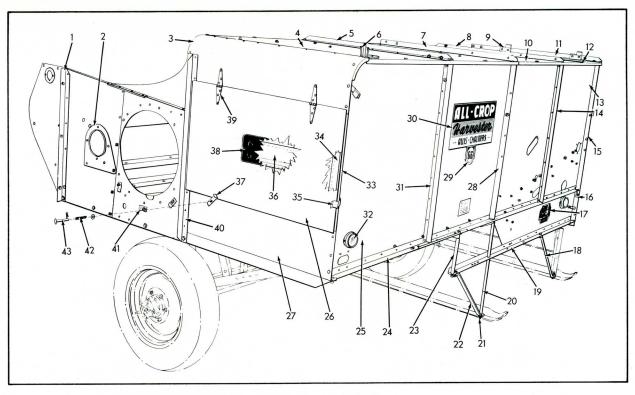
			R.H. Front View
ITEM	PART NUMBER	QTY.	DESCRIPTION ASSEMBLY OR PACKAGE NO.
1	510277	2	LATCH, door 1 900863 BOLT 1 910285 LOCKWASHER 1 900816 WASHER, plain
2	501801	1	ANGLE, tie, lower, R.H. 2 910303 BOLT 2 910286 LOCKWASHER
3	510278	1	STOP, door, front 2 910911 RIVET 1 910516 RIVET
4	510279	1	STOP, door, rear 2 910911 RIVET 1 910516 RIVET
5	501974	1	ROD, tie (3/8" x 33-1/4") 2 910513 HUB 2 910287 LOCKWASHER Continued 74

SEPARATOR HOUSING (Cont'd.) R.H. Front View

ITEM	PART NUMBER	QTY.	DESCRIPTION	ASSEMBLY OR PACKAGE NO.
6	524354	1	SPACER (3/8" x 31-5/8") (Pike) (Also use one 910287	
7	- N		(Serial No. B-30601 & up) (Supersedes 502189)	
7	501645	1	CLIP, end, rear 2 910303 BOLT 2 910286 LOCKWASHER	
8	520061	1	REINFORCEMENT, right deck, rear 1 910280 RIVET	
9	501782	1	CLIP, end, front 2 910303 BOLT 2 910286 LOCKWASHER	
10	520060	1	REINFORCEMENT, right deck, front 2 910280 RIVET	
11	510280	1	SHEET, side, front, R.H. 6 910282 RIVET 26 910516 RIVET 1 910528 RIVET	
12	501784	1	POST, front, R.H. 7 910516 RIVET 2 910528 RIVET 1 910303 BOLT 1 910286 LOCKWASHER 1 910314 BOLT 1 910287 LOCKWASHER	
13	501771	1	ANGLE, sill, front 23 910516 RIVET 2 910925 RIVET	
14	501783	I	SILL, sub, front 1 910528 RIVET 11 910516 RIVET 2 915271 BOLT 1 915272 BOLT 3 910287 LOCKWASHER	
15	501648	2	SPACER (3/8" x 8-3/8")	
16	501595	$\frac{1}{\zeta}$	HOPPER, elevator chute 4 900863 BOLT 4 910285 LOCKWASHER	4-1
17	501765	l	POST, center, front 4 910296 RIVET 9 910282 RIVET 2 910303 BOLT 2 910286 LOCKWASHER 1 904478 BOLT 1 910285 LOCKWASHER	
18	501756	1	END, R.H. 5 901149 RIVET 1 910516 RIVET	
19	501755	1	CLIP, filler 2 901149 RIVET	
	517605	1	PLATE, side, R.H. rear (Prior to Serial No. B-6910	1)
	528826	1	PLATE, side, R.H. rear (Used on Serial No. B-69101	. & up)
20			3 910287 LOCKWASHER 4 910314 BOLT 1 910286 LOCKWASHER 6 910989 RIVET	19 19 14
21	517608	2	STIFFENER, side plate 4 910419 BOLT 4 910286 LOCKWASHER	
22	517989	1	PLATE ASSY., side, R.H. front (Incl. Items 23 & 33) 2 910304 BOLT 1 910553 BOLT 1 910303 BOLT 2 910314 BOLT 4 910286 LOCKWASHER 2 910287 LOCKWASHER 2 910516 RIVET Continued 75	

SEPARATOR HOUSING (Cont'd.) R.H. Front View

ITEM	PART NUMBER	QTY.	DESCRIPTION	ASSEMBLY OR PACKAGE NO.
23	507128	1	BRACKET, header pivot 5 910311 RIVET	
24	507338	1	BRACE, side plate 1 910553 BOLT 1 910286 LOCKWASHER	
25	501760	1	POST, side plate, R.H. 5 910516 RIVET	
26	505865	1	DISCHARGE ASSY., cylinder (Incl. COVER & Items 18, 19, 25 & one 501758 ANGLE) 2 907168 RIVET 6 910516 RIVET 8 910282 RIVET	
70	505804	1	COVER 8 901149 RIVET 5 910516 RIVET	
27	507319	1	EXTENSION ASSY., side plate (Incl. Item 28) 2 910552 BOLT 2 910286 LOCKWASHER	
28	507321	2	WASHER, bearing 2 910282 RIVET	
29	501757	1	END, L.H. 3 901149 RIVET 1 910516 RIVET	
30	517609	, 1 ,	EXTENSION, side, upper, L.H. 1 907168 RIVET	
31	517607	1	PLATE, side, L.H., rear 2 910314 BOLT 2 910303 BOLT 4 910282 RIVET	
32	517990	1	PLATE ASSY., side, front, L.H. (Incl. BRACKET 507129 & Item 33) 2 910304 BOLT 1 910553 BOLT 1 910303 BOLT 3 910314 BOLT 4 910286 LOCKWASHER 3 910287 LOCKWASHER 2 910516 RIVET	
33	535542	2	ANGLE, support, draper 2 910311 RIVET	
34	507320	1	EXTENSION ASSY., side plate, L.H. (Incl. Item 28)	
35	509004	1	BRACE, bracket, adjusting rod 1 910314 BOLT 1 910287 LOCKWASHER	
36	510378	1	TRANSFER, belt diagram	523997
37	529163	1	BRACE, diagonal, lower, R.H. (Supersedes 501803) 2 910309 BOLT 2 910287 LOCKWASHER	
38	501643	2	CLIP, sill angle 2 910134 BOLT 2 910287 LOCKWASHER	



SEPARATOR HOUSING L.H. Rear View

			L.H. Real View
ITEM	PART NUMBER	QTY.	DESCRIPTION ASSEMBLY OR PACKAGE NO.
1	501761	1	POST, side plate, L.H. 6 910516 RIVET
2	507129	1	BRACKET, pivot, header 5 910311 RIVET
3	505801	1	END, upper, L.H. 2 910516 RIVET 2 910282 RIVET
4	505863	1	DECK ASSY., (Incl. Items 5 & 7 thru 13) (Used prior to Serial No. B-30601) (See M.N.I.) 19 910303 BOLT 10 910304 BOLT
	505802	1	SHEET, deck, L.H. 8 910516 RIVET
5	507479	1	ANGLE, reinforcing, deck, L.H. (Used prior to Serial No. B-30601)
	523740	1	ANGLE, reinforcing, deck, L.H. (Used on Serial No. B-30601 & up) 5 910516 RIVET
6	523508	1	BRACKET ASSY., lamp mounting (Used on Serial No. B-30601 & up) 2 915230 BOLT 2 910286 LOCKWASHER
	501664	1	ANGLE, deck, L.H. center (Used prior to Serial No. B-30601)
7	523741	1 ,	ANGLE, deck, L.H. center (Used on Serial No. B-30601 & up)
			3 910516 RIVET 6 910303 BOLT 6 910286 LOCKWASHER
	501665	1	ANGLE, reinforcing, R.H. center (Used prior to Serial No. B-30601)
8	523739	1	ANGLE, reinforcing, R.H. center (Used on Serial No. B-30601 & up) 5 910516 RIVET 2 910303 BOLT
9	520066	2	LEAF, hinge, straw hood 2 910924 RIVET Continued

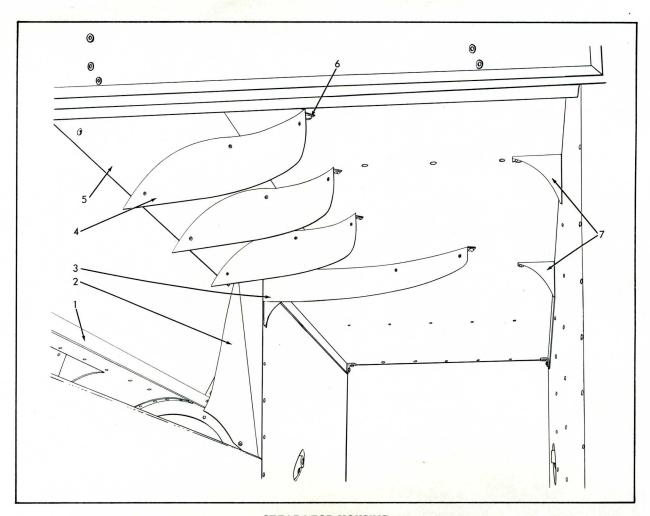
SEPARATOR HOUSING (Cont'd.) L.H. Rear View

			L.H. Rear View	
ITEM	PART NUMBER	QTY.	DESCRIPTION	ASSEMBLY OR PACKAGE NO.
10	501660	1	SHEET, deck, R.H. 13 910516 RIVET	
11	520063	1	ANGLE ASSY., deck, R.H. (Incl. Item 9) 5 910516 RIVET 4 910303 BOLT 4 910286 LOCKWASHER	
12	507251	1	STRIP, bumper, straw hood 1 910389 BOLT 2 910390 BOLT 3 910285 LOCKWASHER	
13	510281	1	SHEET, side, R.H. rear 27 910516 RIVET 1 910925 RIVET 1 910297 RIVET	
14	509014	1	POST, R.H. rear 5 910516 RIVET 1 910297 RIVET	
15	501640	1	POST, R.H. rear 1 910516 RIVET 1 910528 RIVET 1 910314 BOLT 1 910303 BOLT 1 910286 LOCKWASHER 1 910287 LOCKWASHER	
16	501643	2	CLIP, sill angle 2 910134 BOLT 2 910287 LOCKWASHER	
17	502394	1	TRANSFER, separator, belt diagram	523997
18	529163	1	BRACE, diagonal, lower, R.H. (Supersedes 529163) 2 910309 BOLT 2 910287 LOCKWASHER	
19	501644	1	SILL, sub, rear 9 910516 RIVET 1 910528 RIVET 1 915272 BOLT 1 910287 LOCKWASHER	
20	512155	1	SPACER, shield angle (1/2" x 13-3/16")	
21	512156	1	ROD, spacer (3/8" x 23-5/8")	
22	512154	1	BRACE, skid angle 1 910309 BOLT 1 910287 LOCKWASHER	
23	501648	2	SPACER, sill (3/8" x 8-3/8")	
24	501639	1	SILL, rear 3 910925 RIVET 1 910297 RIVET 17 910516 RIVET 1 910314 BOLT 1 910287 LOCKWASHER	
25	517760	1	SIDE ASSY., housing, rear (Incl. R.H. & L.H. SIDE ASSY, CLIP, idler BRACKET, hold-down ANGLE, bearing SLIDE & GUIDE) 2 910314 BOLT 2 910287 LOCKWASHER 2 910911 RIVET	
	507480	1	SHEET, side, L.H. rear 18 910516 RIVET 3 910925 RIVET	
	507330	1	DOOR ASSY. (Incl. Items 3, 34, 35 & 39)	
26	501793	1	DOOR 6 911200 RIVET	

Continued

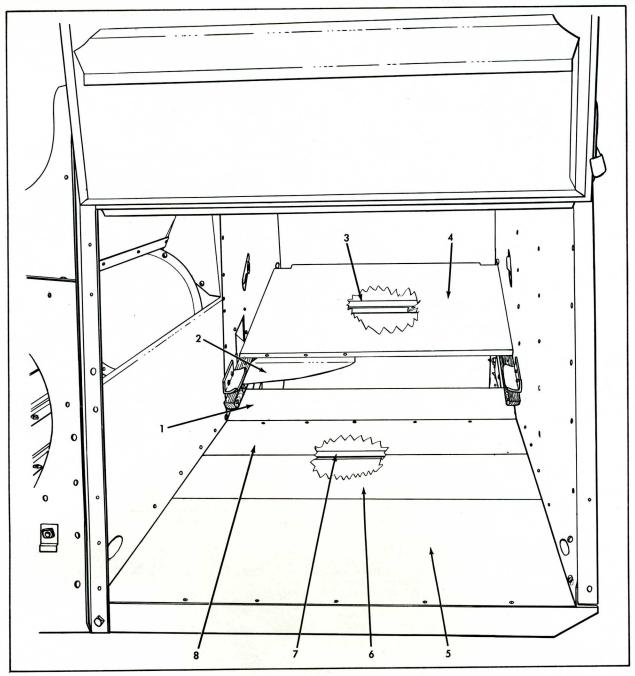
SEPARATOR HOUSING (Cont'd.) L.H. Rear View

			L.H. Rear view	
ITEM	PART NUMBER	QTY.	DESCRIPTION	ASSEMBLY OR PACKAGE NO.
27	501795	1	END, lower L.H. 3 910516 RIVET 3 910282 RIVET 5 904478 BOLT 5 910285 LOCKWASHER	
28	518088	1	POST, rear center 5 910282 RIVET 1 910925 RIVET 2 910303 BOLT 2 910286 LOCKWASHER	
29	513686	1	TRANSFER ("66")	523997
30	517279	1	TRANSFER, (ALL CROP Harvester)	523997
31	507481	1	POST, L.H. rear 7 910516 RIVET 1 910925 RIVET	
32	053830	2	REFLECTOR, warning (Used on Serial No. B-30601 & up) 2 916081 SCREW 2 910285 LOCKWASHER 2 916662 NUT	
33	505807	1	POST, L.H. rear corner 1 910516 RIVET 1 910925 RIVET	
34	502198	1	DEFLECTOR, rear	
	501975	2	LATCH, end door (Used prior to Serial No. B-57619)	
35	525852	2	LATCH, end door (Used on Serial No. B-57619 & up)	
			1 -910516 RIVET 1 910531 WASHER, riveting	
36	507331	1	DEFLECTOR	
37	519401	1	LATCH, door	
38	517860	1	TRANSFER, instruction, cylinder belt tightener	523997
39	535583	2	HINGE, door 6 911200 RIVET	
40	505808	-1	POST, front, L.H. 4 910516 RIVET 5 910282 RIVET	
41	501907	3	CLIP 1 910304 BOLT 1 910286 LOCKWASHER	
42	501107	1	SPRING, door latch	
43	501210	1 =	PIN, door latch 1 900816 WASHER, plain 1 900942 PIN, cotter	

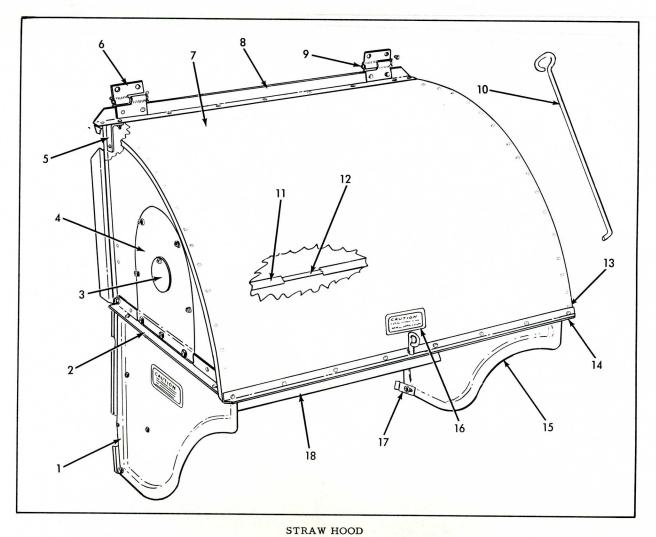


SEPARATOR HOUSING Upper L.H. End View

ITEM	PART NUMBER	QTY.	DESCRIPTION	ASSEMBLY OR PACKAGE NO.
1	501758	1	ANGLE, reinforcing 5 910516 RIVET	
2	501785	1	DEFLECTOR, cylinder 8 910282 RIVET 2 910285 LOCKWASHER 2 900863 BOLT 2 900816 WASHER, plain	
3	521513	1	DEFLECTOR ASSY. (Large) (Incl. two Item 6) (3" wide) 2 900863 BOLT 1 904478 BOLT 3 910285 LOCKWASHER 2 910542 RIVET	
4	507339	3	DEFLECTOR ASSY., small (Incl. three Item 6) 3 900863 BOLT 3 910285 LOCKWASHER	
	507340	3	DEFLECTOR, small 3 910542 RIVET	
5	505806	1	SHEET, corner cylinder 4 900863 BOLT 4 910285 LOCKWASHER	
6	501788	11	CLIP, deflector 1 910542 RIVET	
	501649	3	BRACKET, corner (Used prior to Serial No. B-35301)	
7	523884	3	BRACKET, corner (Used on Serial No. B-35301 & up)	
			4 910303 BOLT 4 910286 LOCKWASHER	



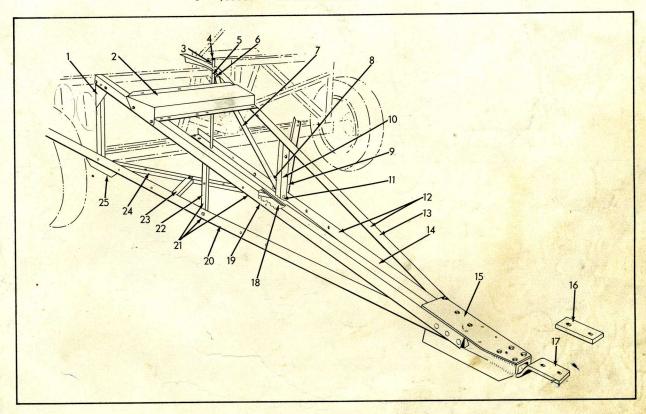
ITEM	PART NUMBER	QTY.	DESCRIPTION SEPARATOR HOUSING Lower L.H. End View	ASSEMBLY OR PACKAGE NO.
1	507329	1	FLOOR, center 6 900863 BOLT 6 910285 LOCKWASHER	
2	501923	1	TROUGH, tailings distributor 3 901149 RIVET	
3	517707	1	STIFFENER, grain drag floor 5 910525 RIVET	
4	517705	1	FLOOR ASSY., R.H. (Incl. Item 2 & 3)	
5	502754	1	FLOOR, outer, L.H. 5 904478 BOLT 5 910285 LOCKWASHER	
6	502753	1	FLOOR, center, L.H. 4 915269 BOLT 4 913519 BOLT 8 910285 LOCKWASHER	
7	502755	1	ANGLE, floor, L.H.	
8	502752	1	FLOOR, inner, L.H. 5 910282 RIVET 81	



			JIKAW HOOD	
ITEM	PART NUMBER	QTY.	DESCRIPTION ASSEMBLY OR PACKAGE NO.	
1	524301	1	SHIELD, rear (Incl. caution TRANSFER) 2 910488 BOLT 2 910285 LOCKWASHER	
2	520112	1	SUPPORT, rear side 2 910516 RIVET	
3	520092	2	COVER, side plate 1 910488 BOLT 1 910285 LOCKWASHER	
4	520110	2	PLATE, side (spreader opening cover) 4 910488 BOLT 3 910489 BOLT 7 910285 LOCKWASHER	
5	520106	2	BRACKET, corner 3 910296 RIVET	
6	520066	4	LEAF, hinge 2 910924 RIVET	
7	524299	1	HOOD ASSY., (Riveted) (Incl. Hinge LEAF & Caution TRANSFER) 2 910304 BOLT 2 910286 LOCKWASHER	
8	520097	1	SUPPORT ASSY., top (Incl. Hinge Leaf) 2 910282 RIVET 5 910516 RIVET	
9	520068	2	PIN, hinge 2 904001 PIN, cotter	
10	520159	1	ROD, hood lift (Used prior to Serial No. B-69101)	
11	524354	1	SPACER, hood (.493" I.D. x 7/8" O.D. x 31-5/8" lg) Continued 82	

STRAW HOOD (Cont'd.)

ITEM	PART NUMBER	QTY.	DESCRIPTION	ASSEMBLY OR PACKAGE NO.
12	501974	1	ROD, spacer (3/8" x 33-1/4") 2 910287 LOCKWASHER 2 910513 NUT	
13	520111	1	SUPPORT, front side 2 910516 RIVET	
	520094	1	SUPPORT, lower (Used prior to Serial No. B-69101)	
14	520095	1 /	SUPPORT, lower (Used on Serial No. B-69101 & up)	
			6 910516 RIVET 2 910282 RIVET	
15	524300	1	SHIELD, front (Incl. caution TRANSFER) 2 910488 BOLT 2 910285 LOCKWASHER	
16	520308	3	TRANSFER, warning	523997
17	511379	2	CLIP, shield 1 910488 BOLT 1 910285 LOCKWASHER	
18	520109	1	DEFLECTOR, lower 4 910488 BOLT 4 910285 LOCKWASHER	



				TONGUE		
ITEM	PART NUMBER	QTY.	DESCRIPTION			ASSEMBLY OR PACKAGE NO.
1	501714	1	GUSSET, R.H. u 2 910304 2 910287	pper BOLT LOCKWASHER		
	517681	1	PLATFORM ASS	Y. (Used prior to Serial No. B-	30601)	
2 .	523697	11	PLATFORM ASS	Y. (Used on Serial No. B-30601	& up)	
	at .		6 910304 6 910286	BOLT LOCKWASHER		the second
3	501710	1	SPACER, frame	(1/2" x 1-7/8")		
				Continued 83	人们。	

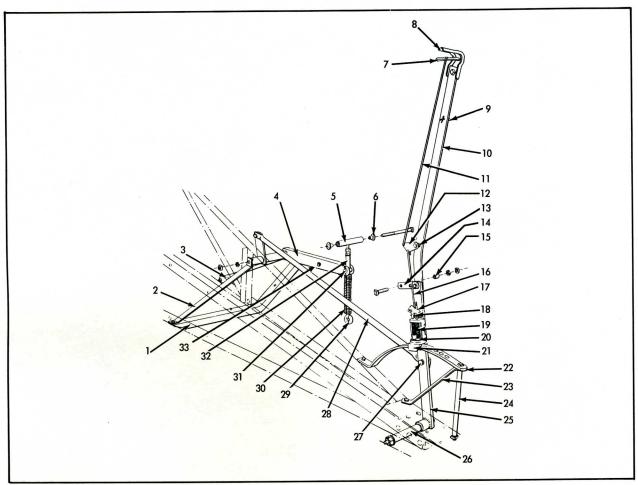
ASSEMBLY OR PACKAGE NO.

				TONGUE (Cont'd.)
1	TEM	PART NUMBER	QTY.	DESCRIPTION
			QII.	DESCRIPTION
	4	501712	-1	ROD (1/2" x 24")
				2 904209 LOCKWASHER 2 910295 NUT
	5	501711	1	CDA CDD 41/20 - 22 1/20
		301711	1	SPACER (1/2" x 20-1/8")
	6	501670	1	GUSSET, angle, upper, L.H.
				3 910310 RIVET
	7	501671	1	BRACE, diagonal
				3 910310 RIVET 1 910522 RIVET
	8	501565	1	CUCCET
				GUSSET, diagonal brace, L.H.
	9	501709	1	BRACE, L.H.
				4 910309 BOLT 4 910287 LOCKWASHER
	10	501669	1	STRUT towns I II
		301007		STRUT, tongue, L.H. 2 910298 RIVET
	11	500720	2	WASHED hours
				WASHER, bevel
	12	507182	1	TONGUE ASSY., L.H. (Incl. Items 3 thru 8, 10, 11, 13 & 14)
				2 910631 BOLT 8 910309 BOLT
				2 904208 LOCKWASHER 8 910287 LOCKWASHER
	13	507183	1	TONGUE, upper, L.H.
				2 910309 BOLT 3 910304 BOLT
				5 910287 LOCKWASHER 3 910522 RIVET
				3 910522 RIVET
	14	507184	* 1	TONGUE, lower, L.H.
				2 910631 BOLT 2 904208 LOCKWASHER
				3 910309 BOLT
		*		3 910287 LOCKWASHER 3 910522 RIVET
	15	517670	1	PLATE ASSY.
				11/ 910309 BOLT
				11 910287 LOCKWASHER
	16	510962	1	EXTENSION, drawbar (For tractors without A.S.A.E. Drawbar
			/	& Special Hitch Assy. Not used on tractor with A.S.A.E. Drawbar)
			/	
	17	517677	1	EXTENSION, tongue 4 911879 BOLT
			-	4 904207 LOCKWASHER
	18	506239	1	GUSSET, brace, L.H.
	19	506234	1	TONGUE, upper, R.H. 3 910304 BOLT
				2 910309 BOLT
				5 910287 LOCKWASHER 3 910522 RIVET
	20	506235	1	TONGUE, lower, R.H. 2 910304 BOLT
				2 910309 BOLT
				4 910287 LOCKWASHER 2 910522 RIVET
		50/225		
	21	506232	1	TONGUE ASSY., R.H. (Incl. Items 19, 20 & 22) 3 910304 BOLT
				4 910309 BOLT
		1		7 910287 LOCKWASHER
	22	506531	1	STRUT, R.H.
				1 910606 BOLT 1 904207 LOCKWASHER
	10.	No.		1 910522 RIVET
		AND THE PERSON NAMED IN	Control of the Contro	

Continued

TONGUE	1Contid

			TONGOE (Cont a.)	
ITEM	PART NUMBER	QTY.	DESCRIPTION	ASSEMBLY OR PACKAGE NO.
23	517679	1	BRACE, P.T.O. shield, rear pivot 1 910303 BOLT 2 910309 BOLT 1 901165 WASHER, plain 1 910286 LOCKWASHER 2 900817 WASHER, plain 2 910287 LOCKWASHER	
24	517676	1	BRACE, tongue, R.H. 2 910309 BOLT 1 910314 BOLT 3 910287 LOCKWASHER	
25	501713	1	ANGLE, splice, R.H. 4 910309 BOLT 4 910287 LOCKWASHER	



LIAND	UE	DEB	IIET

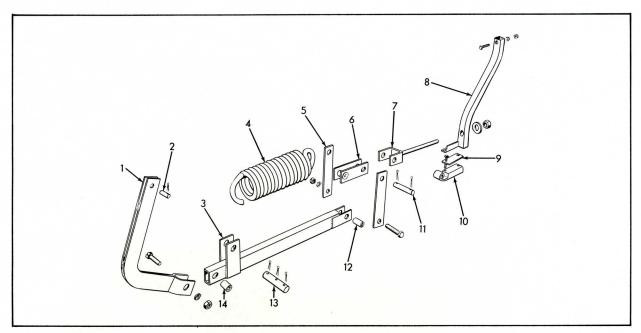
			HAND HEADER LIFT	
ITEM	PART NUMBER	QTY.	DESCRIPTION	ASSEMBLY OR PACKAGE NO.
1	506238	1 1	SUPPORT, bellcrank 1 910309 BOLT 1 910606 BOLT 1 910287 LOCKWASHER 1 904207 LOCKWASHER	
2	501701	1	BRACE, bellcrank, outer	
3	502393	1	BRACE, bellcrank, inner 1 910289 BOLT 1 910287 LOCKWASHER	
4	519982	1	BELLCRANK ASSY., header 1 910917 BOLT 1 904209 LOCKWASHER 2 914465 FITTING, lubrication Continued 85	

HAND HEADER LIFT (Cont'd.)

			HAND HEADER LIFT (Cont'd.)	
ITEM	PART NUMBER	QTY.	DESCRIPTION	ASSEMBLY OR PACKAGE NO.
5	501702	1	BEARING, bellcrank	
6	501703	2	BUSHING, header bearing	
7	519418	1	LATCH 1 900804 PIN, cotter	
8	519417	1	BASE, latch 1 910309 BOLT 1 900817 WASHER 1 910287 LOCKWASHER	
9	503942	1	EYEBOLT, adjusting cord 1 900801 PIN, cotter	
	512333	1	LEVER ASSY. (Incl. Items 7, 8, 9, 11 thru 21 & 25) 2 910819 WASHER, plain	
10	511142	1	LEVER 1 914338 BOLT 2 910287 LOCKWASHER 1 905789 BOLT	
11	519434	1	ROD, upper	
12	511143	1	BELLCRANK, latch rod 1 911869 BOLT 1 910286 LOCKWASHER	
13	535531	1	SPACER, bellcrank, latch rod	
14	520184	1	LINK, adjusting 2 910289 BOLT 2 910287 LOCKWASHER	
15	535534	1	SPACER, link $(3/8" \times 1/2")$	
16	511145	1	ROD, lift, lever	
17	505237	1	CHANNEL, detent	
18	505238	2	PIN, detent channel 1 900970 PIN, cotter 1 910531 WASHER, riveting	
19	511328	2	SPRING, detent	
20	505236	2	PIN, detent 1 900806 PIN, cotter	
21	504633	1	HOUSING, detent 2 903630 CAPSCREW 2 910287 LOCKWASHER	
22	505817	1	QUADRANT 1 910309 BOLT 1 911886 BOLT 1 910287 LOCKWASHER 1 904207 LOCKWASHER	
23	505815	1	BRACE, quadrant 1 910309 BOLT 1 910287 LOCKWASHER	
24	505818	1	SPACER, quadrant	
25	501688	1	EXTENSION ASSY., lever 2 910819 WASHER, plain	
26	517757	1	SHAFT, lever pivot 1 910512 NUT 1 904209 LOCKWASHER 1 910819 WASHER, plain 1 900810 PIN, cotter	
27	535530	2	BOLT, special 2 904208 LOCKWASHER 2 910195 NUT	
28	505809	1	ROD, reach 2 910829 WASHER, plain	

HAND HEADER LIFT (Cont'd.)

			111112 11112 111 1 (0 111 1)	
ITEM	PART NUMBER	QTY.	DESCRIPTION	ASSEMBLY OR PACKAGE NO.
29	535536	1	SCREW, header adjusting 1 910816 WASHER, plain 1 904209 LOCKWASHER 2 910512 NUT	
30	520901	1	SPRING, adjusting screw 2 910816 WASHER	
31	505234	1	PIN, bellcrank 2 900811 PIN, cotter	
32	535535	1	SPACER, screw (1/2" x 2-1/2")	
33	500428	1	SPACER, bellcrank (.493" I.D. x .675" O.D. x 1-1/4") 1 910154 BOLT	

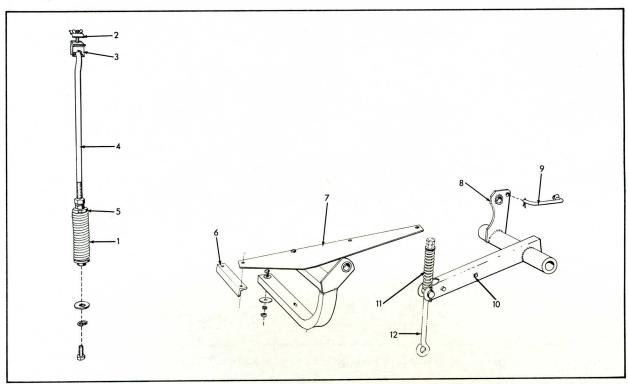


TEADER	DALANCE	3F KING	O.	LIMITAGE	
RIPTION					

			HEADER BALANCE SPRING & EINKAGE	
ITEM	PART NUMBER	QTY.	DESCRIPTION	ASSEMBLY OR PACKAGE NO.
1	514054	1	LINK ASSY., spring beam (Welded) 1 911268 BOLT 1 904209 LOCKWASHER	
2	518956	1	PIN, connecting link (5/8" x 1-5/8") 2 900938 PIN	
3	514048	1	BEAM ASSY., spring 1 911626 BOLT 1 904209 LOCKWASHER	
4	514596	1	SPRING, counter balance	
5	514052	2	ARM, balance spring 1 911626 BOLT 1 904209 LOCKWASHER	
6	515781	2	LINK ASSY., balance spring (Welded)	
7	519958	1	CLEVIS, spring adjusting 1 916170 NUT, lock 1 900820 WASHER	
8	519953	1	ANCHOR ASSY., lift spring 1 910611 BOLT 2 910607 BOLT 3 904207 LOCKWASHER	
9	519960	1	SHIM, spring pivot	
10	519957	1	PIVOT, balance beam 2 910639 BOLT 2 904208 LOCKWASHER Continued 87	

HEADER BALANCE SPRING & LINKAGE (Cont'd.)

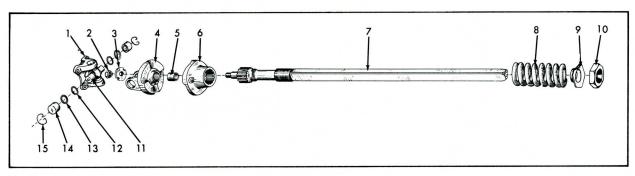
ITEM	PART NUMBER	QTY.	DESCRIPTION	ASSEMBLY OR PACKAGE NO.
11	519962	1	PIN, clevis (7/8" x 3-13/16") 2 900810 PIN, cotter	
12	519959	1	SPACER, balance beam, rear (41/64" I.D. x 7/8" O.D. x 1-13	3/16'')
13	520255	1	PIN, balance spring, front (7/8" x 4-1/2") 2 900810 PIN	
	514061	1	SPACER, connecting link (41/64" I.D. \times 27/32" O.D. \times 1-7/16 (Used prior to Serial No. B-12101)	·'')
14	522899	1	SPACER, connecting link (41/64" I.D. x 7/8"O.D. x 1-7/16") (Used on Serial No. B-12101 & up)	



	PART		HYDRAULIC HEADER LIFT	ASSEMBLY OR
ITEM	NUMBER	QTY.	DESCRIPTION	PACKAGE NO.
1	517633	1	SPRING ASSY. (Incl. Item 5) 1 903644 CAPSCREW 1 900819 WASHER, plain 1 904209 LOCKWASHER	
2	517627	1	CLAMP, hose support 1 915017 NUT, wing	
3	517626	1	CLAMP ASSY. 1 900806 PIN, cotter	
4	517630	1	SUPPORT, hose 1 904209 LOCKWASHER 1 910512 NUT	
5	517635	2	PLUG, spring	
6	517629	1	TIE, tongue frame 2 910606 BOLT 2 904207 LOCKWASHER	
7	517614	1	PIVOT ASSY. 2 910613 BOLT 4 910606 BOLT 6 904207 LOCKWASHER 6 906985 WASHER, plain	
8	520038	1	BELLCRANK ASSY. 2 914465 FITTING, lubrication Continued 88	

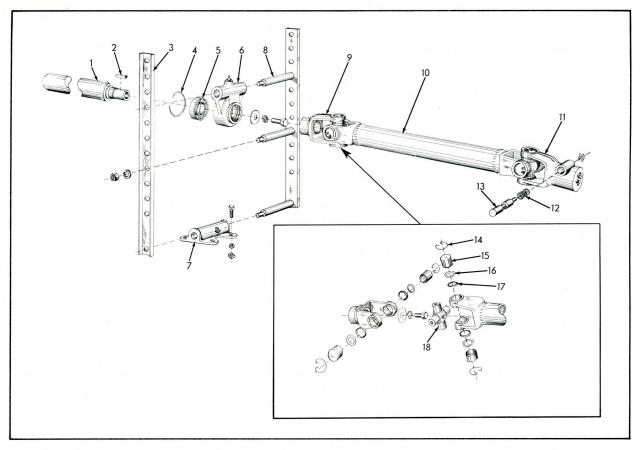
HYDRAULIC HEADER LIFT (Cont'd.)

ITEM	PART NUMBER	QTY.	DESCRIPTION	ASSEMBLY OR PACKAGE NO.
9	517631	1	LINK, transport 2 900938 PIN, cotter	
10	500428	2	SPACER (.493" I.D. x .675" O.D. x 1-1/4") 1 913725 BOLT 1 910287 LOCKWASHER	
11	518550	1	SPRING, bellcrank	
12	535536	1	SCREW, header adjusting 1 910816 WASHER 1 904209 LOCKWASHER 2 910512 NUT	



POWER TAKE-OFF SLIP CLUTCH

ITEM	PART NUMBER	QTY.	DESCRIPTION	ASSEMBLY OR PACKAGE NO.
	513914	1	CLUTCH, slip (Incl. Items l thru 15) 4 914351 CAPSCREW 4 904207 LOCKWASHER 4 910986 NUT	
1	512566	1	YOKE, flanged 4 913487 BOLT 4 904207 LOCKWASHER	
2	509427	1	NUT, lock	
3	509426	1	NUT, clutch	
4	510740	1	YOKE, flanged jaw	
5	511378	1	BUSHING	
6	510741	1	JAW, sliding 1 914465 FITTING, lubrication	
7	510742	1	SHAFT, clutch	
8	533295	1	SPRING, clutch (Supersedes 509429)	
9	512030	1	WASHER ASSY.	
10	509432	1	NUT, spring adjusting	
11	510739	1	CROSS, center	517312
12	510735	4	RETAINER, cork	517312
13	510736	4	WASHER, cork	517312
14	510738	4	BUSHING	517312
15	510737	4	RING, snap	517312

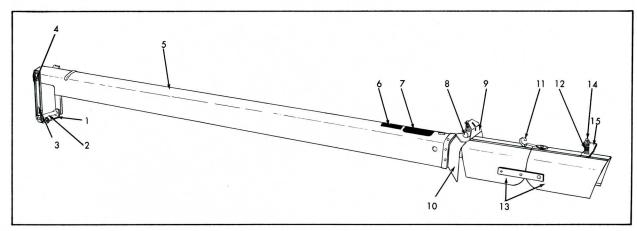


POWER TAKE-OFF SHAFT

ITEM	PART NUMBER	QTY.	DESCRIPTION	ASSEMBLY OR PACKAGE NO.
-	518562	1	SHAFT ASSY. (Incl. Items 1, 2, 4, 5, 6 & 10)	
1	510411	1	SHAFT, propeller 2 914687 FITTING, lubrication	
2	535516	1	KEY $(3/8" \times 5/16" \times 1-1/2")$	
3	509219	2	ARM, support, bearing	
4	535544	1	RING, snap	
5	507223	1	BEARING, ball	
6	508921	1	HOUSING, bearing, support 1 914465 FITTING, lubrication	
7	508920	1	TRUNNION, support 1 915273 FITTING, lubrication 4 910289 BOLT 4 910287 LOCKWASHER	
8	535491	3	PIN, arm, bearing 2 910295 NUT 2 904208 LOCKWASHER	
9	510743	1	YOKE, plain 1 910319 CAPSCREW 1 904208 LOCKWASHER 1 910822 WASHER, plain	
10	512230	1	JOINT ASSY., front (Incl. double CENTER & Item 9, 11 thru 18) 1 910319 CAPSCREW 1 904208 LOCKWASHER 1 910822 WASHER, plain	
	510745	1	CENTER, double	
	512231	1	YOKE, spline (1-3/8" std.)	
11	510960	1	YOKE, spline (1-1/8" special) 1 910560 BOLT 1 910285 LOCKWASHER	
	519069	1	YOKE, spline (1-3/4" special) (Quick release) Continued	

POWER TAKE-OFF SHAFT (Cont'd.)

ITEM	PART NUMBER	QTY.	DESCRIPTION	ASSEMBLY OR PACKAGE NO.
12	512233	1	SPRING, pin, lock	
	519068	1	PIN, lock, yoke (f/519069 Yoke) (Uses 900805 Cotter Pin)	
1.2	526632	1	PIN, lock, yoke (f/519069 Yoke) (Uses 525737 X-Washer)	
13	512232	1	PIN, lock, yoke $(f/512231 \text{ Yoke})$ (Uses 900805 Cotter Pin)	
	525736	1	PIN, lock, yoke $(f/512231 \text{ Yoke})$ (Uses 525737 X-Washer)	
14	510737	8	RING, snap	517312
15	510738	8	BUSHING	517312
16	510736	8	WASHER, cork	517312
17	510735	8	RETAINER, cork	517312
18	510739	2	CROSS, center	517312
19	525737	1	"X" WASHER, yoke lock pin	

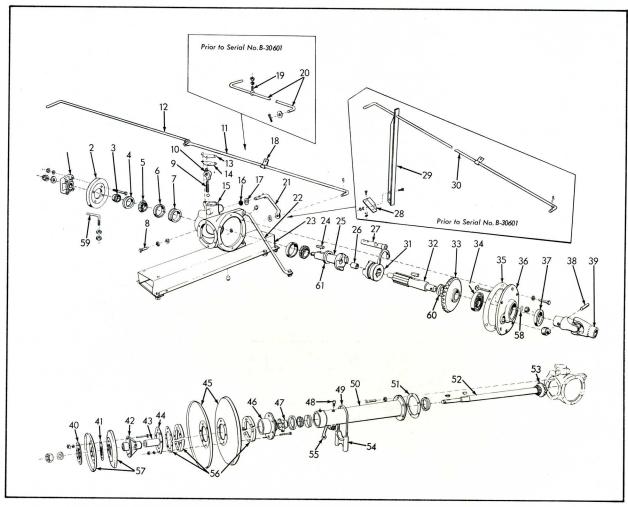


POWER TAKE-OFF SHAFT SHIELD

			POWER TAKE-OFF SHAFT SHIELD	
ITEM	PART NUMBER	QTY.	DESCRIPTION	ASSEMBLY OR PACKAGE NO.
1	517678	1	PIVOT, shield, rear 2 910309 BOLT 2 910287 LOCKWASHER 1 911377 WASHER, plain 1 900817 WASHER, plain	
2	535491	1	PIN, pivot 2 904208 LOCKWASHER 2 910295 NUT	
3	513813	2	HANGER, rear	
4	513814	2	PIN, connection 1 910281 LOCKWASHER 1 910513 NUT	
5	517992	1	SHIELD, rear	
6	511332	1	TRANSFER, hitch	523997
7	531145	1	TRANSFER, shield	523997
8	512204	1	BLOCK, pivot	
9	512203	1	REINFORCEMENT, end 3 910516 RIVET	
10	505880	1	END, shield 6 910280 RIVET	
11	510277	1	LATCH, front shield 1 904478 BOLT 1 911205 WASHER, plain 1 910285 LOCKWASHER Continued 91	

POWER TAKE-OFF SHAFT SHIELD (Cont'd.)

ITEM	PART NUMBER	QTY.	DESCRIPTION	ASSEMBLY OR PACKAGE NO.
12	535598	2	SPRING	
13	523828	1	SHIELD ASSY., front section 1 913214 BOLT 2 900817 WASHER, plain	
14	505893	1	BOLT, special (Dld.) 2 900817 WASHER, plain 1 900805 PIN, cotter	
15	505889	1	CLIP, connection	



			GEAR BOX	
ITEM	PART NUMBER	QTY.	DESCRIPTION	ASSEMBLY OR PACKAGE NO.
1	517097	1	HUB, sheave 1 910921 WASHER, plain 1 904323 NUT 1 900807 PIN, cotter	
2	517655	1	SHEAVE, drive, bin	
3	501885	1	COLLAR, shaft, primary	
4	503549	2	SEAL, oil, primary shaft	
5	209889	4	CONE, bearing	
6	210551	4	CUP, bearing	
7	501884	1	SPACER, bearing	
8	501886	1	SETSCREW, spacer 1 910935 NUT 1 904208 LOCKWASHER Continued 92	

GEAR BOX (Cont'd.)

			GEAR BOX (Cont.d.)	
ITEM	PART NUMBER	QTY.	DESCRIPTION	ASSEMBLY OR PACKAGE NO.
9	U-189	1	SPRING, ball	
10	516602	1	SHIFTER, gear 1 903631 CAPSCREW	
11	523729	1	ROD, gear shift, short (Incl. CLIP) (Used on Serial No. B-3060)1 & up)
12	523730	1	ROD, gear shift, long (Used on Serial No. B-30601 & up) 1 906985 WASHER 1 900806 PIN, cotter	
13	501887	1	PLATE, cover 3 910934 BOLT 3 910285 LOCKWASHER	
14	501888	1	GASKET, cover plate	
15	500661	1	BOX, gear 2 910607 BOLT 2 904207 LOCKWASHER 1 901653 PLUG, pipe 1 910003 PLUG, expansion	
16	U-309	1	SEAL, oil, ring	
17	912021	1	WASHER, ring, seal 1 900807 PIN, cotter	
18	501684	1	CLIP, gear shift rod 1 910303 BOLT 1 910286 LOCKWASHER	
19	518601	1	EYEBOLT, shift rod (f/Bin Machine w/engine - Prior to Serial No. B-30601) 2 910981 NUT 1 910286 LOCKWASHER, plain	
20	518600	1	ROD, gear shift (Short) (f/Grain bin machine with engine) (Used prior to Serial No. B-30601) 1 906985 WASHER, plain 1 900806 PIN, cotter	
21	501889	1	LEVER	
22	501891	1	BRACE, gear box 1 910309 BOLT 1 910287 LOCKWASHER 2 910295 NUT 1 904208 LOCKWASHER	
23	517538	1	REST ASSY., gear box 4 910309 BOLT 4 910287 LOCKWASHER 8 900817 WASHER, plain	
24	535516	1	KEY	
	517539	1	SHAFT ASSY., primary (Incl. Item 26) (Prior to Serial No. B-(See M.N.I.)	60138)
25	525849	1	SHAFT ASSY., primary (Incl. Item 26) (Serial No. B-60138 thru B-72098)	
	532190	1	SHAFT ASSY., primary (Incl. Item 26) (Used on Serial No. B-72099 & up)	
26	501879	1	BUSHING, primary shaft	
27	516561	1	SHAFT ASSY., shifter 1 915668 BALL	
28	505819	1	BRACKET, rod support (Used prior to Serial No. B-30601) 2 910309 BOLT 2 910287 LOCKWASHER	
29	505816	1	SUPPORT, gear shift rod (Used prior to Serial No. B-30601) 2 910553 BOLT 2 910286 LOCKWASHER 1 910309 BOLT 1 910287 LOCKWASHER	
			Continued	

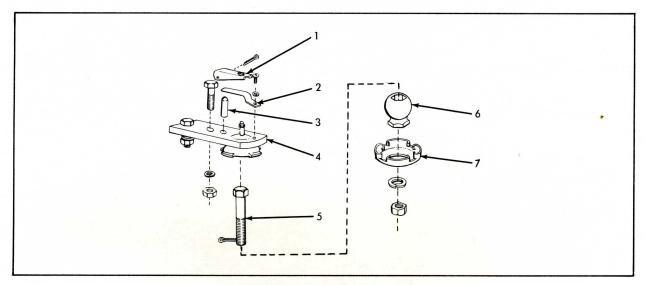
Continued

GEAR BOX (Cont'd.)

ITEM	PART NUMBER	QTY.	DESCRIPTION	ASSEMBLY OR PACKAGE NO.
	502604	1	ROD ASSY., gear shift (Incl. CLIP) (Used prior to Serial No. B-30601)	
30	501683	1	ROD, gear shift (Used prior to Serial No. B-30601)	
			1 900806 PIN, cotter 1 906985 WASHER	
31	§ 518563	1	COUPLING, sliding jaw (3jaw) (Used prior to Serial No. B-6013	8)
31	525851	1	COUPLING, sliding jaw (6jaw) (Used on Serial No. B-60138 & up	o)
32	501880	1	SHAFT, bevel gear	
33	513731	1	GEAR, bevel 1 910315 KEY	
34	507220	1	BEARING, ball 1 912182 CAPSCREW 1 900816 WASHER, plain 1 910285 LOCKWASHER 1 915564 NUT 1 524883 GASKET	
35	535546	14	SHIM, cover	
36	500675	1	COVER 6 903630 CAPSCREW 6 910287 LOCKWASHER 1 912726 PLUG, pipe	
37	501493	1	SEAL, oil, cover	
38	503746	1	PIN, universal joint	
39	503745	1	JOINT, universal 1 905126 KEY, woodruff 1 915275 FITTING, lubrication	
40	535523	1	PLATE, reinforcing	
41	502802	11	SPACER, sheave	
42	513779	1	HUB, sheave 1 905126 KEY, woodruff 1 910365 NUT 1 905347 LOCKWASHER 1 910883 WASHER, plain	
43	513780	1	SPACER, pinion shaft	
44	507267	1	PLATE, reinforcing	
45	524139	2	SHEAVE (Halves) (Supersedes 506931) 6 913599 CAPSCREW 6 910323 NUT 6 910286 LOCKWASHER	
46	508995	1	HUB, sheave 1 910317 KEY	
47	500677	1	COLLAR, pinion shaft 2 910743 BOLT 2 910286 LOCKWASHER	
48	605132	1	VENT, air	
49	501890	1	U-BOLT, tube 2 910881 NUT 2 904207 LOCKWASHER	
50	517232	1	TUBE 6 903630 CAPSCREW 6 910287 LOCKWASHER 1 914465 FITTING, lubrication	
51	535547	16	SHIM, tube	
52	513773	1	SHAFT, pinion	
53	513730	. 1	PINION 1 914598 KEY Continued	

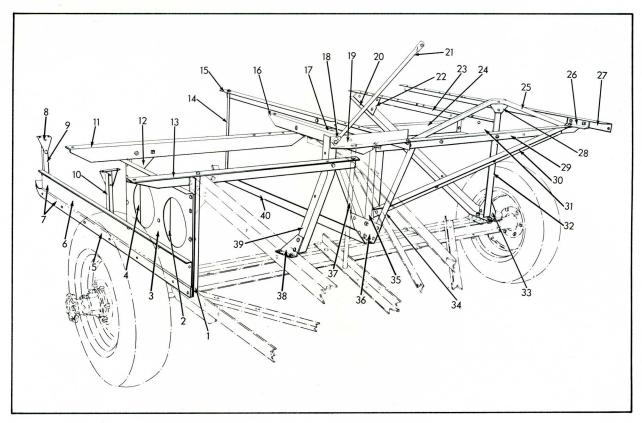
GEAR BOX (Cont'd.)

ITEM	PART NUMBER	QTY.	DESCRIPTION ASSEMBLY OR PACKAGE NO.
54	500678	1	BRACKET, support
55	501989	1	BRACE, tube 1 910309 BOLT 1 910287 LOCKWASHER 2 910295 NUT 1 904208 LOCKWASHER
56	509002	2	SPACER, sheave (Thin)
30	506953	4	SPACER, sheave (Thick)
57	535507	2	SHEAVE, drive, header 6 910178 BOLT
58	524883	1	GASKET, bolt (Used on Serial No. B-45101 & up)
59	524888	1	GUIDE, bin unloading conveyor belt (Used on Serial No. B-42101 & up) 1 910287 LOCKWASHER 2 910324 NUT
60	525622	1	SPACER, sliding jaw coupling (Used w/525849) (Used on Serial No. B-54102 & up)
61	920367	1	WASHER (Used on Serial No. B-69648 & up can be used on Serial No. B-101 & up)



HITCH BALL & SOCKET

ITEM	PART NUMBER	QTY.	DESCRIPTION	ASSEMBLY OR PACKAGE NO.
		~		riioimida iio.
-	519448	1	HITCH ASSY., ball (Incl. Items 1 thru 7)	
1	519446	1	CAM, lock 1 900807 PIN, cotter	
2	519447	1	SPRING, lock 1 900574 SCREW 1 910285 LOCKWASHER	
3	512188	1	PIN, lock	
4	519444	1	PLATE ASSY., socket 2 904541 CAPSCREW 2 910325 NUT 2 904208 LOCKWASHER 1 912499 FITTING, lubrication	
5	512185	1	BOLT, hitch 1 910175 NUT 1 904369 LOCKWASHER 1 900810 PIN, cotter	
6	512010	1	BALL, hitch	
7	515674	1	RING, connecting	
			95	



FRAME

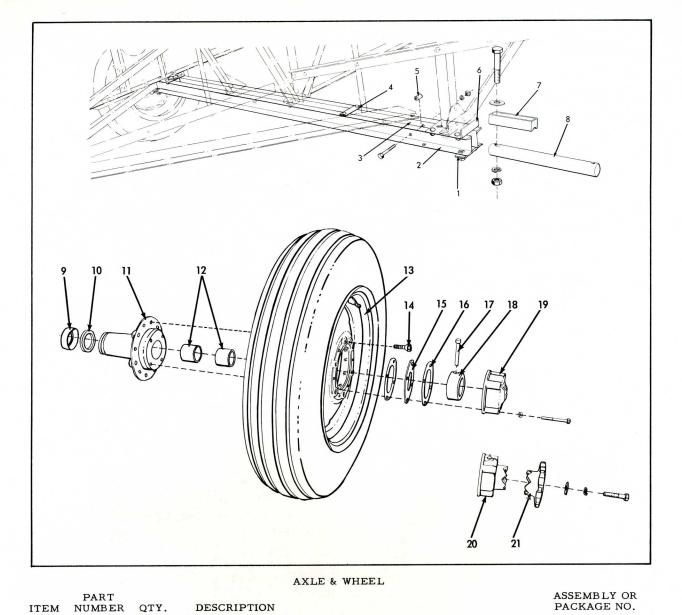
ITEM	PART NUMBER	QTY.	DESCRIPTION ASSEMBLY OR PACKAGE NO.
1	501547	1	POST, bin frame, front 1 910522 RIVET 1 910523 RIVET
2	507133	1	STRUT, sill 2 910310 RIVET 1 910522 RIVET
			1 910523 RIVET
3	501546	1	GUSSET, sill
4	501548	1	POST, bin frame, rear 3 910310 RIVET 1 910522 RIVET 1 910523 RIVET
5	507132	1	SILL, main 2 910631 BOLT 2 904208 LOCKWASHER
6	507134	1	PLATE, sill reinforcing 4 910523 RIVET 2 910522 RIVET
7	507131	1	BRACKET ASSY., R.H. (Incl. Items 1 thru 6 & 9) 2 910631 BOLT 2 904208 LOCKWASHER
8	501552	2	GUSSET, strut 2 910528 RIVET
	501578	1	STRUT ASSY., rear (Incl. Item 8)
9	501551	1	STRUT, rear
			1 910522 RIVET 1 910523 RIVET
	501577	1	STRUT ASSY., front (Incl. Item 8)
10	501550	1	STRUT, front
			1 910314 BOLT 1 910309 BOLT 2 910287 LOCKWASHER Continued

FRAME (Cont'd.)

ASSEMBLY OR PACKAGE NO.

	PART		TAMAL (COM C.)
ITEM	NUMBER	QTY.	DESCRIPTION
11	510266	1	RAIL, main transverse, R.H. 6 910314 BOLT 6 910287 LOCKWASHER
12	535545	2	GUSSET, support angle, R.H. rear
13	501572	1	RAIL, bin transverse, outer 5 910314 BOLT 5 910287 LOCKWASHER
14	512155	1	SPACER, skid angle
15	517596	1	RAIL, cylinder & separator, inside 8 910314 BOLT 8 910287 LOCKWASHER
16	510286	1.	ANGLE ASSY., tie
17	501773	1	GUSSET, brace, separator frame, top 1 910314 BOLT 1 910287 LOCKWASHER
18	510326	1	GUSSET, bracket, cylinder idler 3 910314 BOLT 3 910287 LOCKWASHER
19	511410	1	ANGLE, tie, separator frame 2 910309 BOLT 2 910287 LOCKWASHER
20	517567	1	BRACE, separator frame, outside 3 910310 RIVET 1 910522 RIVET
21	507338	1	BRACE, cylinder side plate 1 910309 BOLT 1 910287 LOCKWASHER 1 910553 BOLT 1 910285 LOCKWASHER
22	501565	1	GUSSET, separator frame brace, outer 2 910310 RIVET 1 910522 RIVET
	517565	1	BRACKET ASSY., L.H. (Incl. RAIL & Items 20, 31 & 33) 2: 910314 BOLT 2 910631 BOLT 2 910287 LOCKWASHER 2 904208 LOCKWASHER
23	517566	1	RAIL, center 3 910310 RIVET 1 910522 RIVET 1 910606 BOLT 1 904207 LOCKWASHER
24	513765	1	RAIL, main transverse, L.H. 7 910310 RIVET 3 910314 BOLT 3 910287 LOCKWASHER
25	513754	1	STIFFENER 6 910310 RIVET 1 910522 RIVET
26	517595	1	CLIP, cylinder transverse rail 2 910314 BOLT 2 910287 LOCKWASHER
27	517597	1	RAIL, cylinder & separator, outside 2 910314 BOLT 2 910287 LOCKWASHER
28	513755	1	GUSSET 1 910310 RIVET

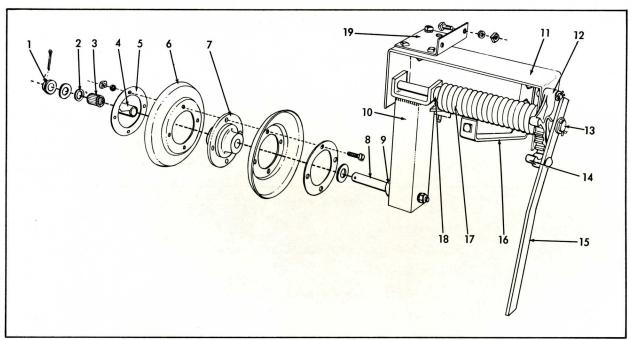
ITEM	PART NUMBER	QTY.		ASSEMBLY OR PACKAGE NO.
29	517593	1	RAIL ASSY. (Cylinder Transverse) (Incl. Items 25, 28, 30, 32 & 2 910309 BOLT 4 910314 BOLT 1 910605 BOLT 1 910606 BOLT	
27	513753	1	RAIL, cylinder transverse 2 910310 RIVET 2 910314 BOLT 2 910287 LOCKWASHER	
30	513758	1	BRACE, diagonal, cross frame 3 910310 RIVET	
31	513763	1	GUSSET, post, outside 2 910310 RIVET	
32	517594	1	POST, main frame, outside 3 910310 RIVET 1 910522 RIVET 2 910309 BOLT 2 910287 LOCKWASHER	
33	517568	1	GUSSET, axle, L.H.	
34	517564	1	BRACE, frame, center front 2 910522 RIVET 1 910314 BOLT 1 910287 LOCKWASHER	
35	513757	1	POST, center 2 910309 BOLT 1 910605 BOLT 2 910287 LOCKWASHER 1 904207 LOCKWASHER	
36	501559	1	GUSSET, center	
37	501558	1	BRACE, center, rear 2 910522 RIVET 1 910314 BOLT 1 910309 BOLT 2 910287 LOCKWASHER	
38	501569	1	GUSSET, post, bin frame	
	501567	1	POST ASSY., bin frame, inside (Incl. Item 38)	
39	501568	1	POST, bin frame 2 910522 RIVET 2 910314 BOLT 2 910287 LOCKWASHER	
40	512153	1	ANGLE, skid 2 910289 BOLT 2 910287 LOCKWASHER	



ITEM	PART NUMBER	QTY.	DESCRIPTION
-	501539	1	AXLE ASSY. (Incl. CHANNEL & Item 1 thru 8)
1	500506	2	PLATE, end spacer 2 910632 BOLT 2 904208 LOCKWASHER
2	501540	1	CHANNEL, front
3	501541	1	CHANNEL, rear
4	535517	3	PLATE, spacer 2 910523 RIVET
5	519952	1	SPACER 1 911878 BOLT 1 904207 LOCKWASHER
6	501542	2	PLATE, end 4 904100 RIVET
7	500317	2	BLOCK, filler
8	535512	2	SHAFT, stub (1-15/16" x 16-1/4") 1 910725 BOLT 1 905347 LOCKWASHER 1 900821 WASHER, plain
9	500501	2	CAP, grease seal
10	500502	2	SEAL, inner
11	513699	2	HUB ASSY. (Incl. Item 12) Continued 99

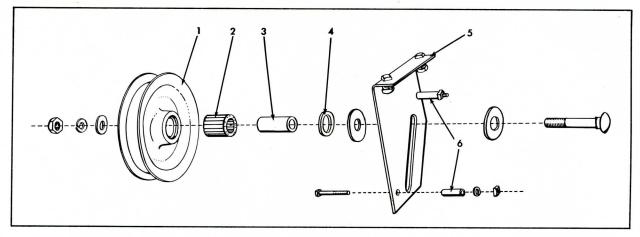
AXLE & WHEEL (Cont'd.)

ITEM	PART NUMBER	QTY.	DESCRIPTION	ASSEMBLY OR PACKAGE NO.
12	507344	4	BUSHING	
13	513698	2	RIM ASSY.	
14	207503	12	BOLT, wheel	
15	513702	2	WASHER, thrust	
16	513703	4	GASKET, hub cap	
17	500497	2	PIN	
18	500495	2	COLLAR	
19	512270	1	CAP, hub, L.H. 4 903635 CAPSCREW 4 910287 LOCKWASHER 1 915275 FITTING, lubrication	
20	512269	1	CAP, hub, R.H. 4 903635 CAPSCREW 4 910287 LOCKWASHER 1 914465 FITTING, lubrication	
21	510230	1	SPROCKET, drive reel 1 903640 CAPSCREW 1 904208 LOCKWASHER 1 900818 WASHER, plain	



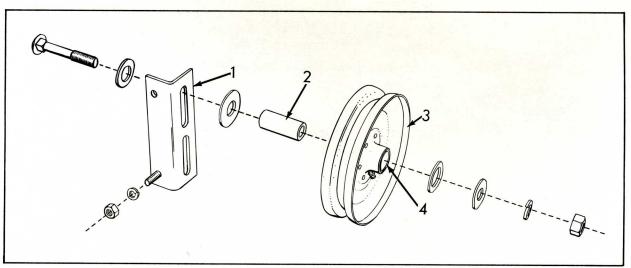
			CYLINDER IDLER	
ITEM	PART NUMBER	QTY.	DESCRIPTION	ASSEMBLY OR PACKAGE NO.
	518518	1	IDLER ASSY. (Incl. Items 1 thru 18) 2 910309 BOLT 1 910630 BOLT 1 910631 BOLT 4 910287 LOCKWASHER 2 904208 LOCKWASHER 2 910314 BOLT	
1	509033	1	COLLAR, idler thrust 1 900812 PIN, cotter	
2	510340	1	CAP, bearing	
3	510526	1	BEARING, roller	
4	510527	1	RACE, bearing	
5	510342	2	PLATE, reinforcement, sheave Continued	

			CI LINDER ID LER (Com al)
ITEM	PART NUMBER	QTY.	DESCRIPTION
	510336	1	SHEAVE ASSY. (Incl. Items 1 thru 5 & 7) 2 910823 WASHER, plain 1 914465 FITTING, lubrication
6	510341	2	SHEAVE 4 910289 BOLT 4 910287 LOCKWASHER
7	510337	1	HUB ASSY. (Incl. Items 2, 3 & 4) 2 910823 WASHER, plain 1 914465 FITTING, lubrication
8	517737	1	PIN, idler 1 910308 NUT 1 904209 LOCKWASHER
9	516090	1	COLLAR (Incl. SETSCREW) 1 902872 SETSCREW
10	517731	1	ARM ASSY.
11	510328	1	BRACKET ASSY. 2 910309 BOLT 2 910287 LOCKWASHER 1 910630 BOLT 1 904208 LOCKWASHER
12	508973	1	PAWL, ratchet 1 912333 WASHER, plain 1 900806 PIN, cotter
13	517736	1	SHAFT, pivot 1 900810 PIN, cotter 1 910883 WASHER, plain
14	508974	1	PAWL, lever 1 912333 WASHER, plain 1 900806 PIN, cotter
15	517729	1	LEVER ASSY., adjusting 1 910883 WASHER, plain 1 900810 PIN, cotter
16	510343	1	BRACE, idler bracket 2 910309 BOLT 2 910287 LOCKWASHER 1 910631 BOLT 1 904208 LOCKWASHER
	500040		1 904208 LOCKWASHER SPRING ASSY. (Welded) (Incl. RATCHET)
17	509040	1	
18	508945	1	SPACER, spring
19	510326	1	GUSSET, bracket 2 910314 BOLT 2 910287 LOCKWASHER



HEADER IDLER

ITEM	PART NUMBER	QTY.	DESCRIPTION	ASSEMBLY OR PACKAGE NO.
-	507213	1	IDLER ASSY. (Incl. Items 1 thru 6)	
1	507214	1	SHEAVE ASSY. (Incl. Items 2, 3 & 4) 1 914465 FITTING, lubrication 2 900819 WASHER, plain 1 913384 BOLT 1 904208 LOCKWASHER 1 900818 WASHER, plain	
2	507226	1	BEARING, roller	
3	507216	1	BUSHING	
4	535475	1	CAP, bearing	
5	507215	1	BRACKET, idler 2 910496 BOLT 2 910285 LOCKWASHER 2 910304 BOLT 2 910286 LOCKWASHER	
6	507217	2	SPACER, bracket	



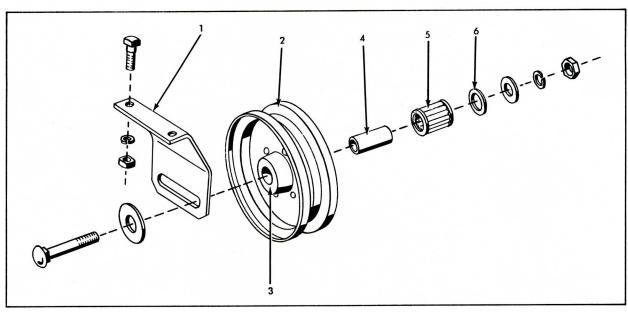
SEPARATOR IDLER

				The state of the s	
ITEM	PART NUMBER	QTY.	DESCRIPTION		ASSEMBLY OR PACKAGE NO.
1	513242	1	BRACKET, idl 2 910303 2 910286	er BOLT LOCKWASHER	
2	507216	1	BUSHING 1 913384 1 904208 1 910819 1 900818	BOLT LOCKWASHER WASHER, plain WASHER, plain	
				Continued 102	

SEPARATOR IDLER (Cont'd.)

ITEM	PART NUMBER	QTY.	DESCRIPTION	ASS PAC
3	517754	1	SHEAVE, idler 1 900819 WASHER, plain 1 910999 WASHER, plain 1 912808 FITTING, lubrication	
4	528504	1	BUSHING, sheave	





BIN CONVEYOR IDLER Used prior to Serial No. B-30601

	PART			ASSEMBLY OR
ITEM	NUMBER	QTY.	DESCRIPTION	PACKAGE NO.
1	517724	1	BRACKET	
			2 910309 BOLT	
			2 910287 LOCKWASHER	
	508623	1	IDLER ASSY. (Incl. SHEAVE & HUB ASSY.)	
			1 914465 FITTING, lubrication	
			2 913545 WASHER, plain	
			1 900818 WASHER, plain	
2	₹		1 904208 LOCKWASHER	
			1 913384 BOLT	
	503080	1	SHEAVE, idler	
	Ĺ		4 913163 RIVET	
	508624	1	HUB ASSY. (Incl. Items 5 & 6)	
			1 914465 FITTING, lubrication	
			2 913545 WASHER, plain	
			1 900818 WASHER, plain	
3	₹ .		1 904208 LOCKWASHER	
			1 913384 BOLT	
	508625	1	HUB, idler sheave	
	l		1 914465 FITTING, lubrication	
4	507216	1	BUSHING	
4	501216	1	DOSIMING	
5	507226	1	BEARING, roller	
6	535475	1	CAP, bearing	

BELTS

ITEM	PART NUMBER	QTY.	DESCRIPTION	ASSEMBLY OR PACKAGE NO.
	508971	1	BELT, cylinder (Standard)	
-	531095	1	BELT, cylinder (Special f/edible beans)	
-	506910	1	BELT, header	
-	502435	1	BELT, separator	
-	502436	1	BELT, reel	
	514112	1	BELT, unloading conveyor (Grain bin machines only) (Prior to Serial No. B-30601)	
	523693	1	BELT, unloading conveyor (Grain bin machines only) (Used on Serial No. B-30601 & up)	
-	520140	1	BELT, straw spreader (First type)	
-	523202	1	BELT, straw spreader (Second type)	
			TRANSFERS	
-	532782	2	TRANSFER, A-C diamond (6")	
-	517279	1	TRANSFER, ALL-CROP Harvester	
-	502394	1	TRANSFER, diagram, separator belt	
-	513686	1	TRANSFER, "66"	
-	531145	1	TRANSFER, shield, power take-off	
-	510378	1	TRANSFER, diagram, cylinder & header belt	
-	517860	1	TRANSFER, cylinder instruction	
-	511332	1	TRANSFER, hitch	
-	520308	3	TRANSFER, straw spreader caution	
-	067937	-	CEMENT (Bal type transfer application)	
			MISCELLANEOUS PARTS	
	512331	1	SIGN, safety (Used prior to Serial No. B-53430)	
-	525103	1	SIGN, safety (Used on Serial No. B-53430 & up)	
			2 912733 BOLT 2 919310 LOCK WAS HER	
-	504008	1	COUNTER, speed	
-	504601	1	TIP, (Rubber) (Speed counter)	
-	902879	1	WRENCH, setscrew	
=	520158	1	WRENCH, cylinder adjusting (3/4" across flats) (Used prior to Serial No. B-28601)	
-	523391	1	WRENCH, cylinder adjusting (11/16" across flats) (Used on Serial No. B-28601 & up)	
-	535540	1	BAR, pinch	
-	520159	1	ROD, hood lift	

ASSEMBLIES & PACKAGED PARTS

ASSEMBLY OR PACKAGE NO.	DESCRIPTION	NO
507628	LAGGING SI	
	29 910541	LAGGING RIVET
515457	CHAIN SET	
	1 501959 1 501958	CHAIN ASSY., L.H. CHAIN ASSY., R.H.
517312	REPAIR KIT	
317312		RETAINER
	4 510736	WASHER, cork
	4 510737	RING, snap
	4 510738	BUSHING
	1 510739	
		FITTING, lubrication
521701	BRACKET I	PACKAGE, sieve
	1 520262	BRACKET
		BRACKET
	6 521667	WASHER
	6 915754	RIVET
521702		PACKAGE, chaffer
	1 520260	BRACKET
	1 520261	BRACKET
	6 521667	WASHER
	6 915754	RIVET
521703		EMENT PACKAGE
	1 521665	REINFORCEMENT
		REINFORCEMENT
		WASHER
	6 915754	RIVET
523997	TRANSFER	SET (
		TRANSFER, A-C diamond (6 ")
	1 502394	TRANSFER, separator belt diagram
	1 517279	TRANSFER, "All-Crop" harvester
	1 513686	TRANSFER, "66"
	1 531145	TRANSFER, power take-off shield
	1 510378	TRANSFER, cylinder & header belt diagram TRANSFER, cylinder diagram
	1 51/860	TRANSFER, cylinder diagram
	1 511332	TRANSFER, hitch TRANSFER, "60"
	1 51/096	TRANSFER "OU"
	3 520308	TRANSFER, "Caution"

	NOWERIO	TE INDEN	
Part No. Page	Part No. Page	Part No. Page	Part No. Page
	501540 00	50175126	50196853
U-18993	50154099		50196953
U-30993	50154199	50175226	
MA-162041	50154299	50175326	50197053
04282913	50154696	50175575	50197154
05383079	50154796	50175675	50197254
067937104	50154896	50175776	50197474,83
	50155096	50175880	50197579
20575631	50155196	50176076	50198995
207503100	50155296	50176177	50219043
20988992	50155898	50176326	50219879
2112279, 31		50176426	50220169
50009015	50155998	50176575	50220368
50017832	50156584,97	50176626	50220469,72
50025031,34	50156798		50220569,72
50031799	50156898	50176725	
50034643	50156998	50176926	50220668,71
50036931	50157297	50177175	50220969,72
50039069,72	50157549	50177397	50221064,66
50040447,69,72	50157796	50177825	50221863,67
50041664	50157896	50177925	50221964,66
50041764	50158240	50178275	50223264,66
	50158340	50178375	50223664
50042269, 72	50158440	50178475	50223764
50042369, 73	50158541	50178580	50223864
50042469, 72		50178880	50223969
50042669, 72	50158641	50179378	50224068
50042769,72	50158741	50179579	50224169
50042887,89	50158841	50179379	50224269,72
50044344	50158941	50179738	50224369,72
50044543	50159041		50224569,72
50044643	50159141	50180174	
50045043	50159241	50180434	50224663,65
500495100	50159340	50180630	50224763
500497100	50159541,75	50180774	50224864
50050199	50159640	50181525	50224963
	50159738	50181642	50225063,66
50050299	50159838	50181743	50225263
50050699	50159938	50181843	50225363,66
50052954	50160038	50181943	50225464
50066193	50160138	50182143	50225564
50067594		50182243	50225662,65
50067794	50160238, 43	50182343	50225762,65
50067895	50160337	50182443	50225863,65
50068539	50160438,41	50182543	50225963,66
50068639	50162327	The state of the s	50226170,73
50069337	50162729	50182644	50226569,72
50069634	50162927	50182743	
50069836	50163127	50182843	50226870
50072084	50163978	50182943	50226963,65
50072346	50164078	50183043	50233710
50073835	50164376,78	50183542,54	50236841
50076011	50164478	50183843	50236941
50098336, 37, 42,	50164575	50185349	50237026
54, 58	50164875,78	50185449	50239011
	50164980	50185546,48,51	50239385
50104730	50165235	50185643	50239478,104
50106028	50165334	50185744,64,66	50239844
50108730	50165434	50186054	50243537,104
50110756,79	50165535	50187993	50243617,104
50114620,22	50165634	50188094	50255564
50115140	50165734	50188492	50260494
50115940		50188592	50261869,72
50116139	50166078	50188692	50262054
50116339	50166477	50188793	5026697
50116439	50166577		5026707
50116541	50166984	50188893	50275281
50116641	50167084	50188993	50275381
50116741	50167184	50189094	
50116840	50168394	50189193	50275481
50116940	50168493	50190023	50275581
50117040	50168886	50190123	50280136
50118614	50170185	50190323	50280294
50118714	50170286	50190425	503080103
50118814	50170386	50190779	50315515
50119334	50170984	50192036,42,54	50316713
50119740	50171083	50192381	50332819,22
50119740	50171184	50192832	50335411
	50171284	50193038	50343045
50121056,79	50171385	50193837	50354992
50121133	50171483	50193937	50374594
50125810		50194037	50374694
50129435	50172145	50194137	50377764,66
50142341	50172233	50194736,37	50378163,66
50147144	50172634		50378363,66
50149394	50173032	50194836,37	50378616
50151734	50173133	50195037	50379116
50151854	50173333	50196454	50381443
5015268	50173434	50196654	50381742
50153999	50175026	50196753	30301112
		106	

Part No.	Page	Part No.	Page	Part No.	Page	Part No.	Page
5038403	6	5070881	3	5089219	0	511332	91,104
5038991		5070987		5089351		511378.,.	
5039351		5070991		5089451	01	511379	
5039371		5071032		5089519	0 24 104	511410 511870	
5039381		5071042 5071052		5089712 5089731		512010	
5039391		5071092		5089741		512030	
5039428 5039521		5071102		5089959		512035	
5039531		5071162		5090029		512036	
5039601		5071192		5090032		512037	
5039621		5071202		5090047		512140 512141	
5039905		5071222 5071287		5090111 5090147		512142	
5040073 5040081		5071297		5090331		512146	
5040665		5071319		5090401		512147	
5041721		5071329		5091173		512148	
5041967		5071339		5092199		512149 512150	
5042896		5071349		5094195 5094268		512151	
5042926 5043026		5071773 5071783		5094278		512153	
5043026		5071793		5094328		512154	78
5046011		5071813	2	5101265		512155	
5046338		5071828		5102154		512156 512164	
5047211		5071838 5071848		5102301 5102332		512185	
5051201 5051786		5071883		5102342		512188	
5052348		5071893		5102352		512203	91
5052368	6	5071903	2	5102362		512204	
5052378		5071913		5102372		512230 512231	
5052388		5071923		5102392 5102669		512232	
5054411		5071933 5071943		5102777		512233	
5056503 5057944		5071971		5102787		512239	
5057954		5071981	6	5102797		512269	
5057974		5072131		5102807		512270	
5057984		5072141		5102817 5102869		512282 512331	
5058004		5072151 5072165		5102934		512333	
5058017 5058027		5072171			6, 47, 69, 72	512562	
5058047		5072209		5102994		512563	
5058068		5072232		5103031	9, 22	512566	
5058077		5072254	5, 33, 37, 57,	5103051 5103061		513242 513485	
5058087 5058098			02,103	5103071		513516	
5058158		5072517		5103082		513658	26
5058169		50726,79		5103102		513686	
5058178		5072721		5103132		513698 513699	
5058188		5072731 5072987		5103142 5103172		513702	
5058196 5058206		5072996		5103212		513703	
5058216		5073181		5103269		513713	
5058493	19	5073197		5103281		513730	
5058596		5073207		5103361 5103371		513731 513748	
5058606 5058616		5073217 5073234		5103401		513753	
5058637		5073244		5103411		513754	
5058657		5073277		5103421		513755	
5058809	91	5073287		5103431		513757	
5058899		5073298		5103787 5104027		513758 513763	
5058939		5073307 5073317		5104119		513765	
5059583 5062328		5073347		5105261		513773	
5062348		5073357		5105271		513779	
5062358		5073361		5105295		513780	
5062388		5073387		5105461		513813 513814	
5062398		5073398		5107358 5107368		513827	
5065318		507344		5107378		513831	
506634		5073893		5107388	39, 91	513832	
5068783		5074297		5107398		513833	
5069109		5074317		5107408		513834 513835	
5069539		5074327 5074347		5107418 5107428		513836	
506968I		5074357		5107439		513837	
5070292		5074367		5107459	90	513838	
5070336		5074723	30	5109233		513840	
507045	5	5074797		5109609		513846 513847	
507046		5074807 5074817		5109628 5111428		513848	
5070474 507048!		5076282		5111438		513849	
507060		508623		5111458		513850	. 5
507077		508624	103	5111817		513851	
507078	9	508625		511238		513852 513853	
507079	9	508920		5113288	,,,	515055	- 5
				107			

Part No.	Page	Part No.	Page	Part No.	Page	Part No.	Page
51385412	2	5176097	'6	5194449	5	520184	86
51385812		5176102	26	5194469	5	5202558	88
51387712		5176148	38	5194479	5	520260	35
5138791	7	5176268		5194489	5	520261	
5138817		5176278		5195135		520262	
5138837		5176298		5195155		520263	
5138845		5176308		5197233		5202644	
5138856		5176318		5198331		5203054	
5138867	_	5176338		5198351		5203088	
5138941		5176358		5199482		5209018	
5139031		5176394 5176404		5199529 5199538		5214005 5214652	
51390718 51391489		5176414		5199578		5215138	
51392654		5176424		5199588		5215415	
5139545		5176434		5199598		5215645	
5140488		5176444		5199608		5216015	
51405287		5176455		5199628		5216653	
51405487		5176465	3	5199661		5216663	
51406188		5176495	54	5199711	7	5216673	35
5140784	5	5176505	54	5199731	7	5217013	35,105
51407946	6	5176515		5199791		5217023	
51408049		5176525		5199801		5217033	
51408653		5176559		5199811		5223156	
51409054		5176592		5199828		5223321	
51409154		5176612		5199872		5226386	
51409854		5176708 5176768		5199892 5199902		5227564	
51409953 51410054		5176778		5199912		5228998 5229841	
51410154		5176789		5199972		5229851	
51410253		5176798		5199982		5229861	
51410553		5176805		5199992		5230795	
51411254		5176815		5200042		5231071	
51459687		5176849		5200052	8	5232021	04
51463415	5	5176881		5200082		5233911	04
51468726	6	5176891		5200162	9	5235087	'7
51512453		5176911		5200192		5235572	
51521711		5176951		5200212		5236175	
51545730		5177057		5200222		5236215	
51545811		5177077 5177205		5200232		5236255	
51559469 51559563		5177225		5200242 5200252		5236265 5236274	
51559663		5177241		5200262		5236295	
51559769		5177291		5200272		5236305	
51565731		5177311		5200282		5236324	
51567495		5177361		5200292		5236335	
51576930)	5177371		5200302		5236345	
51577030		5177481	8	5200312	8	5236354	
51578187		5177541		5200322		5236364	8
51602635		5177578		5200332		5236375	
51605134		5177607		5200342		5236384	
51609013		5178063		5200352		5236395	
51/47/ 7/	7, 53, 57, 101	5178607		5200362		5236405	0
51647670 51655614	J, 73	5179346 5179482		5200388 5200413		5236415 5236424	0
51656193		5179514		5200545	The second	5236435	
51660293		5179611		5200575		5236445	
51661440		5179664		5200585		5236454	
51707615		5179673		5200607	5	5236464	
51709792	2	5179897		5200617		5236475	7
51711225		5179907	6	5200637		5236484	7
51712635		5179929		5200653	1,37	5236495	8
51712735		5180887		5200667		5236505	
51712935		5181833		52006887		5236515	9
51713614		5185181		5200692		5236524	
51723294		5185373		52007247		5236534	
51725937 51727979		5185385 5185508		52008232 5200906	•	5236544 5236555	
51731289		5185534		5200915		5236565	
51753893		5185629		52009282	2.	5236575	
51753993		5185639		5200948		5236585	
51756498		5185781		5200958		5236594	
51756597		5186009		52009782		5236605	
51756697	7	5186019	3	52010682		5236615	
51756797		5186116		5201098		5236625	
51756898		5189568		52011082		5236635	
51758915		5190689		52011183		5236644	
51759398		5190699		52011282		5236655	
51759498		5193208		52011616		5236665	
51759597 51759697		5193215 5193225		52011916 5201236		5236705 5236725	
51759697		5194017		5201236	04	5236745	
51760575		5194178		52014827		5236775	
51760776		5194188		52015810		5236815	
51760875		5194348		52015982		5236855	
			10	8			

Part No.	Page	Part No.	Page	Part No.	Page	Part No.	Page
	E E	525622	95	535501	49		
523686		525736		535502			
523687		525737		535503	18		
523688 523689		525849		535505	14		
523690		525851		535506	15		
523693		525852		535507	95		
523694		525867		535508			
523695		525868	8	535510	14		
523696		525872	8	535511			
523697		525873	8	535512			
523698		526300		535513			
523699	52	526372		535515			
523701	56	526374		535516 535517			
523705		526381		535518			
523706		526382		535519			
523707		526383 526433		535520			
523711		526434		535522			
523714		526613		535523			
523717		526632		535526			
523718		526754		535530			
523720 523721		527478		535531	86		
523722		527623		535532			
523723		528192	20,23	535533			
523724		528485		535534			
523725		528504	103	535535	and the second s		
523726		528518		535536			
523727		528519		535537			
523728		528551		535538			
523729	61,93	528757		535540 535542			
523730	. 93	528759		535544			
523731		528762		535545			
523732		528765 528766		535546			
523733		528767		535547			
523734		528768		535548			
523739		528769		535556			
523740		528784		535559			
523741 523758		528804		5 35562	35		
523759		528805		535563	32		
523760		528806	20	535564			
523761		528807	21	535565			
523762		528 8 08	. 20	535566			
523763		528811		535567			
523765		528812		535582			
523766		528814		535583			
523769	. 72	528815		535584			
523770		528816		333366	37, 41, 44, 46, 56, 57, 64, 70		
523809		528817		535589			
523810		528818	The second secon	535592			
523813		528820 528821		535594			
523828		528822		535598			
523884	. 80 . 45 76 78	528823		535738	31		
543991	.45,76,78, 79,91,105	528824		550244	. 35		
524000		528825	.21	550304			
524001		528826		605132	. 94		
524037		529163			DIMICATO		
524038	.13	529226		LATE AD	SMOLLION2		
524139	. 94	531095		210551	92		
524140		531145		210331	. ,-		
524141		531213 532190					
524142		532343					
524245		532354					
524299		532782					
524300 524301		533224					
524354		533295					
524365			.15,33,37,57,				
524367			102,103				
524370		535483					
524371		535484					
524544		535485					
524545	. 29	535486					
524883		535487					
524888		535488					
525045		535489					
525047.		535491 535493					
525049		535493					
525052.		535495					
525054.	22	535496					
525056. 525098.		535497					
	45,48,63,	535500					
JE 3103.	66, 104			109			